

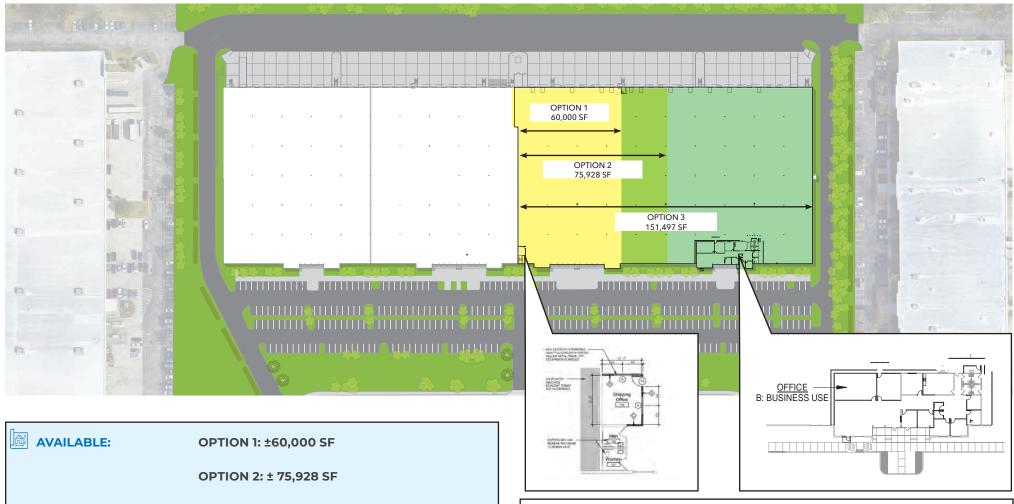
• SIZE: ± 60,000 SF – ± 152,573 SF

• TERM: ± 5 YEARS

ASKING RENT: ONLY \$12.95 PSF / NNN

AVAILABILITY: IMMEDIATELY

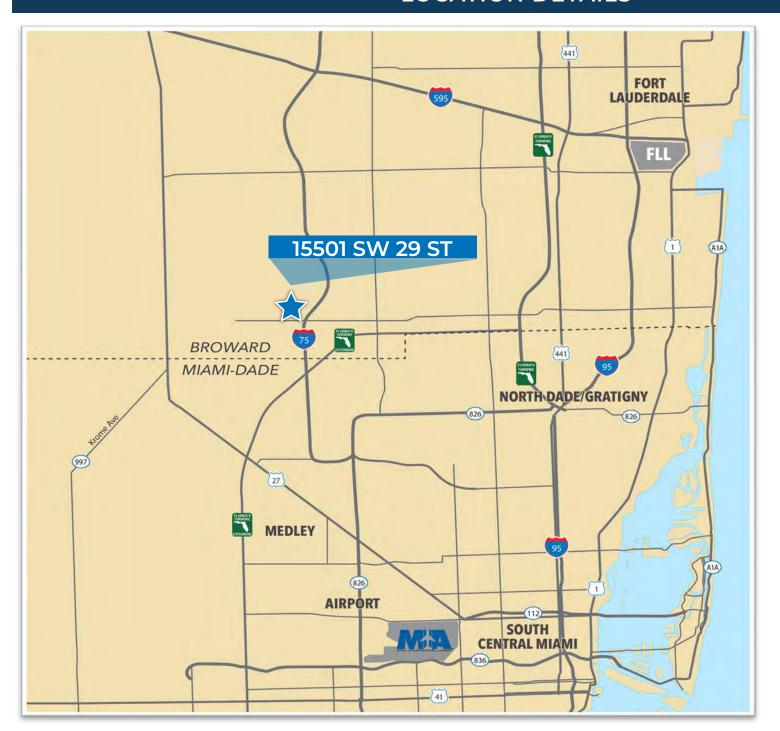
SITE DETAILS



	OPTION 2: ± 75,928 SF
	OPTION 3: ± 152,573 SF
Fig. OFFICE:	MAIN OFFICE: ± 3,912 SF
	SHIPPING OFFICE: ± 180 SF
TH CEILING HEIGHT:	± 32' CLEAR
E LOADING:	UP TO 23 DH DOORS (9' X 10') – 6 (35,000 LB LEVELER), 17 EDGE OF DOCK LEVELER & 1 STREET OVERSIZED RAMP
COLUMN SPACING:	50' D X 50' W

	POWER:	800 A / 480V 3P HEAVY 9 FORKLIFT BATTERY CHARGING STATIONS
	TRUCK COURT:	± 120'
	PARKING:	± 1.20 / 1,000 SF
(\$	SUBLEASE RATE:	\$12.95 SF/NNN
(3)	OPERATING EXPENSES:	\$5.15 PSF
	AVAILABILITY:	IMMEDIATE

LOCATION DETAILS







IMMEDIATE ACCESS TO MIRAMAR PKWY





PORT OF MIAMI ±24.0 MILES 36 MINUTES

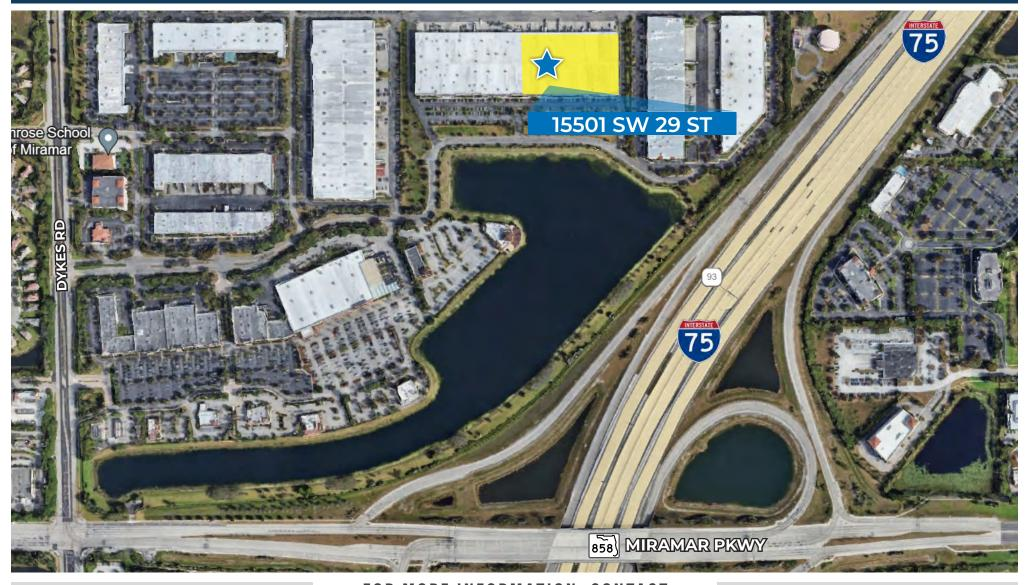


PORT EVERGLADES ±26.0 MILES 29 MINUTES



MIA AIRPORT ±21.0 MILES 25 MINUTES

AERIAL OF PARK





WALTER BYRD

EXECUTIVE MANAGING DIRECTOR

305.808.7825

walter.byrd@transwestern.com

FOR MORE INFORMATION, CONTACT

BEN EISENBERG

EXECUTIVE MANAGING DIRECTOR

305.808.7826

ben.eisenberg@transwestern.com

CARLOS GAVIRIA

SENIOR VICE PRESIDENT

305.808.7313

carlos.gaviria@transwestern.com

THOMAS KRESSE

EXECUTIVE MANAGING DIRECTOR

305.808.7827

thomas.kresse@transwestern.com

The information provided herein was obtained from sources believed reliable; however, Transwestern makes no guarantees, warranties or representations as to the completeness or accuracy thereof. The presentation of this property is submitted subject to errors, omissions, change of price or conditions, prior sale or lease, or withdrawal without notice. Copyright © 2023 Transwestern Licensed Real Estate Broker.