
MASTERFULLY REMODELED - REFRESHING CONTEMPORARY DESIGN

FOR LEASE ±1,057 - ±1,520 RSF

W. COCHRAN STREET | SIMI VALLEY | CALIFORNIA



MICHAEL D. FOXWORTHY | EXECUTIVE VICE PRESIDENT

P: 805.384.8830

E: mike.foxworthy@daumcommercial.com

CA License: #00773787





FOR LEASE ±1,057 - ±1,520 RSF

W. COCHRAN STREET | SIMI VALLEY | CALIFORNIA

PROPERTY HIGHLIGHTS

- Scheu Development Property -Common Areas have been meticulously refreshed with contemporary design - to code
- All new HVAC units and thermostats
- Highly desirable location in Simi Valley
- One of the few Class A corporate office options in the Simi Valley office market
- Close proximity to the Ronald Reagan (118) Freeway
- Shallow bay depths and abundant window line
- Close proximity to numerous upscale amenities including the Simi Valley Town Center
- 4.00/1,000 parking ratio. Well distributed around the property



















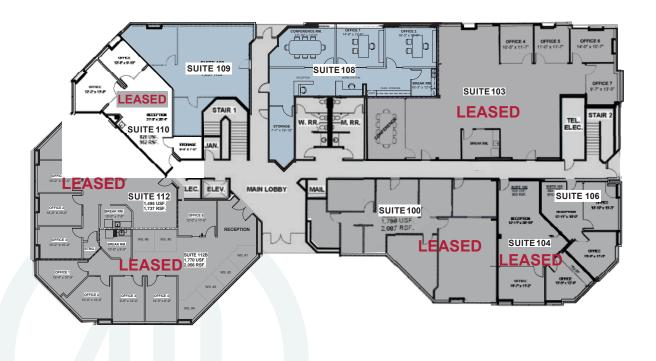
regarding for sale, rental or financing

D/AQ Corp. #01129558. Maps Courtesy ©Google & ©Microsoft. Although all information is furnished regarding for sale, rental or financing is from sources deemed reliable, such information has not been verified and no express representation is made nor is any to be implied as to the accuracy thereof, and it is submitted subject to errors, omissions, changes of price, rental or other conditions, prior sale, lease or financing, or withdrawal without notice.

SCHEU DEVELOPMENT COMPANY

FLOOR PLAN

FIRST FLOOR



AVAILABLE SUITE	RSF	RSF PER MONTH
103	2,959 RSF	LEASED
104	953 RSF	LEASED
106	674 RSF	LEASED
108	1,520 RSF	\$2.35 RSF PER MONTH, FSG
109	1,057 RSF	\$2.35 RSF PER MONTH, FSG
110	962 RSF	LEASED
112	1,737 RSF	LEASED

AVAILABLE

LEASED



FOR MORE INFORMATION, CONTACT:

MICHAEL D. FOXWORTHY | EXECUTIVE VICE PRESIDENT

P: 805.384.8830



SUITE 108

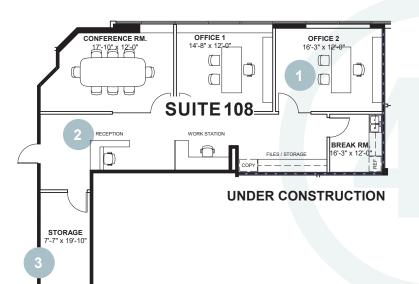






















SIMI VALLEY BUSINESS CENTER

FOR MORE INFORMATION, CONTACT:

MICHAEL D. FOXWORTHY | EXECUTIVE VICE PRESIDENT

P: 805.384.8830



SUITE 109





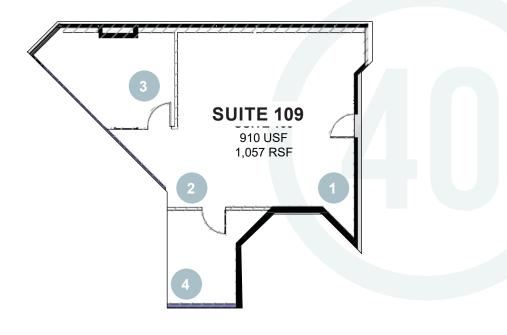
\$2.35 PSF FSG



















FOR MORE INFORMATION, CONTACT:

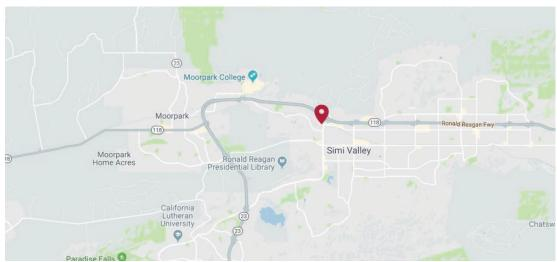
MICHAEL D. FOXWORTHY | EXECUTIVE VICE PRESIDENT

P: 805.384.8830



DEMOGRAPHICS





	(3) Mod	orpark College 💝				
	Moorpark (18)		0	(118)	Ronald Reagan Fwy	
Moorpark Home Acre	es	Ronald Reagan Presidential Library	Simi Va	illey		
	California Lutheran University	3				Chats
Paradise Falls						



Radius	1 Mile	3 Mile	5 Mile
Population:			
2010 Population	5,010	55,752	125,763
2023 Population	5,475	56,359	128,057
2028 Population Projection	5,505	55,868	127,117
Annual Growth 2010-2023	0.7%	0.1%	0.1%
Annual Growth 2023-2028	0.1%	-0.2%	-0.1%
Median Age	40.6	40.2	40.5
Avg Household Income	\$121,072	\$124,993	\$137,046
Median Household Income	\$107,415	\$106,553	\$114,123
Total Specified Consumer Spending (\$)	\$81.4M	\$805.8M	\$1.9B
Employment:			
Total Businesses	800	3,019	5,391
Employees	9,297	24,200	47,011

Traffic Count				
Collection St.	Cross Street	Cross St Dist.	Traffic Vol.	Dist From Subect
Madera Rd	Cochran St NE	34,637	2022	0.10 mi
Cochran St	PkCenter Dr SE	10,125	2022	0.10 mi
W Easy St	Madera Rd E	8,263	2022	0.23 mi
Ronald Reagan Fwy	Madera Rd SE	9,238	2018	0.29 mi
Cochran St	Freedom Way E	14,516	2022	0.30 mi
118	-	94,578	2022	0.30 mi
View Lane Dr	Brea Canyon Rd E	18,192	2018	0.30 mi
Brea Canyon Rd	View LnDr SW	16,073	2022	0.36 mi
View Lane Dr	Madera Rd SE	11,042	2022	0.37 mi
Brea Canyon Rd	View Lane Dr SW	19,870	2018	0.38 mi

SIMI VALLEY BUSINESS CENTER

FOR MORE INFORMATION, CONTACT:

MICHAEL D. FOXWORTHY | EXECUTIVE VICE PRESIDENT

P: 805.384.8830



AMENITIES MAP





SIMI VALLEY BUSINESS CENTER

FOR MORE INFORMATION, CONTACT:

MICHAEL D. FOXWORTHY | EXECUTIVE VICE PRESIDENT

P: 805.384.8830

