
125 N Ash Avenue Inglewood, CA 90301





BUILDING SIZE ± 12,825 SF

LAND SIZE ± 21,780 SF

ZONING INR3*

PARKING 18 On-Site Parking Spaces in Gated Lot

8 Covered

LEASE PRICE \$1.50/SF, Net

FEATURES - 17' Clear

- 3 Drive in Doors

- 1600 AMP Power Supply 3 Phase (Main)

- Fully Air Conditioned Office and Warehouse

- Two 5 Ton HVAC Warehouse

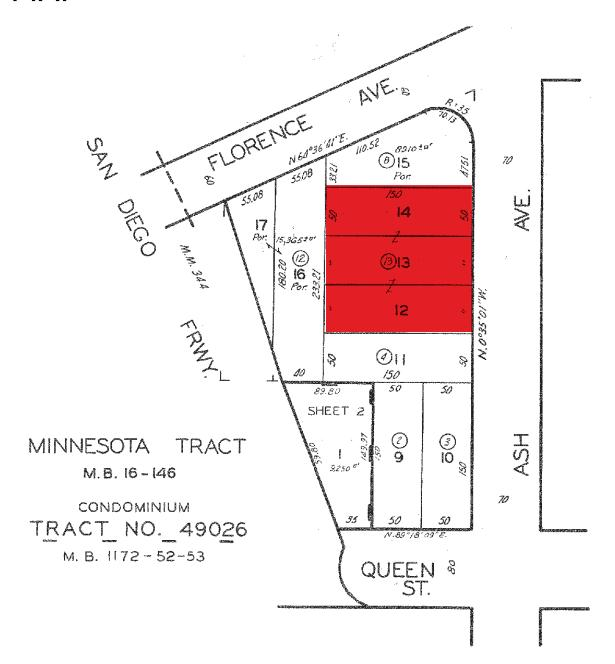
- One 5 Ton HVAC Offices

- Newer LED Lighting

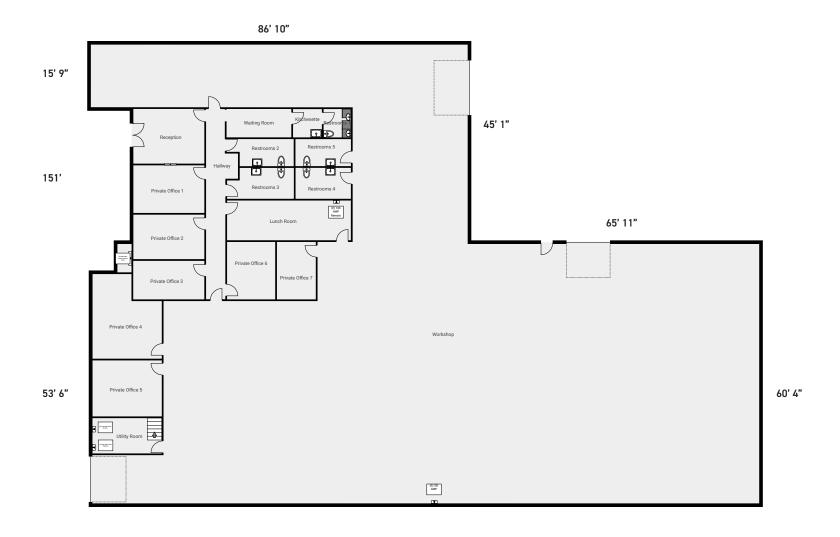
- Gated and Private Yard


- Built in 1969, Remodeled in 2022


PLAT MAP



FLOOR PLAN












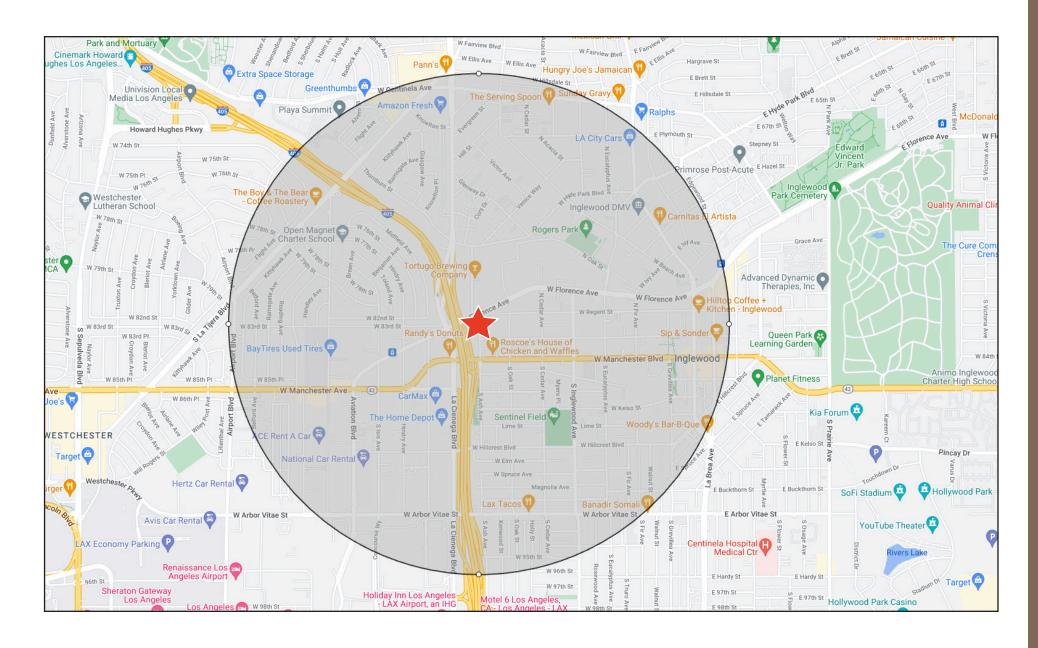


AERIAL MAP



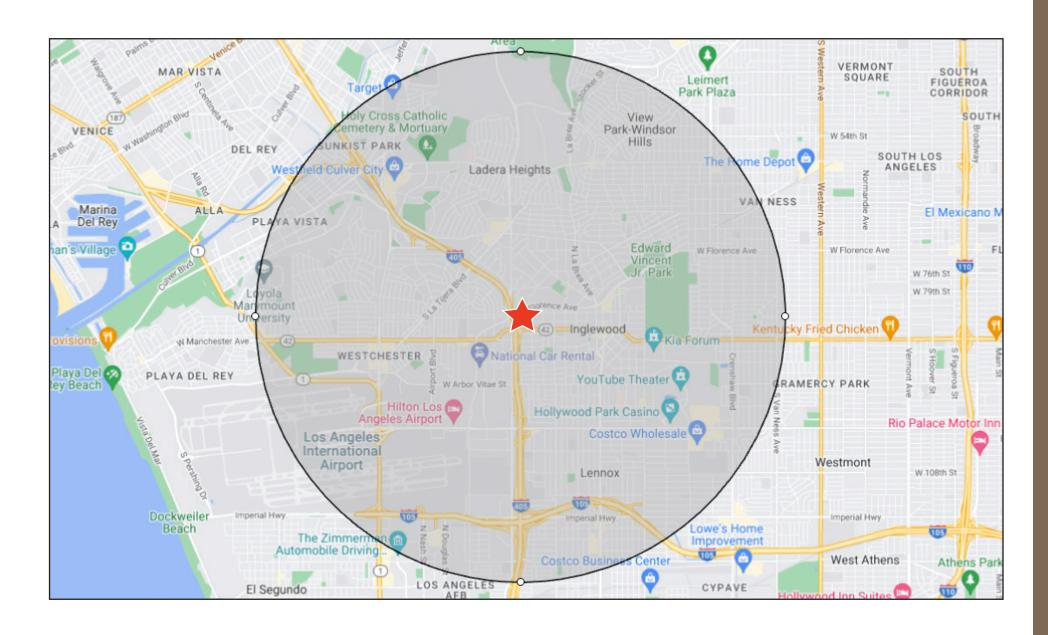


RADIUS MAP - 1 MILE





RADIUS MAP - 3 MILES



NEARBY AMENITIES































CONTACT



Douglas R. Marshall, SIOR 310.899.2745 dmarshall@leewestla.com BKR DRE 00869275



lan Ameche 310.899.2748 iameche@leewestla.com BKR DRE 01976053



Alex Rivera
310.899.2742
arivera@leewestla.com
BKR DRE 01328712

310.899.2700 | WWW.LEEWESTLA.COM | DRE 01222000

No warranty or representation is made to the accuracy of the foregoing information. Terms of sale or lease are subject to change or withdrawal without notice.

