



INVESTMENT OVERVIEW

Marcus & Millichap is pleased to present for sale this Take 5 Car Wash located at 1114 S. Lynn Riggs Blvd. in Claremore, Oklahoma. Claremore is a city and county seat of Rogers County in northeastern Oklahoma. The population is over 19,580. Claremore is located in the foothills of the Ozark Mountains and is home to Rogers University and Claremont is best known as the home of entertainer Will Rogers.

Only a few minutes from this Take 5 Car Wash Property is Rogers State University with 1,912 enrolled students and Legacy Christian School with 143 enrolled students. Also nearby are Claremore Indian Hospital with 60 Beds serving the community and Hillcrest Hospital Claremore with 89 Beds serving the community.

Brand new home developments also surround this Take 5 Car Wash Property including Stone Canyon located on over 3,000 acres and with over 800 various homesites available. Also nearby is the sold-out King Ridge by Rausch Coleman and The Estates at Stone Creek by D.R. Horton.

Numerous apartment complexes surround this property including Annex Apartments, Claremore Estates, Asheville Apartments, The Lofts of Claremore, Will Rogers Lofts, Eagles Nest, Deer Run, Lakeshore and Cherokee Apartments.

Take 5 Car Wash is a national chain of express car washes that deliver fast, friendly, and convenient service. Take 5 Car Wash is part of the Driven Brand Family. Headquartered in Charlotte, North Carolina, Take 5 Car Wash is the largest express car wash operator in the United States with 360 sites nationwide.

INVESTMENT HIGHLIGHTS

- Corporate Guarantee | Driven Brands Inc +/- 1,100 Locations
- Absolute NNN | Zero Landlord Responsibility
- Take 5 Car Wash Located at 1114 S. Lynn Riggs Blvd. in Claremore, Oklahoma (Population 19,580)
- Claremore is Located in the Ozark Mountains and Home to Rogers University and The Home of Entertainer Will Rogers
- A Few Minutes From this Property is Rogers State University (1,912 Enrolled Students), Legacy Christian School (143 Enrolled Students), Claremore Indian Hospital (60 Beds) and Hillcrest Hospital Claremore (89 Beds)
- Brand New Home Developments Nearby Include Stone Canyon on 3,000 Acres and over 800 Homesites Available; Sold Out King Ridge by Rausch Coleman, and The Estates at Stone Creek by D.R. Horton
- Numerous Apartment Complexes Surround this Take 5 Car Wash Including Annex Apartments, Claremore Estates, Asheville Apartments, The Lofts at Claremore, Will Rogers Lofts, Eagles Nest, Deer Run, Lakeshore and Cherokee Apartments
- Take 5 Car Wash is the Largest Express Car Wash Operator in the United States with 360 Sites nationwide and Part of the Driven Brand Family





THE OFFERING



Take 5 Car Wash

1114 S Lynn Riggs Boulevard Claremore, OK 74017



PROPERTY DETAILS

Lot Size Rentable Square Feet

Year Built

47,045 SF (1.08 Acres) 912 SF \$2,547.91

VASUIII I

LEASE ABSTRACT

FINANCIAL OVERVIEW

List Price Down Payment Cap Rate

100% / \$2,323,692.31 6.50% Type of Ownership Fee Simple

\$2,323,692.31

Pł	KU F	EKI	ΥI	KEN	ע וו	AIA

RENT INCREASES	MONTHLY RENT	ANNUAL RENT
12/29/2022 - 12/31/2028 (Current)	\$12,587	\$151,040
01/01/2029 - 12/31/2029	\$12,838	\$154,061
01/01/2030 - 12/31/2030	\$13,095	\$157,142
01/01/2031 - 12/31/2031	\$13,357	\$160,285
01/01/2032 - 12/31/2032	\$13,624	\$163,491
01/01/2033 - 12/31/2033	\$13,897	\$166,760
01/01/2034 - 12/31/2034	\$14,175	\$170,096
01/01/2035 - 12/31/2035	\$14,458	\$173,497
01/01/2036 - 12/31/2036	\$14,747	\$176,967
01/01/2037 - 12/31/2037	\$15,042	\$180,507
01/01/2038 - 12/31/2038	\$15,343	\$184,117
01/01/2039 - 12/31/2039	\$15,650	\$187,799
01/01/2040 - 12/31/2040	\$15,963	\$191,555
01/01/2041 - 12/31/2041	\$16,282	\$195,386
01/01/2042 - 12/28/2042	\$16,608	\$199,294
Base Rent (\$165.61 / SF)		\$151,040

\$151,040.00 **Net Operating Income**

TOTAL ANNUAL RETURN

CAP 6.50%

\$151,040

а.		
í	Tenant Trade Name	Take 5 Car Wash
	Tenant	Corporate
ŕ	Ownership	Public
1 (1)	Guarantor	Corporate Guarantee
	Lease Type	NNN
	Lease Term	20 Years
	Lease Commencement Date	12/29/2022
	Rent Commencement Date	12/29/2022
	Expiration Date of Base Term	12/28/2042
80	Increases	2% Annually beginning 01/01/2029
	Options	Four 5-Year Options
2	Term Remaining on Lease	19 Years
0	Property Type	Net Leased Car Wash
	Landlord Responsibility	None



Tenant Responsibility

Right of First Refusal

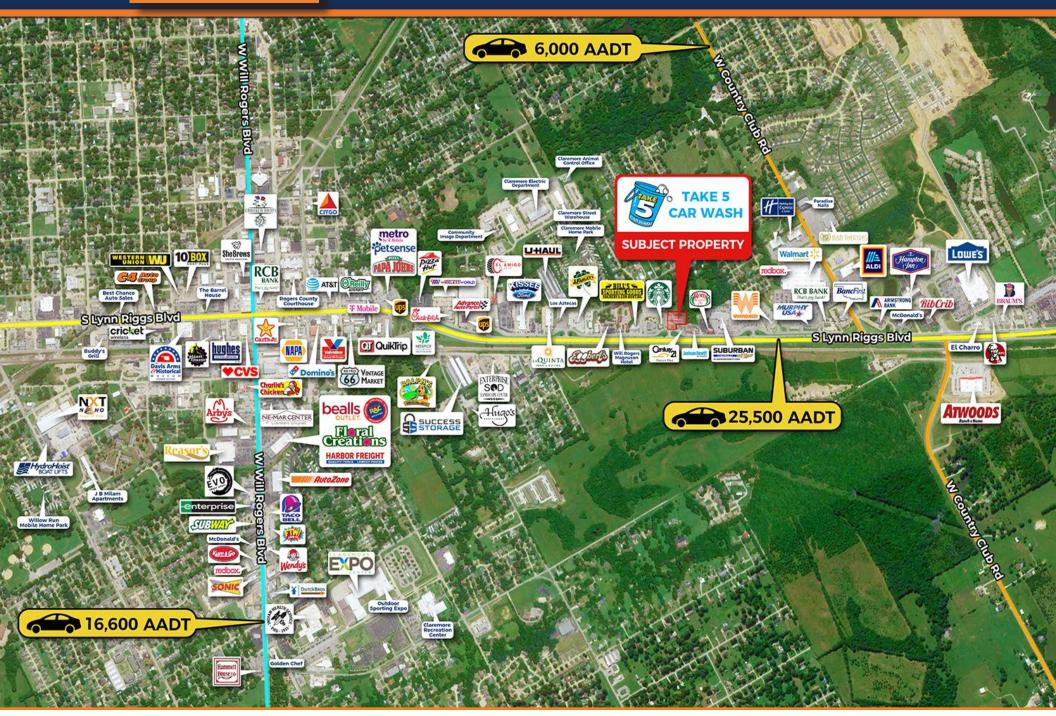
ΑII

RE

ACCELERATED DEPRECIATION — 15 YEAR **BONUS DEPRECIATION — 60% YEAR ONE Asset Take 5 Car Wash** Asset Take 5 Car Wash **Ownership Fee Simple Fee Simple Ownership** Rent \$151,040 Rent \$151,040 **Cap Rate** 6.50% **Cap Rate** 6.50% \$2,323,692 Purchase Price \$2,323,692 **Purchase Price** \$1,858,953.85 \$1,858,953.85 **Depreciable Basis for Improvements (80%) Depreciable Basis for Improvements (80%) Depreciation (60% Depreciable Basis)** \$1,115,372.31 \$123,930.26 **Depreciation Federal Tax Rate** 37% **Federal Tax Rate** 37% **Year One Savings** \$412,687.75 **Year One Savings** \$45,854.19 NEUTRAL SIGNATURE WASH CERAMIC SEALANT FEET OFF. PEDALS SHINE SHINE STANDARD DEPRECIATION — 39 YEAR **Asset Take 5 Car Wash Fee Simple Ownership** MIRROR FINISH HANDS \$151,040 Rent REPELS WATER **Cap Rate** 6.50% MANOS FUERA ... **Purchase Price** \$2,323,692 **Depreciable Basis for Improvements (80%)** \$1,858,953.85 WIPERS \$47,665.48 **Depreciation** 37% **Federal Tax Rate** \$17,636.23 **Year One Savings**



RESEARCH LOCAL STREET AERIAL









RESEARCH PROPERTY PHOTOS






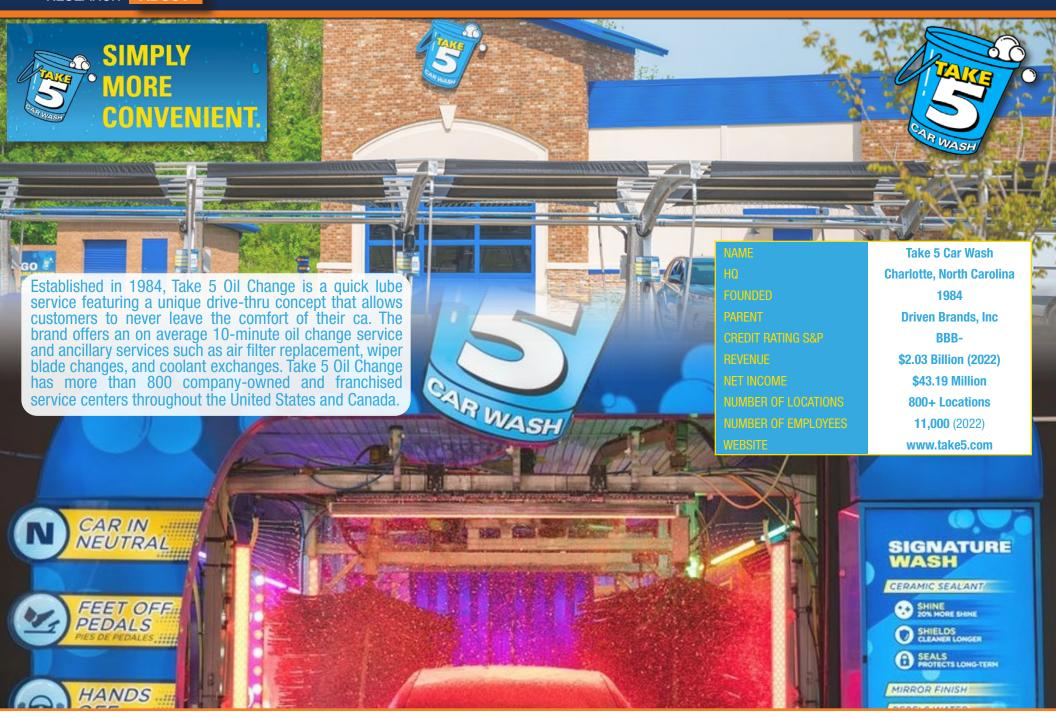




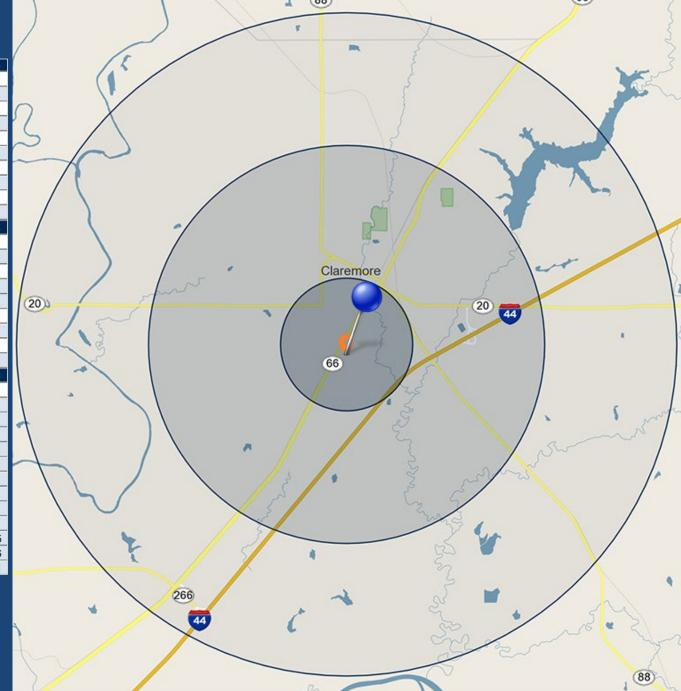
RESEARCH PROPERTY PHOTOS







POPULATION	1 Mile	3 Miles	5 Miles
2027 Projection			
Total Population	6,726	25,538	34,793
2022 Estimate			
Total Population	6,461	24,573	33,322
2010 Census			
Total Population	5,906	22,627	30,458
2000 Census			
Total Population	4,784	19,453	25,958
Daytime Population			
2022 Estimate	7,499	25,660	33,038
HOUSEHOLDS	1 Mile	3 Miles	5 Miles
2027 Projection			
Total Households	2,594	10,008	13,425
2022 Estimate			
Total Households	2,461	9,540	12,738
Average (Mean) Household Size	2.5	2.5	2.5
2010 Census			
Total Households	2,245	8,752	11,568
2000 Census			
Total Households	1,833	7,579	9,842
HOUSEHOLDS BY INCOME	1 Mile	3 Miles	5 Miles
2022 Estimate			
\$200,000 or More	2.1%	3.5%	3.8%
\$150,000-\$199,999	2.3%	3.9%	4.6%
\$100,000-\$149,999	11.5%	12.2%	14.1%
\$75,000-\$99,999	12.1%	12.7%	13.7%
\$50,000-\$74,999	19.5%	19.5%	20.3%
\$35,000-\$49,999	16.8%	14.3%	13.9%
\$25,000-\$34,999	10.6%	9.9%	9.0%
\$15,000-\$24,999	13.1%	11.7%	10.3%
Under \$15,000	12.1%	12.2%	10.3%
Average Household Income	\$61,669	\$70,532	\$75,805
Median Household Income	\$46,616	\$52,100	\$56,976
Per Capita Income	\$24,308	\$28,052	\$29,491



GEOGRAPHY: 5 MILE



POPULATION

In 2022, the population in your selected geography is 33,322. The population has changed by 28.4 percent since 2000. It is estimated that the population in your area will be 34,793 five years from now, which represents a change of 4.4 percent from the current year. The current population is 49.0 percent male and 51.0 percent female. The median age of the population in your area is 38.0, compared with the U.S. average, which is 38.6. The population density in your area is 424 people per square mile.



HOUSEHOLDS

There are currently 12,738 households in your selected geography. The number of households has changed by 29.4 percent since 2000. It is estimated that the number of households in your area will be 13,425 five years from now, which represents a change of 5.4 percent from the current year. The average household size in your area is 2.5 people.



INCOME

In 2022, the median household income for your selected geography is \$56,976, compared with the U.S. average, which is currently \$66,422. The median household income for your area has changed by 31.1 percent since 2000. It is estimated that the median household income in your area will be \$64,747 five years from now, which represents a change of 13.6 percent from the current year.

The current year per capita income in your area is \$29,491, compared with the U.S. average, which is \$37,200. The current year's average household income in your area is \$75,805, compared with the U.S. average, which is \$96,357.



EMPLOYMENT

In 2022, 16,517 people in your selected area were employed. The 2000 Census revealed that 59.0 percent of employees are in white-collar occupations in this geography, and 41.0 percent are in blue-collar occupations. In 2022, unemployment in this area was 3.0 percent. In 2000, the average time traveled to work was 20.6 minutes.



HOUSING

The median housing value in your area was \$174,231 in 2022, compared with the U.S. median of \$250,735. In 2000, there were 7,151 owner-occupied housing units and 2,690 renter-occupied housing units in your area. The median rent at the time was \$415.



EDUCATION

The selected area in 2022 had a higher level of educational attainment when compared with the U.S averages. Only 7.2 percent of the selected area's residents had earned a graduate degree compared with the national average of 12.3 percent, and 16.1 percent completed a bachelor's degree, compared with the national average of 19.7 percent.

The number of area residents with an associate degree was higher than the nation's at 9.4 percent vs. 8.4 percent, respectively.

The area had more high-school graduates, 32.0 percent vs. 27.1 percent for the nation. The percentage of residents who completed some college is also higher than the average for the nation, at 26.2 percent in the selected area compared with the 20.4 percent in the U.S.





CONFIDENTIALITY AND DISCLAIMER

The information contained in the following Marketing Brochure is proprietary and strictly confidential. It is intended to be reviewed only by the party receiving it from Marcus & Millichap and should not be made available to any other person or entity without the written consent of Marcus & Millichap Real Estate Investment Services. This Marketing Brochure has been prepared to provide summary, unverified information to prospective purchasers, and to establish only a preliminary level of interest in the subject property. The information contained herein is not a substitute for a thorough due diligence investigation. Marcus & Millichap has not made any investigation, and makes no warranty or representation, with respect to the income or expenses for the subject property, the future projected financial performance of the property, the size and square footage of the property and improvements, the presence or absence of contaminating substances, PCB's or asbestos, the compliance with State and Federal regulations, the physical condition of the improvements thereon, or the financial condition or business prospects of any tenant, or any tenant's plans or intentions to continue its occupancy of the subject property. The information contained in this Marketing Brochure has been obtained from sources we believe to be reliable; however, Marcus & Millichap has not verified, and will not verify, any of the information contained herein, nor has Marcus & Millichap conducted any investigation regarding these matters and makes no warranty or representation whatsoever regarding the accuracy or completeness of the information provided. All potential buyers must take appropriate measures to verify all of the information set forth herein.

NON-ENDORSEMENT NOTICE

Marcus & Millichap Real Estate Investment Services, Inc. ("M&M") is not affiliated with, sponsored by, or endorsed by any commercial tenant or lessee identified in this marketing package. The presence of any corporation's logo or name is not intended to indicate or imply affiliation with, or sponsorship or endorsement by, said corporation of M&M, its affiliates or subsidiaries, or any agent, product, service, or commercial listing of M&M, and is solely included for the purpose of providing tenant lessee information about this listing to prospective customers.

Marcus & Millichap is not affiliated with, sponsored by, or endorsed by any commercial tenant or lessee identified in this marketing package. The presence of any corporation's logo or name is not intended to indicate or imply affiliation with, or sponsorship or endorsement by, said corporation of Marcus & Millichap, its affiliates or subsidiaries, or any agent, product, service, or commercial listing of Marcus & Millichap, and is solely included for the purpose of providing tenant lessee information about this listing to prospective customers.

ALL PROPERTY SHOWINGS ARE BY APPOINTMENT ONLY. PLEASE CONSULT YOUR MARCUS & MILLICHAP AGENT FOR MORE DETAILS.

NET LEASE DISCLAIMER

Marcus & Millichap hereby advises all prospective purchasers of Net Leased property as follows:

The information contained in this Marketing Brochure has been obtained from sources we believe to be reliable. However, Marcus & Millichap has not and will not verify any of this information, nor has Marcus & Millichap conducted any investigation regarding these matters. Marcus & Millichap makes no guarantee, warranty or representation whatsoever about the accuracy or completeness of any information provided.

As the Buyer of a net leased property, it is the Buyer's responsibility to independently confirm the accuracy and completeness of all material information before completing any purchase. This Marketing Brochure is not a substitute for your thorough due diligence investigation of this investment opportunity. Marcus & Millichap expressly denies any obligation to conduct a due diligence examination of this Property for Buyer.

Any projections, opinions, assumptions or estimates used in this Marketing Brochure are for example only and do not represent the current or future performance of this property. The value of a net leased property to you depends on factors that should be evaluated by you and your tax, financial and legal advisors.

Buyer and Buyer's tax, financial, legal, and construction advisors should conduct a careful, independent investigation of any net leased property to determine to your satisfaction with the suitability of the property for your needs.

Like all real estate investments, this investment carries significant risks. Buyer and Buyer's legal and financial advisors must request and carefully review all legal and financial documents related to the property and tenant. While the tenant's past performance at this or other locations is an important consideration, it is not a guarantee of future success. Similarly, the lease rate for some properties, including newly-constructed facilities or newly-acquired locations, may be set based on a tenant's projected sales with little or no record of actual performance, or comparable rents for the area. Returns are not guaranteed; the tenant and any guarantors may fail to pay the lease rent or property taxes, or may fail to comply with other material terms of the lease; cash flow may be interrupted in part or in whole due to market, economic, environmental or other conditions. Regardless of tenant history and lease guarantees, Buyer is responsible for conducting his/her own investigation of all matters affecting the intrinsic value of the property and the value of any long-term lease, including the likelihood of locating a replacement tenant if the current tenant should default or abandon the property, and the lease terms that Buyer may be able to negotiate with a potential replacement tenant considering the location of the property, and Buyer's legal ability to make alternate use of the property. By accepting this Marketing Brochure you agree to release Marcus & Millichap Real Estate Investment Services and hold it harmless from any kind of claim, cost, expense, or liability arising out of your investigation and/or purchase of this net leased property.

By accepting this Marketing Brochure you agree to release Marcus & Millichap Real Estate Investment Services and hold it harmless from any kind of claim, cost, expense, or liability arising out of your investigation and/or purchase of this net leased property.



SPECIAL COVID-19 NOTICE

All potential buyers are strongly advised to take advantage of their opportunities and obligations to conduct thorough due diligence and seek expert opinions as they may deem necessary, especially given the unpredictable changes resulting from the continuing COVID-19 pandemic. Marcus & Millichap has not been retained to perform, and cannot conduct, due diligence on behalf of any prospective purchaser. Marcus & Millichap's principal expertise is in marketing investment properties and acting as intermediaries between buyers and sellers. Marcus & Millichap and its investment professionals cannot and will not act as lawyers, accountants, contractors, or engineers. All potential buyers are admonished and advised to engage other professionals on legal issues, tax, regulatory, financial, and accounting matters, and for questions involving the property's physical condition or financial outlook. Projections and pro forma financial statements are not guarantees and, given the potential volatility created by COVID-19, all potential buyers should be comfortable with and rely solely on their own projections, analyses, and decision-making.)



EXCLUSIVELY LISTED BY:

BROKER OF RECORD: STEVE GREER P: (225) 376-6800 E: steve.greer@marcusmillichap.com

Marcus & Millichap

OFFICES NATIONWIDE www.marcusmillichap.com

RONNIE ISSENBERG

Senior Managing Director Senior Director, National Retail Group MIAMI OFFICE

Office: (786) 522-7013

Rissenberg@marcusmillichap.com

GABRIEL BRITTI

Senior Managing Director Senior Director, National Retail Group MIAMI OFFICE

Office: (786) 522-7017

Gbritti@marcusmillichap.com

RICARDO ESTEVES

Vice President

Director, National Retail Division

MIAMI OFFICE

Office: (786) 522-7054

Ricardo.Esteves@marcusmillichap.com

KEVIN O'HANLON

Senior Associate Investments National Retail Group MIAMI OFFICE

Office: (786) 522-7098

Kevin.Ohanlon@marcusmillichap.com

PETER DELTONDO

Senior Managing Director

Senior Director, National Retail Division

IRVIVE, CA OFFICE

Office: (949) 698-2609

Peter.Deltondo@marcusmillichap.com