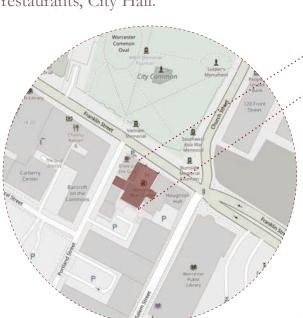




LOCATION

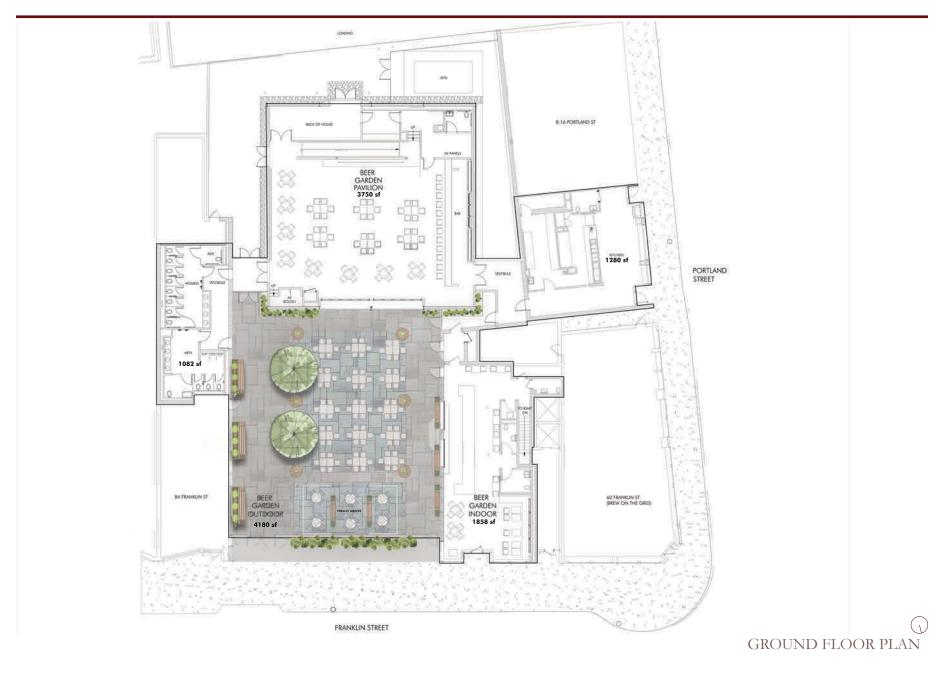
- + Set in Downtown Worcester's true mixed-use 18-hour campus.
- + Across from Worcester Common.
- + 5-Minute walk to the Polar Park.
- + 5-Minute walk to Worcester Union Station
- +Within residential/commercial Grid District

+Walking distance to theaters, shops, restaurants, City Hall.





62-66 FRANKLIN - 3 VERSATILE SPACES



SNAPSHOT

+ THREE VERSATILE SPACES


- 1 Exterior Beer Garden **4,180 SF**
- 2 Interior Beer Garden Bar 1,858 SF
- 3 Beer Garden Pavilion **3,750 SF**

+ AMENITIES


- + Commercial Kitchen 1,280 SF
- + Amenity Bathrooms 1,082 SF
- + Basement **2,600 SF**(Storage and walk-in cooler available)
- + TOTAL TURN-KEY SPACE
 14,750 SF
- + UP TO 550 OCCUPANTS




62-66 FRANKLIN - THE GARDEN










62-66 FRANKLIN - THE INDOOR BAR









62-66 FRANKLIN - THE PAVILION

