
311 WITMER STREET LOS ANGELES, CA 90017






20 UNITS @ 7.29% CAP & 8.50 GRM ON CURRENT RENTS W/ 55% RENTAL UPSIDE PART OF THE WITMER 4 - 84 UNITS ACROSS 4 BUILDINGS ON 1 BLOCK

COMPASS

TABLE OF CONTENTS




Property & Witmer 4 Highlights 4 - 6
Property Photography 7
Neighborhood Overview 8 - 12
Financials 14
Rent Roll 15
Sales Comparables 16 - 19



KENNY STEVENS TEAM





PROPERTY HIGHLIGHTS





- 311 Witmer is a 20 unit value-add complex located 1.4 miles south of Echo Park Lake. Located just south of Beverly Blvd, the property is in close proximity to Echo Park, Silver Lake, Koreatown, the 101 Fwy, and the 110 Fwy.
- Offered at 7.29% CAP, 8.50 GRM, \$135,000 per unit, and \$249 per foot.
- Significant value-add opportunity with approx. 55% rental upside. At projected market rents, the property will stabilize at a 13.50% CAP and 5.49 GRM.
- Built in 1923, the 10,856 SF two-story complex consists of (8) 1-bdrm. units and (12) studio units. Tenants pay electricty utilities and the building is master metered for gas.
- 311 Witmer, which can be purchased individually, is part of the Witmer 4 84 units across 4 buildings within 1 block of Witmer St.
- The Witmer 4 is being in sold in conjunction with 1000 N. Serrano, a 24-unit complex in East Hollywood offered at a 6.75% CAP on real expenses.
 Please contact Max Berger for more info (818) 321-4972.

Price \$2,700,000	Units 20	Price per Unit \$135,000
Building Size 10,856 SF	Lot Size 6,597 SF	Price per SF \$249
Year Built 1924	Zoning LACW	APN 5153-026-007

KENNY STEVENS TEAM

THE WITMER 4 PORTFOLIO OVERVIEW



311 Witmer St.	Address:	324 Witmer St.	Address:	400 Witmer St.	Address:	401 Witmer St.
\$2,700,000	Listed Price:	\$2,100,000	Listed Price:	\$3,350,000	Listed Price:	\$3,300,000
20	Number of Units:	20	Number of Units:	24	Number of Units:	20
1923	Year Built:	1923	Year Built:	1924	Year Built:	1924
6	# of Units:	20	# of Units:	24	# of Units:	20
\$135,000	Price per Unit:	\$105,000	Price per Unit:	\$139,583	Price per Unit:	\$165,000
10,856 SF	Building Size:	7,594 SF	Building Size:	9,800 SF	Building Size:	8,776 SF
\$249	Price per SF:	\$189	Price per SF:	\$342	Price per SF:	\$376
7.29% & 8.50	Current CAP & GRM:	6.66% & 8.50	Current CAP & GRM:	6.98% & 8.41	Current CAP & GRM:	7.28% & 8.96
13.50% & 5.49	Market CAP & GRM:	18.59% & 4.15	Market CAP & GRM:	12.36% & 5.72	Market CAP & GRM:	10.45% & 6.90
	\$2,700,000 20 1923 6 \$135,000 10,856 SF \$249 7.29% & 8.50	\$2,700,000 Listed Price: 20 Number of Units: 1923 Year Built: 6 # of Units: \$135,000 Price per Unit: 10,856 SF Building Size: \$249 Price per SF: 7.29% & 8.50 Current CAP & GRM:	\$2,700,000 Listed Price: \$2,100,000 20 Number of Units: 20 1923 Year Built: 1923 6 # of Units: 20 \$135,000 Price per Unit: \$105,000 10,856 SF Building Size: 7,594 SF \$249 Price per SF: \$189 7.29% & 8.50 Current CAP & GRM: 6.66% & 8.50	\$2,700,000 Listed Price: \$2,100,000 Listed Price: 20 Number of Units: 20 Number of Units: 1923 Year Built: 1923 Year Built: 6 # of Units: 20 # of Units: \$135,000 Price per Unit: \$105,000 Price per Unit: 10,856 SF Building Size: 7,594 SF Building Size: \$249 Price per SF: \$189 Price per SF: 7.29% & 8.50 Current CAP & GRM: 6.66% & 8.50 Current CAP & GRM:	\$2,700,000 Listed Price: \$2,100,000 Listed Price: \$3,350,000 20 Number of Units: 20 Number of Units: 24 1923 Year Built: 1923 Year Built: 1924 6 # of Units: 20 # of Units: 24 \$135,000 Price per Unit: \$105,000 Price per Unit: \$139,583 10,856 SF Building Size: 7,594 SF Building Size: 9,800 SF \$249 Price per SF: \$189 Price per SF: \$342 7.29% \$ 8.50 Current CAP \$ GRM: 6.66% \$ 8.50 Current CAP \$ GRM: 6.98% \$ 8.41	\$2,700,000 Listed Price: \$2,100,000 Listed Price: \$3,350,000 Listed Price: 20 Number of Units: 20 Number of Units: 24 Number of Units: 1923 Year Built: 1923 Year Built: 1924 Year Built: 6 # of Units: 20 # of Units: 24 # of Units: \$135,000 Price per Unit: \$105,000 Price per Unit: \$139,583 Price per Unit: 10,856 SF Building Size: 7,594 SF Building Size: 9,800 SF Building Size: \$249 Price per SF: \$189 Price per SF: \$342 Price per SF: 7.29% \$8.50 Current CAP \$ GRM: 6.66% \$8.50 Current CAP \$ GRM: 6.98% \$8.41 Current CAP \$ GRM:

THE WITMER 4 AERIAL OVERVIEW



DOWNTOWN LA




EXTERIOR PHOTOGRAPHY



311 WITMER | WESTLAKE










NEIGHBORHOOD OVERVIEW





NEARBY DEVELOPMENTS





KENNY STEVENS TEAM

1) 1800 W. BEVERLY BLVD.

After three years of construction, Cityview completed its latest project in Historic Filipinotown in April 2024. The six-story building will feature 243 units above 2,500 SF of ground-floor retail and a 292-car garage. Rents will range from \$2,299 to \$3,900 per month. Additional amenities include rooftop decks, courtyards with a swimming pool, and a club room.

2) 1919 W. COURT ST.

A year-and-a-half into construction, the exterior of Lucena on Court is now complete. The project, by Meta Housing Corp, and the Foundation for Affordable Housing, will feature 46 units. The new housing will be reserved for renters earning between 30%-60% of the area's median income.

3) 1999 W. 3RD ST.

Currently under construction, this \$74-million development will consists of a 7-story building faturing 137 studio, one-, and two-bdrm. units reserved for househoulds earning between 30%-80% of the area's median income.

4) 1435 W. 3RD ST.

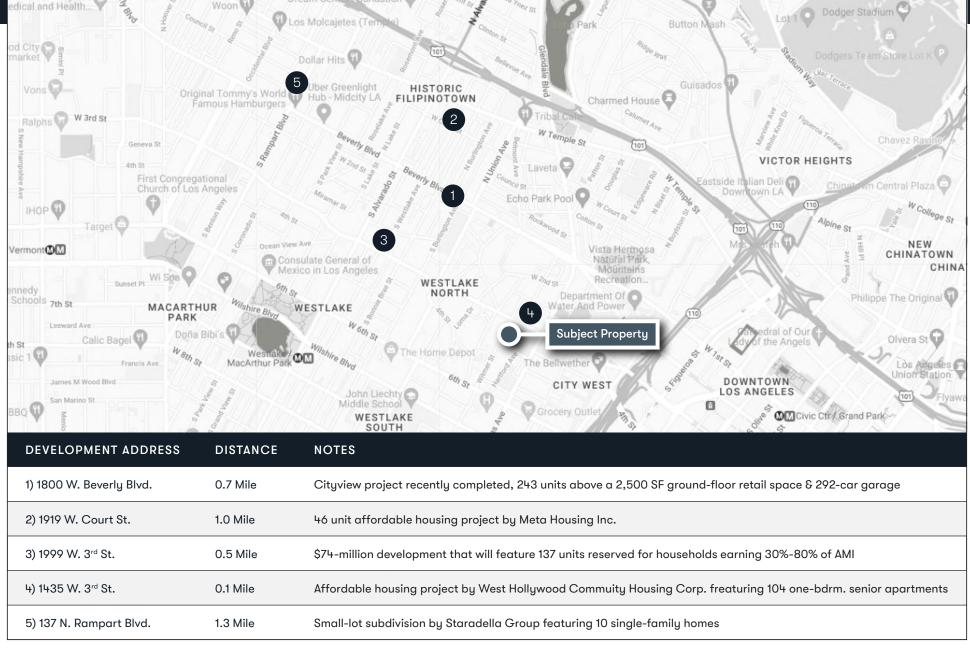
This multifamily project from West Hollywood Community Housing Corp. is currently under construction. The eight-story building will feature 104 one-bdrm. senior apartments. Additional amenities include a fitness center, laundry facility, and open-air courtyard.

5) 137 N. RAMPART BLVD.

A new small lot subdivision project, by the Stradella Group, is close to reaching the finish line. This project was originally approved in 2018, and it will feature 10 single-family homes.


NEARBY DEVELOPMENTS MAP





NEARBY HOTSPOTS





KENNY STEVENS TEAM

1) ECHO PARK LAKE

Nestled with the vibrant urban landscape of Northeast LA, Echo Park Lake is a serene oasis that offers a refreshing escape from the city's hustle and bustle. With its shimmering waters, lush greenery, and iconic pedal boats, this historic lake is a haven of natural beauty and community spirit.

2) SUNSET BLVD. (ECHO PARK)

Sunset Blvd, the iconic thoroughfare that serves as the heartbeat of Echo Park, is a testament to the neighborhood's unique charm and vibrant spirit. Its appeal lies in its seamless blend of convenience, culture, and character. Sunset's dining scene is a culinary adventure that never grows old, and when the sun dips below the horizon, Echo Park's nightlife comes to life.

3) SUNSET JUNCTION (SILVER LAKE)

Bordering Echo Park and Silver Lake, Sunset Junction is where the neighborhood's essence truly comes alive. It has long been a haven for artists, musicians, and makers of all kinds. Recently, Sunset Junction has become an eclectic dining scene offering a variety of flavors and experiences.

4) DODGERS STADIUM

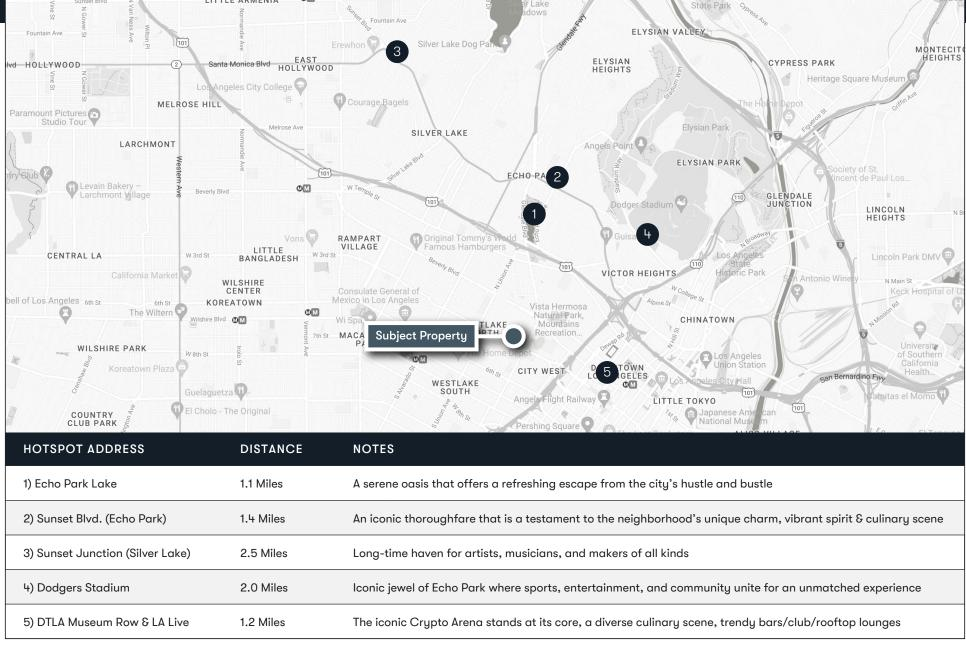
Dodgers Stadium, the iconic jewel of Echo Park, is a place where sports, entertainment, and community unite to create an unmatched experience for Angelenos.

5) DTLA MUSEUM ROW & LA LIVE


LA Live is a dynamic district in DTLA where the city's entertainment scene comes alive. The iconic Crypto Arena stands at its core, a diverse culinary scene, trendy bars/clubs/rooftop lounges, and the Microsoft Theatre.

NEARBY HOTSPOTS MAP











FINANCIALS

311 WITMER ST | WESTLAKE

INVESTMENT SUMMARY	
Price:	\$2,700,000
Down Payment:	\$2,700,000 100%
Number of Units:	20
Price per Unit:	\$135,000
Current GRM:	8.50
Potential GRM:	5.49
Proposed Financing:	\$0

Approximate Age:	1924
Approximate Lot Size:	6,597 SF
Approximate Gross RSF:	10,856 SF

Price Per SF:	\$249
Current CAP:	7.29%
Market CAP:	13.50%

ANNUALIZED OPERATING DATA							
	CURRENT RENTS	MARKET RENTS					
Scheduled Gross Income:	\$317,472	\$492,000					
Vacancy Allowance:	\$7,937 2.5%	\$14,760 2.5%					
Gross Operating Income:	\$309,535	\$477,240					
Less Expenses:	\$112,769 36%	\$112,769 23%					
Net Operating Income:	\$196,766	\$364,471					
Less Loan Payment:	-\$0	-\$0					
Pre-Tax Cash Flow:	\$196,766 7.29%	\$364,471 13.50%					
Plus Principal Reduction:	\$0	\$0					
Total Return Before Taxes:	\$196,766 7.29%	\$348,384 13.50%					

INCOME						
		CURRENT RENT	S	POTENTIAL R	ENTS	
# of Units	Unit Mix	Avg. Rent/Unit	Monthly Income	Rent/Unit	Monthly Income	
8	1+1	\$1,919	\$15,353	\$2,400	\$19,200	
12	Studio	\$906	\$10,903	\$1,800	\$21,600	
Total Scheduled	Total Scheduled Rent:		\$26,256		\$40,800	
Laundry Income:			\$200	\$200		
Monthly Gross Income:			\$26,456	\$41,000		
Annual Gross Income:			\$317,472	\$492,000		

ESTIMATED EXPENSES	
Taxes:	\$33,750
Insurance:	\$13,027
**Utilities & Trash:	\$24,118
Repairs/Maintenance:	\$16,000
Property Management:	\$15,874
On-site Manager:	\$0
Misc & CAPEX Reserve:	\$10,000
Total Expenses:	\$112,769
Per Sq. Ft:	\$10.39
Per Unit:	\$5,638

** EXPENSES ARE ACTUALS 13

RENT ROLL



311 WITMER ST | WESTLAKE Current as of 08/01/24

RENT ROLL						
Unit #	Unit Type	Current Rent	Market Rent	Move-in Date	Unit Size	Notes
100	Studio	\$834	\$1,800	N/A	N/A	N/A
101	1+1	\$1,889	\$2,400	N/A	N/A	N/A
102	1+1	\$1,632	\$2,400	N/A	N/A	N/A
103	1+1	\$1,554	\$2,400	N/A	N/A	N/A
104	Studio	\$1,044	\$1,800	N/A	N/A	MANAGER
105	Studio	\$907	\$1,800	N/A	N/A	N/A
106	Studio	\$681	\$1,800	N/A	N/A	N/A
107	Studio	\$831	\$1,800	N/A	N/A	N/A
108	1+1	\$1,831	\$2,400	N/A	N/A	N/A
109	Studio	\$831	\$1,800	N/A	N/A	N/A
200	Studio	\$1,804	\$1,800	N/A	N/A	N/A
201	1+1	\$2,400	\$2,400	N/A	N/A	VACANT
202	1+1	\$1,656	\$2,400	N/A	N/A	N/A
203	1+1	\$1,980	\$2,400	N/A	N/A	N/A
204	Studio	\$831	\$1,800	N/A	N/A	N/A
205	Studio	\$795	\$1,800	N/A	N/A	N/A
206	Studio	\$772	\$1,800	N/A	N/A	N/A
207	Studio	\$795	\$1,800	N/A	N/A	N/A
208	Studio	\$778	\$1,800	N/A	N/A	N/A
209	1+1	\$2,411	\$2,400	N/A	N/A	N/A

RENT ROLL



311 WITMER ST | WESTLAKE

Current as of 08/01/24

RENT ROLL							
Unit #	Unit Type	Current Rent	Market Rent	Move-in Date	Unit Size	Notes	
		** Market rents are	re HACLA estimates**				
	Laundry Income	\$200	\$200				
	Other Income	\$0	\$0				
	MONTHLY TOTAL	\$26,456	\$41,000				
	ANNUAL TOTAL	\$317,472	\$492,000				

LOAN QUOTE

First Pacific Financial Apartment / Commercial / Residential Loans

311 WITMER ST | WESTLAKE

Please contact Todd Sherman at (310) 664-6705.

Loan Options	Option 1 3-Year Fixed	Option 2 5-Year Fixed
Purchase Price	\$2,700,000	\$2,700,000
Loan Amount	\$2,025,000	\$2,025,000
Loan-to-Value	75%	75%
Debt Coverage Ratio (DCR)	1.20	1.20
Current Interest Rate	6.30%	6.30%
Index	30 Day Avg SOFR	30 Day Avg SOFR
Margin	2.625%	2.625%
Floor / Ceiling	6.30% / 12.30%	6.30% / 12.30%
Loan Term	30	30
Amortization in Years	30	30
Monthly Payment	\$12,534	\$12,534
Recourse	Yes	Yes
Impounds	No	No
Pre-Payment Penalty	3, 2, 1%	3, 3, 2, 1, 1%
Loan Fee	1%	1%
Estimated Costs/Appraisal/3rd Party	\$4,995	\$4,995
Closing/Processing/Underwriting	Included Above	Included Above

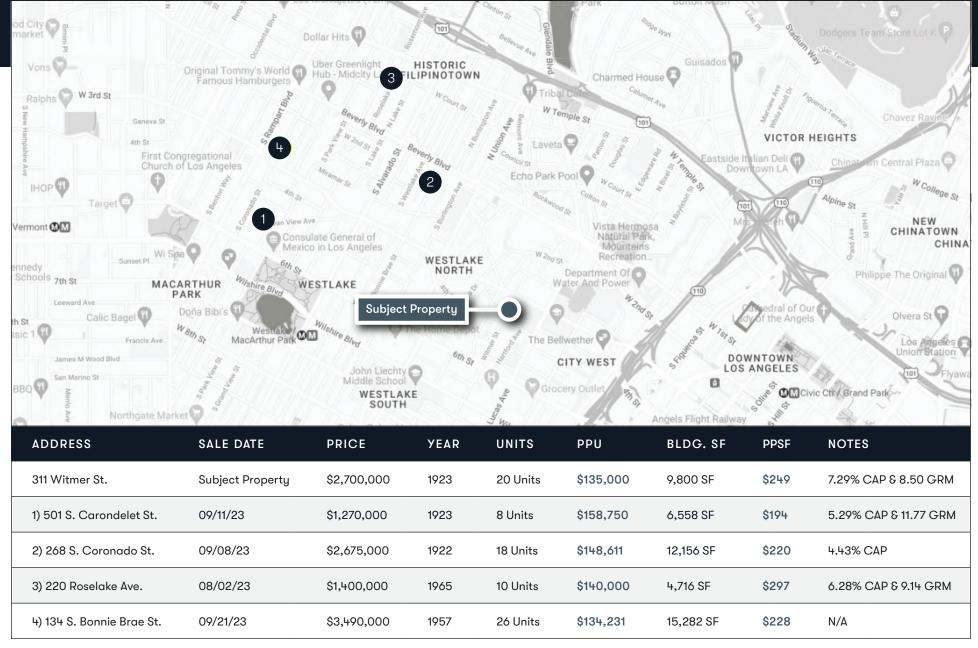
WESTLAKE SALES COMPARABLES



Address:	311 Witmer St.	Address: 501	S. Carondelet St.	Address:	268 S. Coronado St.	Address: 220-2	38 Roselake Ave.	Address: 134	S. Bonnie Brae St.
Sale Date:	Subject Property	Sale Date:	09/11/23	Sale Date:	09/08/23	Sale Date:	08/02/23	Sale Date:	09/21/23
Price:	\$2,700,000	Price:	\$1,270,000	Price:	\$2,675,000	Price:	\$1,400,000	Price:	\$3,490,000
Year Built:	1923	Year Built:	1923	Year Built:	1922	Year Built:	1965	Year Built:	1957
# of Units:	20 Units	# of Units:	8 Units	# of Units:	18 Units	# of Units:	10 Units	# of Units:	26 Units
Price per Unit:	\$135,000	Price per Unit:	\$158,750	Price per Unit:	\$148,611	Price per Unit:	\$140,000	Price per Unit:	\$134,231
Building Size:	11,088 SF	Building Size:	6,558 SF	Building Size:	12,156 SF	Building Size:	4,716 SF	Building Size:	15,282 SF
Price per SF:	\$249	Price per SF:	\$194	Price per SF:	\$220	Price per SF:	\$297	Price per SF:	\$228
Unit Mix:	(8) 1+1 & (12) Studios	Unit Mix:	(6) 1+1 & (2) 0+1	Unit Mix:	(2) 2+1 & (16) 1+1	Unit Mix:	(10) 1+1	Unit Mix:	(6) 1+1 & (20) 0+1
Notes: 7.29%	6 CAP & 8.50 GRM	Notes: 5.29%	CAP & 11.77 GRM	Notes:	4.43% CAP	Notes: 6.28%	CAP & 9.14 GRM	Notes:	N/A

WESTLAKE SALES COMPARABLES MAP










311 WITMER STREET LOS ANGELES, CA 90017

Getting into a bigger or better property is easier than you think.

Questions? Contact Max Berger



MAX BERGER SVP | Kenny Stevens Team

818.321.4972 Max@KennyStevensTeam.com DRE# 02054048