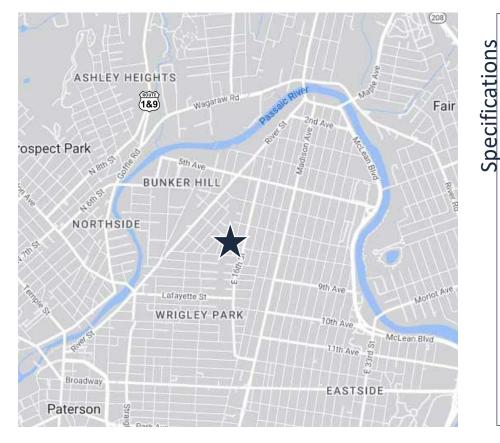


±10,000 SF Industrial Opportunity for Sale or Lease





±10,000 SF TOTAL BUILDING SIZE

±18' CEILING HEIGHT

3 Drive-In Doors

±0.23 AC (Block 2806, Lot 2.01) LOT ACREAGE

\$21,019.16 TAXES (2024)

Industrial ZONING

2.0 Miles to Route 2083.0 Miles to I-8010.7 Miles to I-9527.5 Miles to Newark Airport ACCESSIBILITY

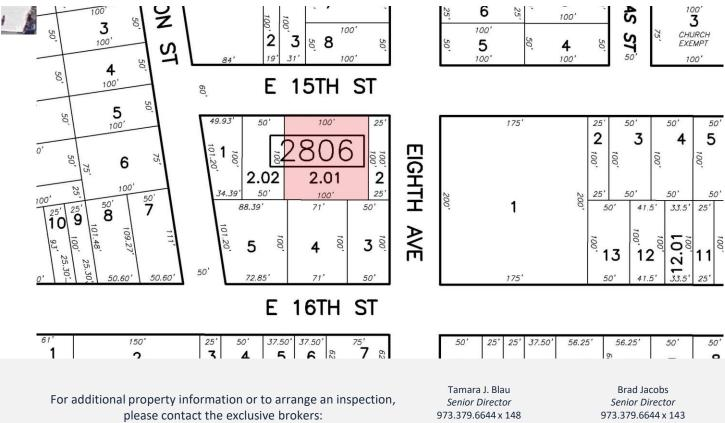
For additional property information or to arrange an inspection, please contact the exclusive brokers:

Tamara J. Blau Senior Director 973.379.6644 x 148 TBlau@blauberg.com Brad Jacobs Senior Director 973.379.6644 x 143 BJacobs@blauberg.com

The information contained herein has been obtained from sources considered to be reliable, but no guarantee of its accuracy is made by this company. In addition, no representation is made respecting zoning, condition of title, dimensions, or any matters of a legal or environmental nature. Such matters should be referred to legal counsel for determination. Terms and conditions are subject to change without prior notice. Subject to errors and omissions.







TBlau@blauberg.com

BJacobs@blauberg.com

The information contained herein has been obtained from sources considered to be reliable, but no guarantee of its accuracy is made by this company. In addition, no representation is made respecting zoning, condition of title, dimensions, or any matters of a legal or environmental nature. Such matters should be referred to legal counsel for determination. Terms and conditions are subject to change without prior notice. Subject to errors and omissions.





5 MILES

- Total Population: 539,603
- Households: 184,725
- Median Household Income: \$102,503
- Average Household Size: 2.9
- Transportation to Work: 267,796
- Labor Force: 429,918

10 MILES

- Total Population: 1.45M
- Households: 527,208
- Median Household Income: \$122,097
- Average Household Size: 2.7
- Transportation to Work: 747,312
- Labor Force: 1.18M

15 MILES

- Total Population: 4.7M
- Households: 1.83M
- Median Household Income: \$101,191
- Average Household Size: 2.5
- Transportation to Work: 2.36M
- Labor Force: 3.82M

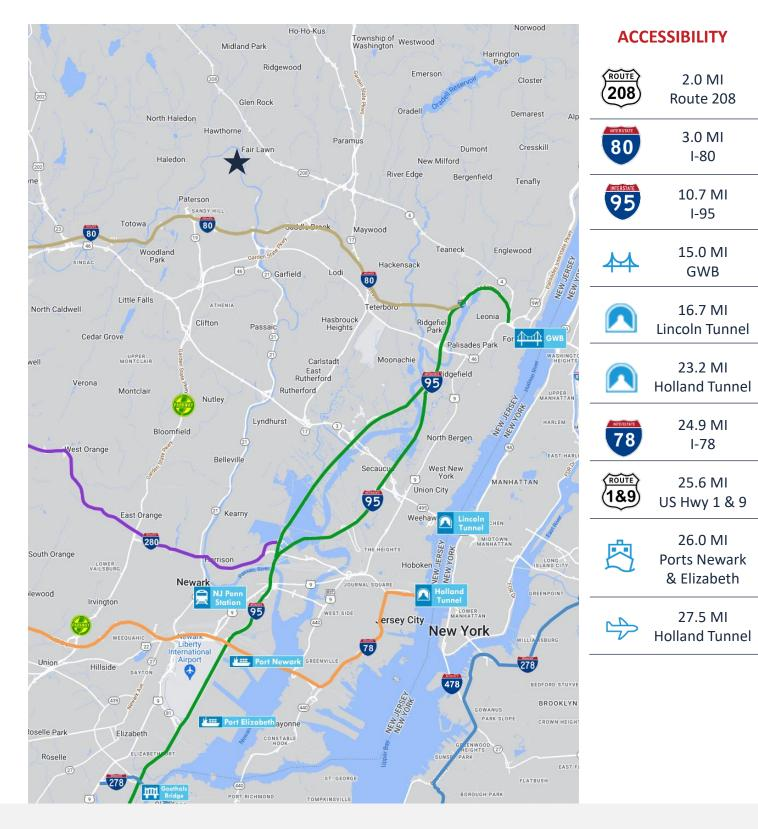
For additional property information or to arrange an inspection, please contact the exclusive brokers:

Tamara J. Blau *Senior Director* 973.379.6644 x 148 TBlau@blauberg.com Brad Jacobs Senior Director 973.379.6644 x 143 BJacobs@blauberg.com

The information contained herein has been obtained from sources considered to be reliable, but no guarantee of its accuracy is made by this company. In addition, no representation is made respecting zoning, condition of title, dimensions, or any matters of a legal or environmental nature. Such matters should be referred to legal counsel for determination. Terms and conditions are subject to change without prior notice. Subject to errors and omissions.



FOR SALE OR LEASE | 209 – 213 EAST 15TH STREET | PATERSON, NJ



For additional property information or to arrange an inspection, please contact the exclusive brokers:

Tamara J. Blau Senior Director 973.379.6644 x 148 TBlau@blauberg.com Brad Jacobs Senior Director 973.379.6644 x 143 BJacobs@blauberg.com

The information contained herein has been obtained from sources considered to be reliable, but no guarantee of its accuracy is made by this company. In addition, no representation is made respecting zoning, condition of title, dimensions, or any matters of a legal or environmental nature. Such matters should be referred to legal counsel for determination. Terms and conditions are subject to change without prior notice. Subject to errors and omissions.

