

For Lease or Sale 200,000 SF

Office / Warehouse Space



629 East Butler Road

Butler, PA 16002

Property Features

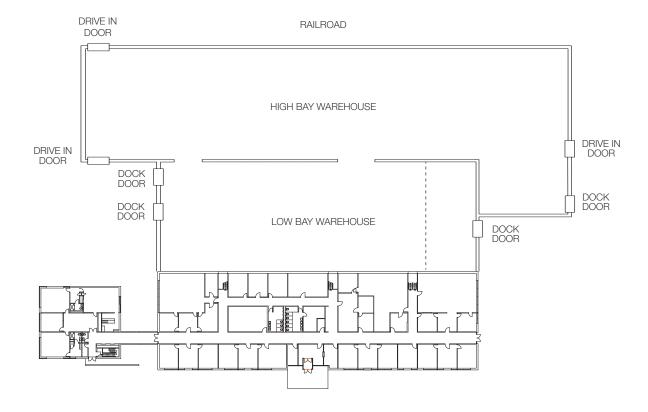
- Access to U.S. 422, I-79, I-80, Route 8
- 2 Drive-In Overhead Doors
- 2 Dock Overhead Doors
- 14'-20+' Clear Height
- Multiple Ton Cranes
- 5 Megawatts Power Into Building With 3 Phase Power
- Located on Rail/Spur
- Security Cameras
- Ample Acreage for Lay Down Space
- Ownership open to business opportunities and development of the property




TOTAL RSF	200,000 SF
YEAR BUILT	1900

Property Summary

RENTABLE AREA	20,000 SF Office 180,000 SF Warehouse	PARKING	200+ Spaces
FLOORS	1	ZONING	Industrial
SITE AREA	13.64 Acres	WATER	Westview
PARCEL ID	290-2F18-14H0000	NATURAL GAS	Peoples Natural Gas
		ELECTRIC	West Penn Power

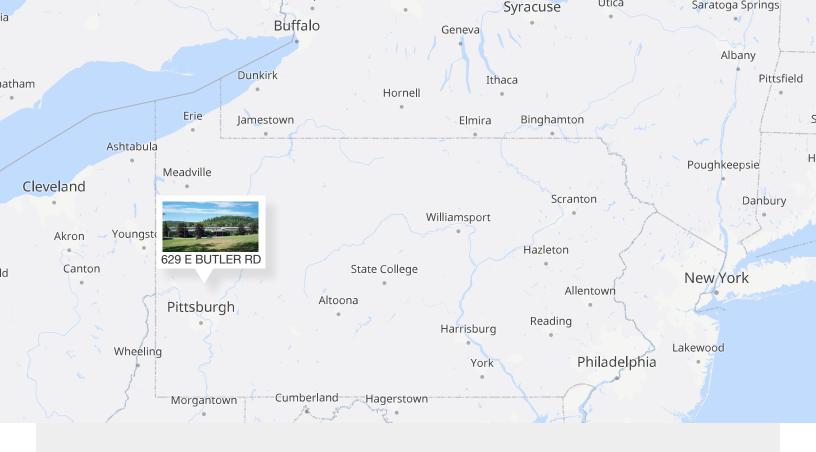












Amenities

- Direct Accessibility to I-80
- 5 Minutes to U.S. 422
- 10 Minutes to I-79

