

### FOR LEASE

### **Lone Palm Industrial Park**

Lone Palm Avenue + N Emerald Avenue | Modesto, CA 95351

©2025 Cushman & Wakefield. All rights reserved. The information contained in this communication is strictly confidential. This information has been obtained from sources believed to be reliable but has not been verified. NO WARRANTY OR REPRESENTATION, EXPRESS OR IMPLIED, IS MADE AS TO THE CONDITION OF THE PROPERTY (OR PROPERTIES) REFERENCED HEREIN OR AS TO THE ACCURACY OR COMPLETENESS OF THE INFORMATION CONTAINED HEREIN, AND SAME IS SUBMITTED SUBJECT TO ERRORS, OMISSIONS, CHANGE OF PRICE, RENTAL OR OTHER CONDITIONS, WITHDRAWAL WITHOUT NOTICE, AND TO ANY SPECIAL LISTING CONDITIONS IMPOSED BY THE PROPERTY OWNER(S). ANY PROJECTIONS, OPINIONS OR ESTIMATES ARE SUBJECT TO UNCERTAINTY AND DO NOT SIGNIFY CURRENT OR FUTURE PROPERTY PERFORMANCE.

STEVE DUNN
Senior Director
+1 209 992 0953
steve.dunn@cushwake.com
CA Lic #01410812



### LONE PALM INDUSTRIAL PARK

### FOR LEASE | Freeway-Visible Warehouse Spaces 1325 LONE PALM AVENUE



#### **Property Highlights**

#### 1325 Lone - Unit A

Availability: Available Now

Asking Rate: \$850/mo Modified Gross

Available SF: ±847 SF

Clear Height: ±12'-14'

GL Doors: One (1) GL Roll Up Doors

#### 1325 Lone - Unit C

Availability: Available Now

Asking Rate: \$800/mo Modified Gross

Available SF: **±754 SF** 

Clear Height: ± 12'-14'

GL Doors: One (1) GL Doors (10' x 12')

#### 1325 Lone - Unit D,E & F

Available SF:

Availability: Available Now

Asking Rate: \$2,300/mo Modified Gross

• Unit D-F: ±2,264 SF; Open Space w/no walls

May be able to be demised to Units that are

±754 SF with (1) Grade Level Door each

Clear Height: ±12'-14'

GL Doors: Three (3) GL Doors (10' x 12')

Power: 110 Volts & some units have 220 Volts

Common area restroomChain link entry gate

Property • Electricity, water, sewer included

Features: • No garbage service provided

No outdoor storage without written approval

by Landlord

#### **Aerial View**



#### **Property Photos**





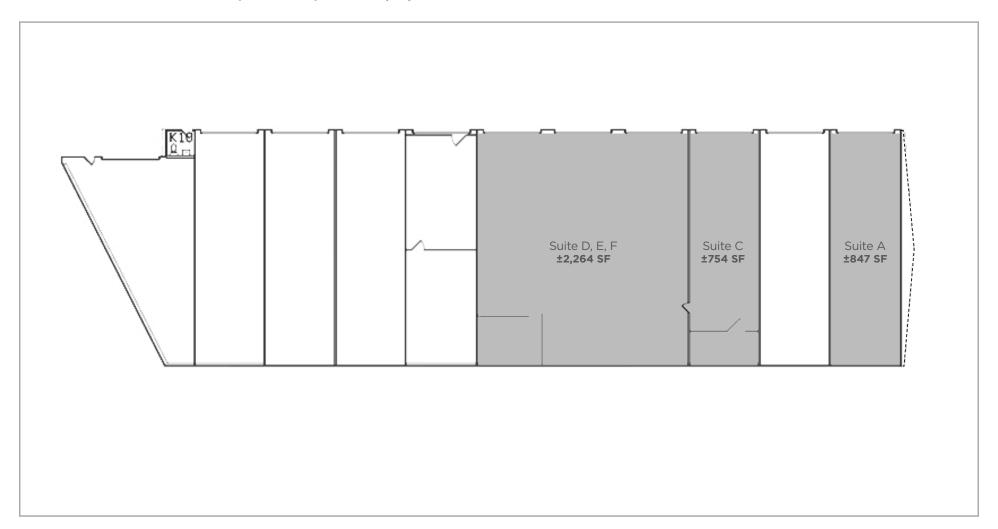


## **FOR LEASE** | Freeway-Visible Warehouse Spaces 1325 LONE PALM AVENUE



Floor Plan

#### 1325 Lone Palm - Unit A / Unit C / Unit D, E, F





### **LONE PALM INDUSTRIAL PARK**

### FOR LEASE | Freeway-Visible Warehouse Spaces 1503 LONE PALM AVENUE



**Property Highlights** 

#### 1503 Lone Palm - Unit F & G

Availability: May/June 2025

\$3,345/mo Modified Gross Asking Rate:

Available SF: ±3,004 SF Warehouse

GL Doors: Two (2) GL Doors - 10' X 12'

Small office

**Private Restroom** 

**Fenced & Gated Entry** Property

Features: Includes electricity, water, sewer

No garbage service is provided

No outdoor storage without approval by Landlord

±15' Clear Height:

**Property Photos** 









#### **Aerial View**



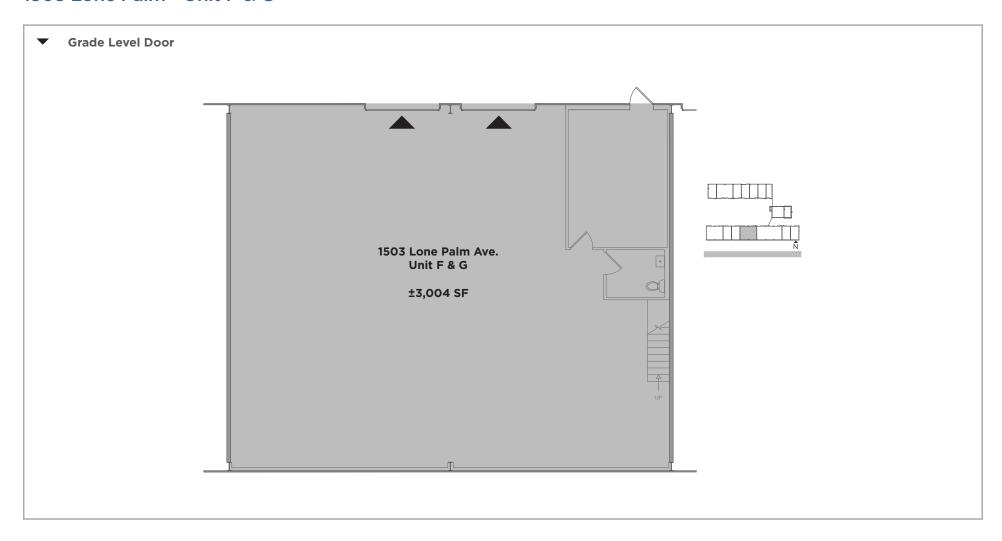


# **FOR LEASE | Freeway-Visible Warehouse Spaces** 1503 LONE PALM AVENUE



Floor Plan

#### 1503 Lone Palm - Unit F & G





### LONE PALM INDUSTRIAL PARK

# FOR LEASE | Freeway-Visible Warehouse Spaces 1511 LONE PALM AVENUE



#### **Property Highlights**

#### 1511 Lone Palm - Unit H

Availability: Available Now

Asking Rate: \$1,695/mo Modified Gross

Available SF: ±1,493 SF

Space Dimension: ± 30'W x 50'L

Clear Height: ±15'

GL Doors: One (1) GL Door Per Unit; 10' x 12'

Power: 110 Volts

Common Restroom

• Fenced & Gated Entry
Property


Features:

Includes electricity, water, sewer

No garbage service is provided

No outdoor storage without approval by Landlord

#### **Property Photos**



#### **Aerial View**







# FOR LEASE | Freeway-Visible Warehouse Spaces 1511 LONE PALM AVENUE



Floor Plan

#### 1511 Lone Palm Ave - Unit H

