OFFERING MEMORANDUM



8108 Eden Road Eden Prairie, MN 55344



8108 EDEN ROAD EDEN PRAIRIE, MN 55344

EXCLUSIVELY PRESENTED BY:



MORGAN KAVANAUGH
Broker
Phone: 952-767-1276
morgan@walleyebrokerage.com
License #: 40738083



JOHNSTON
Broker
Direct: 952-767-1276
chris@walleyebrokerage.com
License #: 40747442

CHRISTOPHER



7300 Metro Boulevard, Suite 300 Edina, MN 55439

Walleye Brokerage, LLC

Office: 952-767-1276 www.walleyebrokerage.com

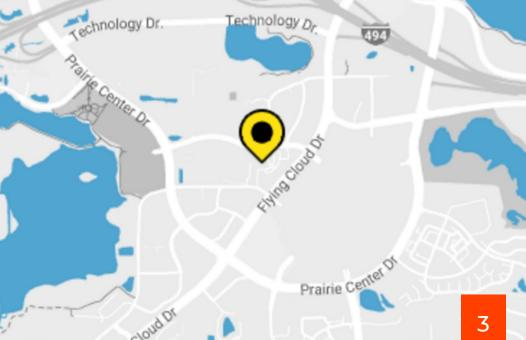
PROPERTY SUMMARY

Offering Price	\$1,600,000.00
Building SqFt	5,645 SqFt
Year Built	1997
Lot Size (acres)	0.56
Parcel ID	14-116-22-24-0006
Zoning Type	Commercial
County	Hennepin
Frontage	146.00 Ft
Coordinates	44.856230,-93.429753

INVESTMENT SUMMARY

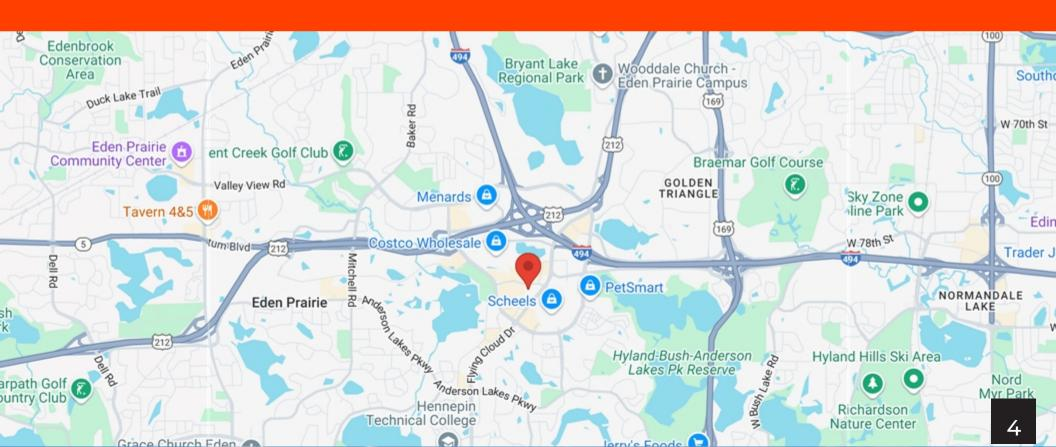
Walleye Brokerage, LLC is pleased to present the opportunity to acquire the fee simple interest (land & building) in a single tenant, absolute NNN leased investment property located in Eden Prairie, MN. Great opportunity for an absentee investor to sit back and collect. Tenant maintains the property and pays all operating expenses directly. Property is strategically located on Eden Rd with tremendous exposure and visibility on a signalized intersection.





INVESTMENT HIGHLIGHTS

- ABSOLUTE NNN LEASE: Tenant responsible for 100% of Property Maintenance, Insurance and reimbursement of Real Estate Taxes.
- Long-tenured tenancy.
- Absolute NNN Lease | Fee Simple Ownership | No Landlord Responsibilities.





LOCATION HIGHLIGHTS

- Located in a busy retail area, surrounded by national retail brands including: Wal-Mart, Target, Walgreens, McDonalds, Scheels, LifeTime Fitness, Chick-fil-A, Taco Bell, Costco, and many others.
- The property offers convenient access to shoppers from the high-density middle and upper-middle income residential neighborhoods.
- Conveniently located off of Flying Cloud Drive.



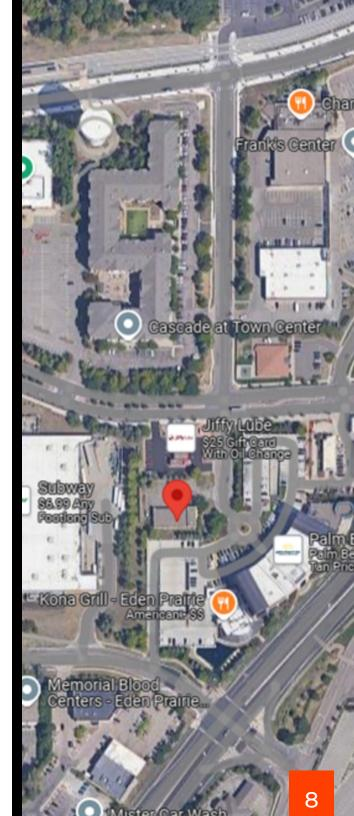
RENT ROLL

UNIT	TENANT NAME	SQFT	ANNUAL RENT	ANNUAL RENT/SQFT	OTHER INCOME	LEASE FROM	LEASE TO
	Car-X	5,645	\$124,164.00	\$22.00	Tax - \$28,944.00	06/14/2007	06/30/2027
	Total Occupied	5645	\$124,164.00				
	TOTAL	5645	\$124,164.00		\$28,944.00		

OVERVIEW & ASSUMPTIONS

PRICING SUMMARY	
PRICING	\$1,600,000.00
PRICE PSF	\$283.44
YEAR 1 NOI	\$124,164.00
YEAR 1 CAP RATE	7.76%
YEAR 1 LEVERAGED CASH / CASH RETURN	7.76%
GENERAL INFORMATION	
ANALYSIS PERIOD	1
ANALYSIS START DATE	09/04/2024
MARKET RENT/SF	\$22.00

EXPENSE BREAKDOWN	
PROPERTY TAX	\$28,944.00
TOTAL EXPENSES	\$28,944.00



CASH FLOW PROJECTIONS

	IN PLACE	YEAR 1
POTENTIAL GROSS REVENUE		
BASE RENTAL REVENUE	\$124,164.00	\$124,164.00
SCHEDULED BASE RENTAL REVENUE	\$124,164.00	\$124,164.00
TAX	\$28,944.00	\$28,944.00
TOTAL POTENTIAL GROSS REVENUE	\$153,108.00	\$153,108.00
EFFECTIVE GROSS REVENUE	\$153,108.00	\$153,108.00
OPERATING EXPENSES		
PROPERTY TAX	\$28,944.00	\$28,944.00
TOTAL OPERATING EXPENSES	\$28,944.00	\$28,944.00
NET OPERATING INCOME	\$124,164.00	\$124,164.00

CAP RATE 7.76%

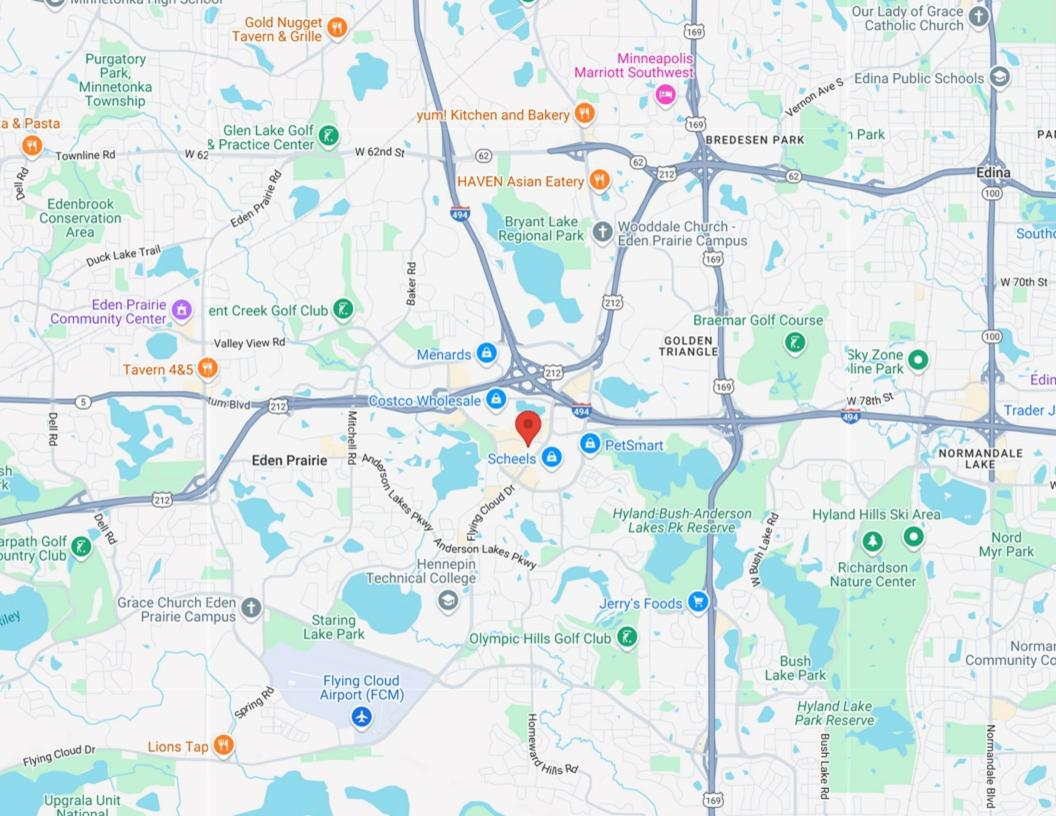
DEMOGRAPHICS

POPULATION	1 MILE	3 MILE	5 MILE
2000 Population	4,958	45,677	138,040
2010 Population	7,004	47,686	141,235
2024 Population	7,915	51,258	150,584
2029 Population	8,367	52,771	153,576
2024-2029 Growth Rate	1.12 %	0.58 %	0.39 %
2024 Daytime Population	17,930	89,631	216,107



2024 HOUSEHOLD INCOME	1 MILE	3 MILE	5 MILE
less than \$15000	228	767	2,656
\$15000-24999	166	598	2,480
\$25000-34999	165	795	2,479
\$35000-49999	225	1,375	4,061
\$50000-74999	469	2,711	7,728
\$75000-99999	636	2,810	7,335
\$100000-149999	1,136	4,599	12,180
\$150000-199999	169	2,434	7,520
\$200000 or greater	309	4,975	16,617
Median HH Income	\$ 93,165	\$ 111,642	\$ 115,067
Average HH Income	\$ 108,216	\$ 158,951	\$ 165,859

HOUSEHOLDS	1 MILE	3 MILE	5 MILE
2000 Total Households	2,240	18,235	56,013
2010 Total Households	3,454	20,113	59,170
2024 Total Households	3,506	21,072	63,066
2029 Total Households	3,757	22,037	65,372
2024 Average Household Size	2.19	2.41	2.37
2024 Owner Occupied Housing	999	13,747	43,130
2029 Owner Occupied Housing	1,037	13,958	43,684
2024 Renter Occupied Housing	2,507	7,325	19,936
2029 Renter Occupied Housing	2,720	8,078	21,688
2024 Vacant Housing	565	1,440	3,508
2024 Total Housing	4,071	22,512	66,574



ABOUT EDEN PRAIRIE

Eden Prairie is a city 12 miles (19 km) southwest of downtown Minneapolis in Hennepin County and the 16th-largest city in the State of Minnesota, United States. At the 2020 census, it had a population of 64,198. The city is adjacent to the north bank of the Minnesota River, upstream from its confluence with the Mississippi River.



CITY OF EDEN PRAIRIE

INCORPORATED

10/21/1962

AREA	
CITY	35.2 SQ MI
LAND	32.5 SQ MI
WATER	2.7 SQ MI
ELEVATION	886 FT

POPULATION	
POPULATION	64,198
ESTIMATE (2022)	62,476
RANK	16
DENSITY	1,975.57 SQ MI
URBAN	2,650,890



EXCLUSIVELY PRESENTED BY:



MORGAN KAVANAUGH
Broker
Phone: 952-767-1276
morgan@walleyebrokerage.com



CHRISTOPHER JOHNSTON
Broker
Direct: 952-767-1276
chris@walleyebrokerage.com
License #: 40747442



Walleye Brokerage, LLC

7300 Metro Boulevard, Suite 300 Edina, MN 55439

Office: 952-767-1276 www.walleyebrokerage.com

CONFIDENTIALITY STATEMENT

The information contained in the following offering memorandum is proprietary and strictly confidential. It is intended to be reviewed only by the party receiving it from WALLEYE BROKERAGE, LLC and it should not be made available to any other person or entity without the written consent of WALLEYE BROKERAGE, LLC.

By taking possession of and reviewing the information contained herein the recipient agrees to hold and treat all such information in the strictest confidence. The recipient further agrees that recipient will not photocopy or duplicate any part of the offering memorandum. If you have no interest in the subject property, please promptly return this offering memorandum to WALLEYE BROKERAGE, LLC. This offering memorandum has been prepared to provide summary, unverified financial and physical information to prospective purchasers, and to establish only a preliminary level of interest in the subject property. The information contained herein is not a substitute for a thorough due diligence investigation. WALLEYE BROKERAGE, LLC has not made any investigation, and makes no warranty or representation with respect to the income or expenses for the subject property, the future projected financial performance of the property, the size and square footage of the property and improvements, the presence of absence of contaminating substances, PCBs or asbestos, the compliance with local, state and federal regulations, the physical condition of the improvements thereon, or financial condition or business prospects of any tenant, or any tenant's plans or intentions to continue its occupancy of the subject property. The information contained in this offering memorandum has been obtained from sources we believe reliable; however, WALLEYE BROKERAGE, LLC has not verified, and will not verify, any of the information contained herein, nor has WALLEYE BROKERAGE, LLC conducted any investigation regarding these matters and makes no warranty or representation whatsoever regarding the accuracy or completeness of the information provided. All potential buyers must take appropriate measures to verify all of the information set forth herein. Prospective buyers shall be responsible for their costs and expenses of investigating the subject property.

PROPERTY SHOWINGS ARE BY APPOINTMENT ONLY.
PLEASE CONTACT THE WALLEYE BROKERAGE, LLC ADVISOR FOR MORE DETAILS.