

sales@rentometer.com www.rentometer.com





# 517 Prospect St Indianapolis, IN

Results based on 17, 3-bedroom, 1½ or more bath rentals seen within 12 months in a 2.00 mile radius.

A min/max Price or SQFT has been set.

AVERAGE	MEDIAN	25TH PERCENTILE	75тн PERCENTILE
\$3,463 ±3%	\$3,200	\$3,140	\$3,785

Report generated: 11 Aug 2024

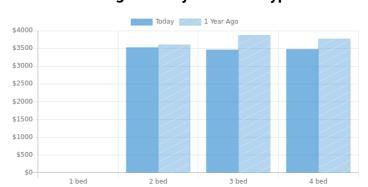
#### **Historical Trend Line**



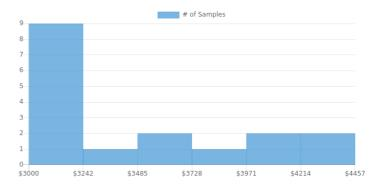
### **Summary Statistics**

Sample Size	17
Sample Min	\$3,000
Sample Max	\$4,452
Sample Median	\$3,200
Sample Mean	\$3,463
Sample Standard Deviation	\$478
25th - 75th Percentile	\$3,140 - 3,785
10th - 90th Percentile	\$2,851 - 4,074
5th - 95th Percentile	\$2,677 - 4,248

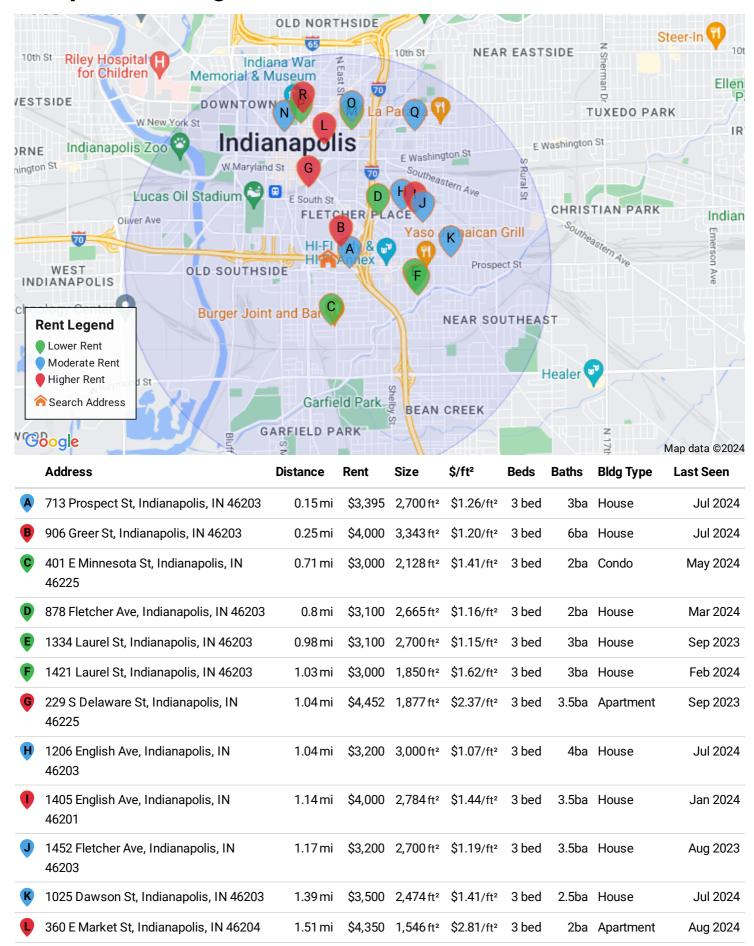
### **Average Rent by Bedroom Type**



#### **Rent Distribution**



## Sample of Listings Used



	Address	Distance	Rent	Size	\$/ft²	Beds	Baths	Bldg Type	Last Seen
M	613 E New York St, Indianapolis, IN 46202	1.69 mi	\$3,000	2,800 ft²	\$1.07/ft²	3 bed	2ba	House	Jul 2024
N	At&T 220 Building, 220 N Meridian St, Indianapolis, IN 46204	1.77 mi	\$3,730	1,561 ft²	\$2.39/ft²	3 bed	3ba	Apartment	Jan 2024
0	612 Lockerbie St, Indianapolis, IN 46202	1.78 mi	\$3,200	2,020 ft <sup>2</sup>	\$1.58/ft²	3 bed	3.5ba	House	Jul 2024
P	307 N Pennsylvania St, Indianapolis, IN 46204	1.82 mi	\$3,130	1,620 ft²	\$1.93/ft²	3 bed	2ba	Apartment	Jan 2024
Q	1328 Marlowe Ave, Indianapolis, IN 46202	1.91 mi	\$3,500	2,767 ft²	\$1.26/ft²	3 bed	2.5ba	House	Sep 2023
R	421 N Pennsylvania St, Indianapolis, IN 46204	1.92 mi	\$5,885*	1,985 ft²	\$2.96/ft <sup>2</sup>	3 bed	2ba	Condo	Sep 2023

 $^*$ This price appears to be an  $\underline{\text{outlier}}$  and was excluded

## **Public Record Data**

This information is compiled from various public sources and has not been verified by Rentometer. We do not have the ability to change this information.

Vitals		Property Size	
Bedrooms	0	Building Area	0 ft²
Baths	0	Lot Area	0.0620 acres
Year Built		Lot Dimensions	90.0×30.0
Property Use Group	Vacant Land		
Tax Information		Deed Information	
Year Assessed	2023	Mortgage Amount	\$0
Assessed Value	\$5,900	Mortgage Date	2021-07-16
Tax Fiscal Year	2023	Lender Name	
Tax Rate Area	101:INDPLS CITY		
Tax Billed Amount	\$163.66		
Sale Information		Other Information	
Assessor Last Sale Date	2021-08-17	Roof Material	Unknown
Assessor Last Sale Amount	\$0	HVAC Cooling Detail	Unknown
Deed Last Sale Date	2021-08-18	HVAC Heating Detail	Unknown
Deed Last Sale Amount	\$80,000	HVAC Heating Fuel	Unknown

The research and data included in this report is aggregated from a variety of sources and many are third parties that are not affiliated with Rentometer, Inc. The information is believed to be accurate, but Rentometer, Inc. does not provide a warranty of any kind, either expressed or implied.

Copyright ©2024 Rentometer, Inc.