



PROPERTY DESCRIPTION

- Shovel Ready Site at 78,000 cars per day intersection.
- Excellent traffic counts 7 days per week
- Located between Family Dollar and Aldi stores that both produce near the top of their respective regions.
- C-5 zoning with all needed variances in place
- Storm Water drainage system and plan already in place
- Sanitary Sewer connection already made
- Right of Way Pavement already in place
- Some on-site asphalt already in place
- 40' Pylon Sign already in place at corner of development with space reserved for buyer of this parcel
- No Median to cross on Madison Easy In, Easy Out for northbound and southbound Madison Avenue traffic with choice of two entries.
- 5 total entry/exits already in place on the development
- Excellent Line of site at any corner of intersection enabled by Aldi building setback

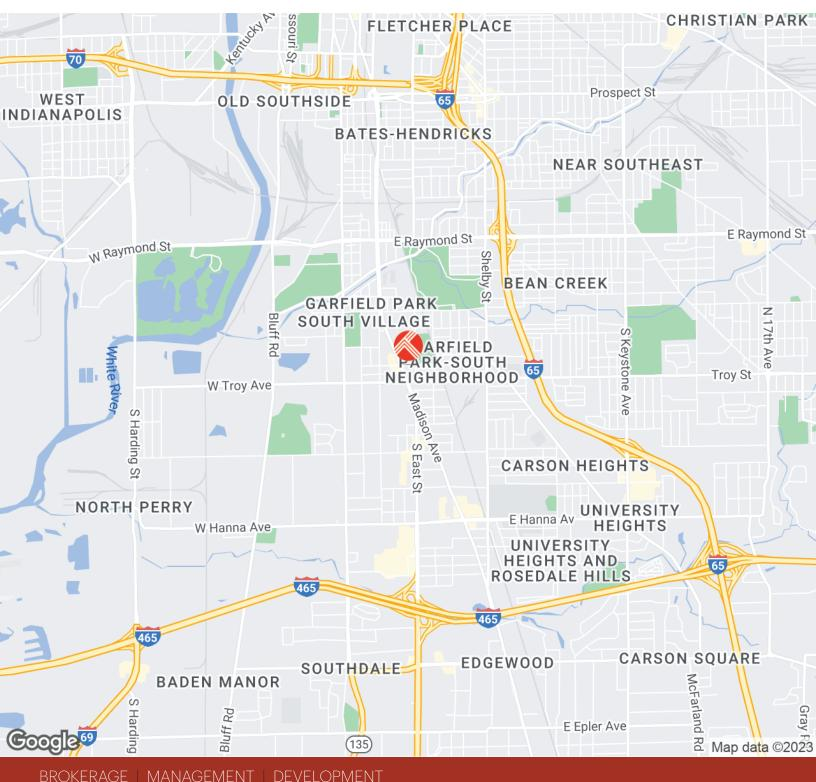
OFFERING SUMMARY

Sale Price:			Contact Broker
Lot Size:			0.78 Acres
DEMOGRAPHICS	1 MILE	3 MILES	5 MILES
Total Households	4,219	32,723	99,183
Total Population	8,005	70,436	211,069
Average HH Income	\$42,906	\$46,049	\$52,141

BROKERAGE | MANAGEMENT | DEVELOPMENT



Regional Map








BROKERAGE MANAGEMENT DEVELOPMENT










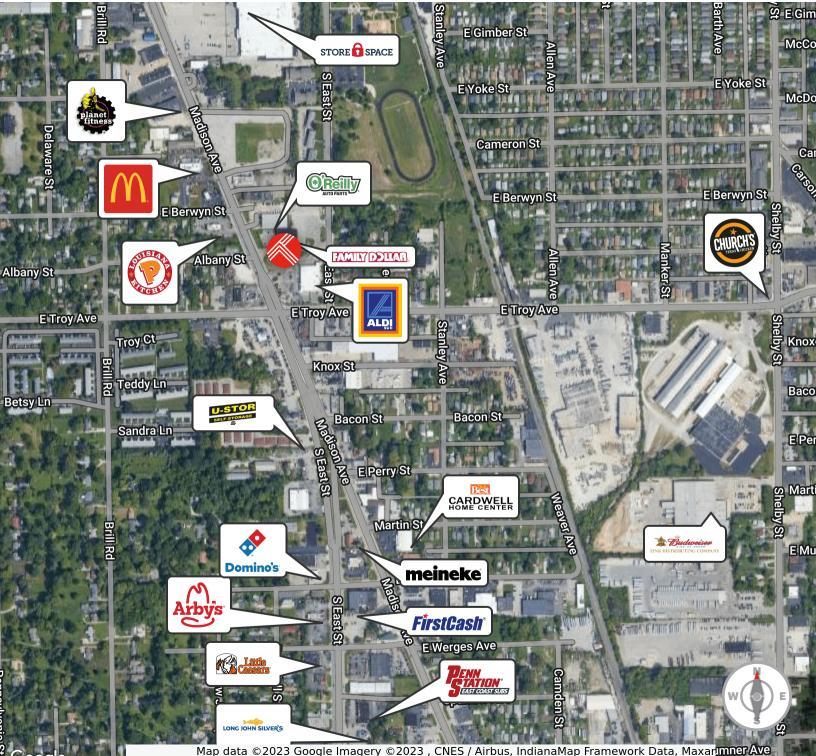




BROKERAGE | MANAGEMENT | DEVELOPMENT



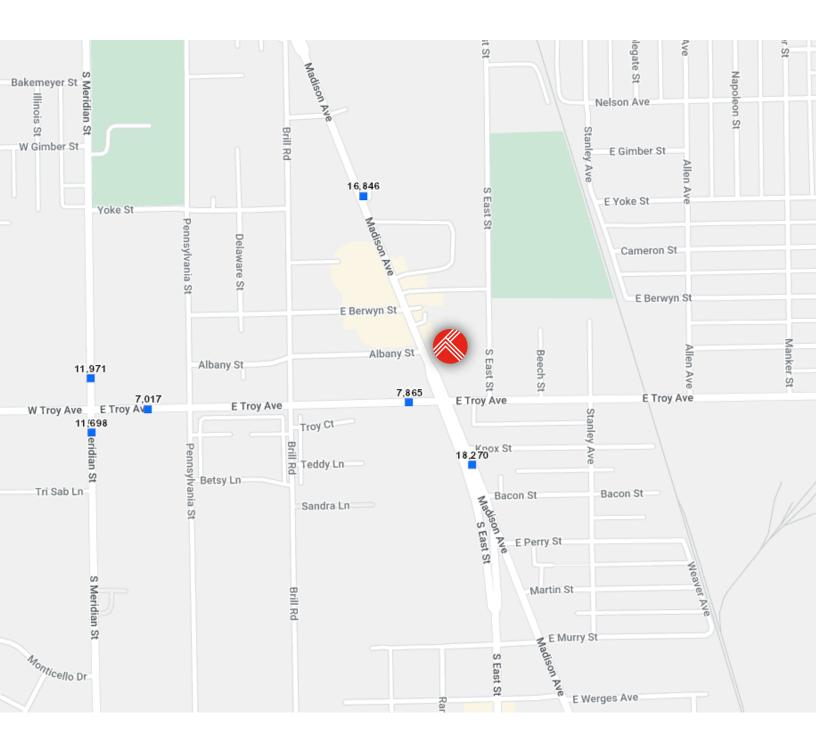
Area Retailers



BROKERAGE | MANAGEMENT | DEVELOPMENT



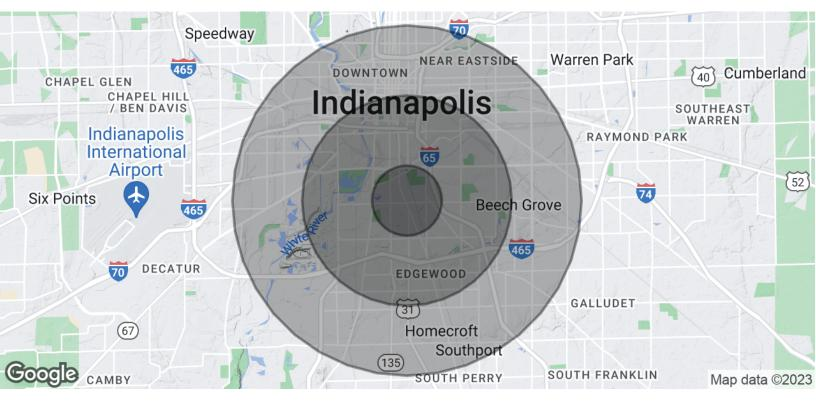
Traffic Counts



BROKERAGE MANAGEMENT DEVELOPMENT



Demographics



POPULATION	1 MILE	3 MILES	5 MILES
Total Population	8,005	70,436	211,069
Average Age	34.4	34.3	34.7
Average Age (Male)	33.8	33.7	33.7
Average Age (Female)	35.5	35.5	35.9
HOUSEHOLDS & INCOME	1 MILE	3 MILES	5 MILES
Total Households	4,219	32,723	99,183
# of Persons per HH	1.9	2.2	2.1
Average HH Income	\$42,906	\$46,049	\$52,141
Average House Value	\$103,600	\$117,664	\$148,975

* Demographic data derived from 2020 ACS - US Census

BROKERAGE MANAGEMENT DEVELOPMENT