
35100-35350 E. MICHIGAN AVE. WAYNE, MICHIGAN

OFFICE FOR LEASE 976 - 5,924 Square Feet



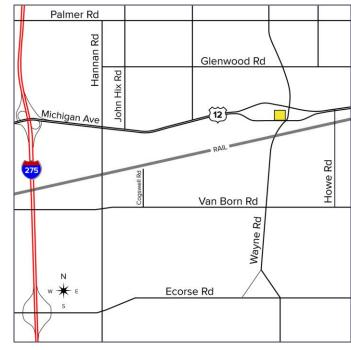
DOWNTOWN WAYNE



PROPERTY FEATURES

- 976 5,924 square feet available
- 23,264 square foot; 4-building complex
- Nice campus like setting in downtown Wayne
- High visibility location with Michigan Ave. frontage
- Spaces available:
 - -35160 E. Michigan Ave.: 976 5,924 SF

• Lease Rate: \$12.00/sf NNN



For more information, please contact:

JASON STOUGH (248) 948 4180

CHRISTOPHER CALVANO (248) 359 0610 jstough@signatureassociates.com ccalvano@signatureassociates.com SIGNATURE ASSOCIATES

One Towne Square, Suite 1200 Southfield, MI 48076 www.signatureassociates.com

Site Plan



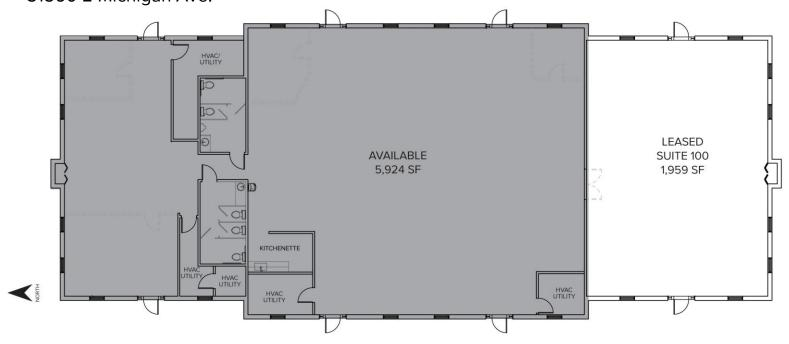
For more information, please contact:

JASON STOUGH (248) 948 4180 jstough@signatureassociates.com ccalvano@signatureassociates.com

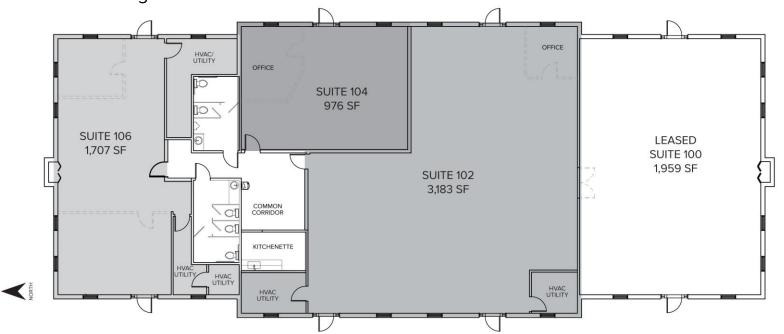
CHRISTOPHER CALVANO (248) 359 0610

SIGNATURE ASSOCIATES

One Towne Square, Suite 1200 Southfield, MI 48076 www.signatureassociates.com Floor Plan - Current 31560 E Michigan Ave.



Floor Plan - Proposed 31560 E Michigan Ave.



For more information, please contact:

JASON STOUGH (248) 948 4180

CHRISTOPHER CALVANO (248) 359 0610 jstough@signatureassociates.com ccalvano@signatureassociates.com

SIGNATURE ASSOCIATES One Towne Square, Suite 1200

Southfield, MI 48076 www.signatureassociates.com

35100-35350 E. Michigan Avenue - Wayne, Michigan Office For Lease

976 -5,924 **Square Feet AVAILABLE**

Aerial

