



JOE EDGE, SIOR, CCIM

# **Property Summary**



### **PROPERTY DESCRIPTION**

One retail space unit is available on the front right end cap. The space is ideal for general retail use. Area has very high traffic counts and is stable. Lease are all modified gross with \$100 per month cam fee which includes garbage, water and landscaping.

### **LOCATION DESCRIPTION**

Located just outside of downtown Columbia (approximately 15 minutes away) in Richland County, South Carolina, the property is close to Interstate 26 and 20 as well as well as St Andrews Road. Columbia's central location on the eastern coast at the intersection of three major interstates (I-26, I-77, and I-20) and proximity to the Port of Charleston have positioned the metro well to attract industrial users.



### **OFFERING SUMMARY**

Lease Rate:	\$14.00 SF/yr (MG)
Available SF:	1,035 SF
Lot Size:	2.58 Acres
Building Size:	17,889 SF

DEMOGRAPHICS	1 MILE	3 MILES	5 MILES
Total Households	4,420	23,261	50,768
Total Population	9,665	51,014	108,989
Average HH Income	\$38,915	\$53,031	\$58,670



### **JOE EDGE, SIOR, CCIM**

# Retailer Map





JOE EDGE, SIOR, CCIM

# Lease Spaces



### **LEASE INFORMATION**

Lease Type:	MG	Lease Term:	Negotiable
Total Space:	1,035 SF	Lease Rate:	\$14.00 SF/yr

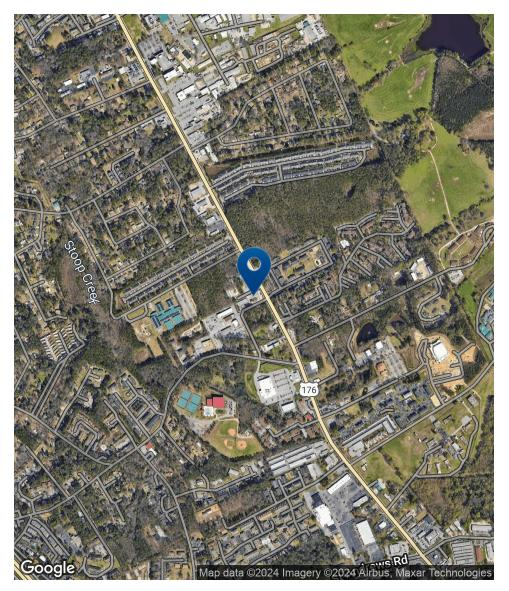
# **AVAILABLE SPACES**

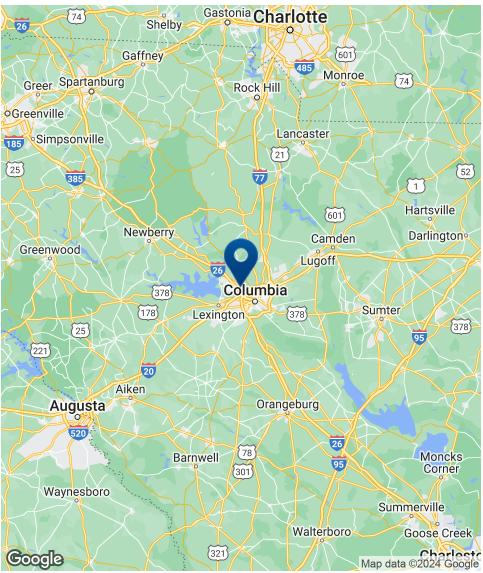
SUITE	TENANT	SIZE (SF)	LEASE TYPE	LEASE RATE
Suite A Retail	Available	1,035 SF	Modified Gross	\$14.00 SF/yr



# JOE EDGE, SIOR, CCIM

# **Location Map**







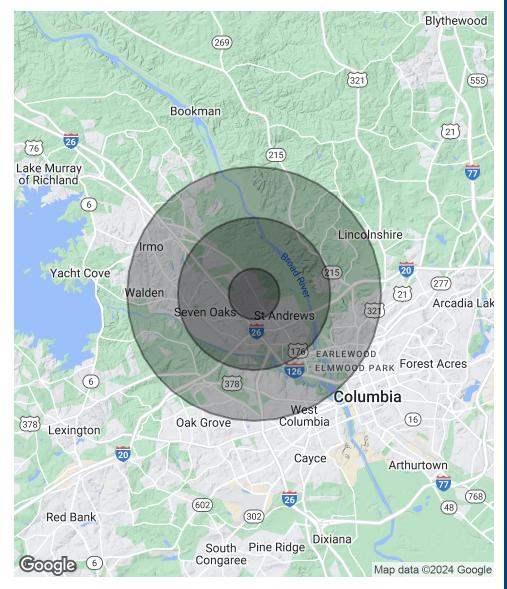
## JOE EDGE, SIOR, CCIM

# Demographics Map & Report

POPULATION	1 MILE	3 MILES	5 MILES
Total Population	9,665	51,014	108,989
Average Age	29.9	35.3	37.3
Average Age (Male)	30.0	33.6	35.4
Average Age (Female)	30.5	36.7	38.8

HOUSEHOLDS & INCOME	1 MILE	3 MILES	5 MILES
Total Households	4,420	23,261	50,768
# of Persons per HH	2.2	2.2	2.1
Average HH Income	\$38,915	\$53,031	\$58,670
Average House Value	\$88,236	\$111,271	\$134,004

<sup>\*</sup> Demographic data derived from 2020 ACS - US Census





### **JOE EDGE, SIOR, CCIM**

# **Advisor Bio 1**



**JOE EDGE, SIOR, CCIM** 

President & Broker

jedge@shermanandhemstreet.com

**Direct:** 706.288.1077 | **Cell:** 706.627.2789

#### PROFESSIONAL BACKGROUND

Joe Edge has been a licensed real estate broker for sixteen years. After four years of serving in the Marine Corps, Joe started his career in real estate shortly thereafter acquiring the then 90-year-old firm Sherman & Hemstreet, Augusta, GA's largest commercial real estate firm in 2006. Currently, S&H is the largest CRE firm in the Augusta, GA region and provides commercial real estate services for all of the southeastern United States. In addition to the Augusta, GA region, Joe is licensed and personally handles all transactions in Georgia, Alabama, South Carolina, and North Carolina.

Joe has also grown S&H into one of the nation's leading property management firms. Currently managing over 6,500 units consisting of apartments, single family rentals, and manufacturing housing communities. S&H also acts as an asset manager for over ten million square feet of office, industrial and retail space.

Currently, Joe holds both the CCIM and SIOR designations and is a CPM (Certified Property Manager) candidate. The CCIM is the highest designation an investment sales broker can obtain. The SIOR designation is the most prestigious designation any office or industrial broker can receive requiring a very high commission threshold. Several S&H agents hold these designations. To learn more about these designations go to www.ccim.com or www.sior.com.

### **MEMBERSHIPS**

Certified Commercial Investment Member (CCIM) Society of Industrial and Office Realtors (SIOR)

**Sherman & Hemstreet Real Estate Company** 

4316 Washington Road Evans, GA 30809 706.722.8334



JOE EDGE, SIOR, CCIM