# 29101-29501 JOHN R ROAD MADISON HEIGHTS, MICHIGAN

RETAIL FOR SUBLEASE 300 – 10,647 Square Feet Available



## **MADISON CENTER**



#### **PROPERTY FEATURES**

- 300 10,647 square feet available
- Join BJ's Wholesale and Kim Nhung Superfood in this prime retail corner
- Zoned B-2
- 518 parking spaces
- 18' clear height
- Easy access to I-75 and I-696



For more information, please contact:

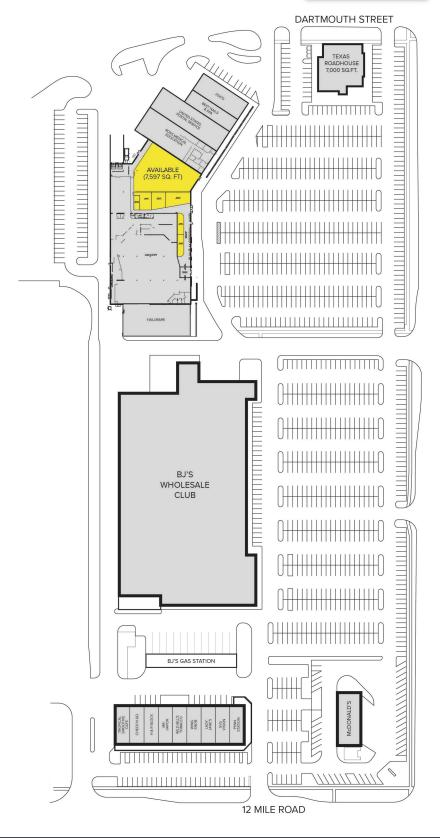
PETER VANDERKAAY (248) 359 3837 pvanderkaay@signatureassociates.com PAUL SAAD (248) 359 0652 psaad@signatureassociates.com SIGNATURE ASSOCIATES

One Towne Square, Suite 1200 Southfield, MI 48076 www.signatureassociates.com

### Retail For Sublease

#### Site Plan

AVAILABILITY		
SUITE	TOTAL SF	RATE
А	485	\$19.00 MG
В	485	\$19.00 MG
С	1,150	\$19.00 MG
D	800	\$17.00 MG
E	800	\$15.00 MG
F	300	\$15.00 MG
G	7,597	\$15.00 NNN



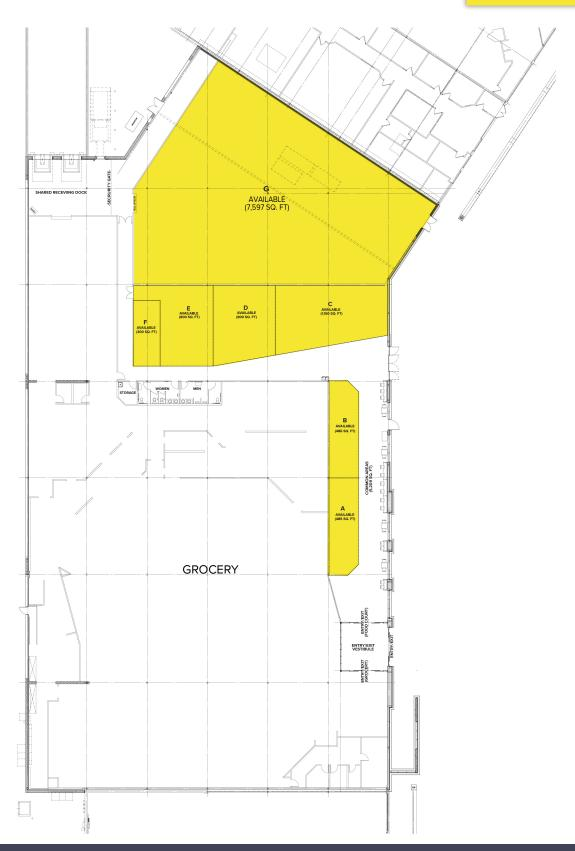


For more information, please contact:

PETER VANDERKAAY (248) 359 3837 pvanderkaay@signatureassociates.com PAUL SAAD (248) 359 0652 psaad@signatureassociates.com SIGNATURE ASSOCIATES

One Towne Square, Suite 1200 Southfield, MI 48076 www.signatureassociates.com Retail For Sublease

#### Floor Plan





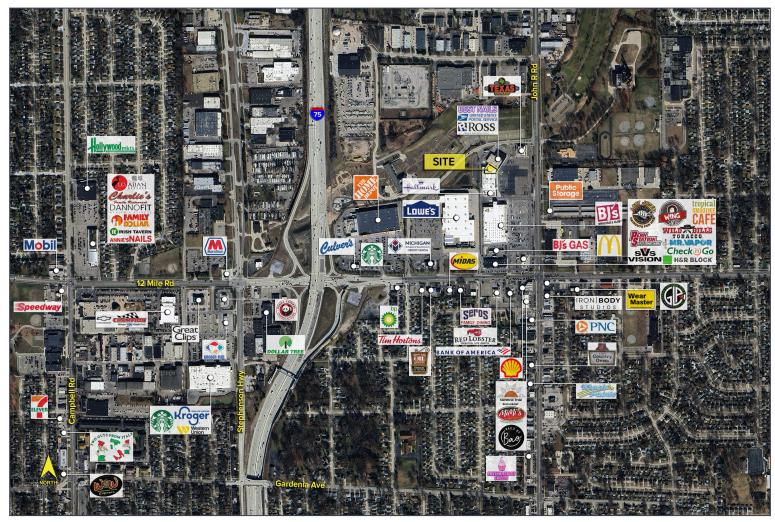
For more information, please contact:

PETER VANDERKAAY (248) 359 3837 pvanderkaay@signatureassociates.com PAUL SAAD (248) 359 0652 psaad@signatureassociates.com SIGNATURE ASSOCIATES One Towne Square, Suite 1200 Southfield, MI 48076 www.signatureassociates.com Retail For Sublease



DEMOGRAPHICS		
	POPULATION	MED. HH INCOME
1 MILE	13,733	\$79,380
3 MILE	121,938	\$85,686
5 MILE	327,228	\$85,922

TRAFFIC COUNTS (TWO-WAY)		
32,402	12 Mile Rd. E of John R Rd.	
31,039	12 Mile Rd. W of John R Rd.	
33,368	John R Rd. N of 12 Mile Rd.	
33,075	John R Rd. S of 12 Mile Rd.	



For more information, please contact:

PETER VANDERKAAY (248) 359 3837 pvanderkaay@signatureassociates.com

PAUL SAAD (248) 359 0652 psaad@signatureassociates.com SIGNATURE ASSOCIATES

One Towne Square, Suite 1200 Southfield, MI 48076 www.signatureassociates.com