

NWC TELEGRAPH RD & ELIZABETH LAKE RD WATERFORD, MICHIGAN

920,000 SF WAREHOUSE / DISTRIBUTION / BUILD-TO-SUIT

70 *ACRES* 58.21 Industrial 11.74 Commercial **4,000** SF RETAIL COMMERCIAL BUILDING



OPPORTUNITY:

- Large scale custom sites and buildings
- Create your unique company environment
- Heavy power and infrastructure in place

- 10-Year Tax Abatement
- Opportunity Zone
- Located in the center of Oakland County
- Zoned for business uses including commercial, industrial, hi-tech, retail, office, hotel and call center

For more information, please contact:

STEVE GORDON

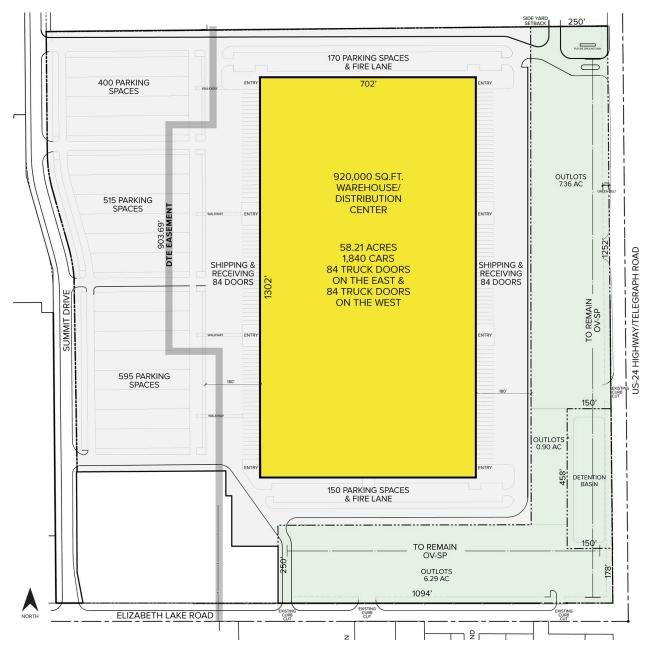
(248) 948 0101 | sgordon@signatureassociates.com





NWC TELEGRAPH RD & ELIZABETH LAKE RD WATERFORD, MICHIGAN

CONCEPTUAL SITE PLAN



For more information, please contact:

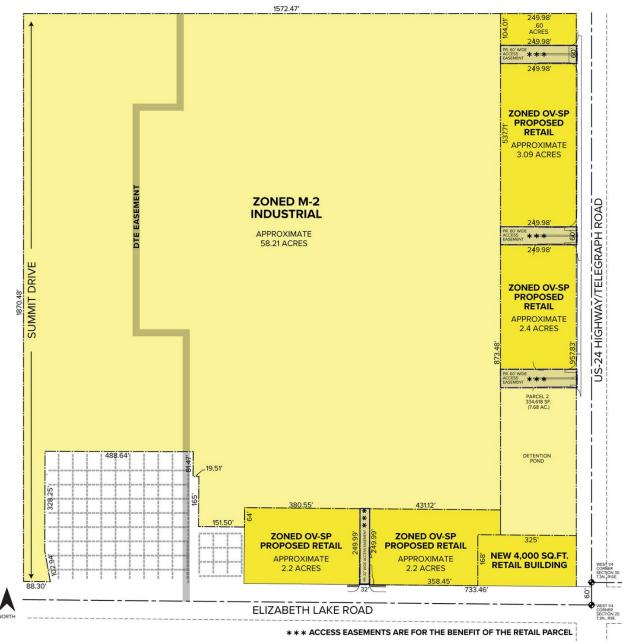
STEVE GORDON (248) 948 0101 | sgordon@signatureassociates.com





NWC TELEGRAPH RD & ELIZABETH LAKE RD WATERFORD, MICHIGAN

SITE PLAN



For more information, please contact:

STEVE GORDON (248) 948 0101 | sgordon@signatureassociates.com





NWC TELEGRAPH RD & ELIZABETH LAKE RD WATERFORD, MICHIGAN

4,000 SF RETAIL COMMERCIAL SPACE



RETAIL OPPORTUNITY:

- 4,000 sq. ft. available
- New construction
- Ample parking
- Heavily trafficked corner
- In the Summit Place Overlay Zoning District
- Immediate occupancy



For more information, please contact:

(248) 948 0101 | sgordon@signatureassociates.com





WATERFORD, MICHIGAN

SITE AERIAL



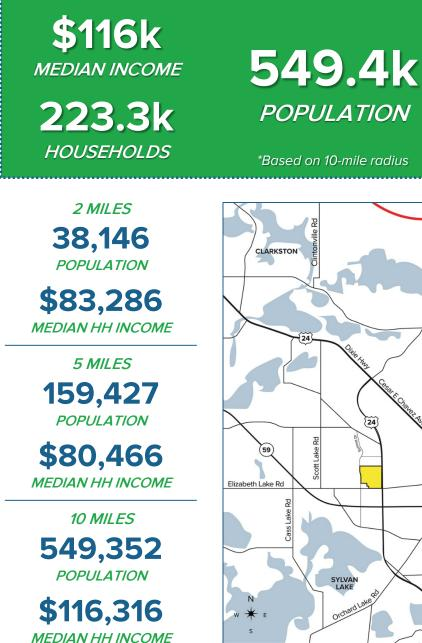
For more information, please contact:

STEVE GORDON (248) 948 0101 | sgordon@signatureassociates.com



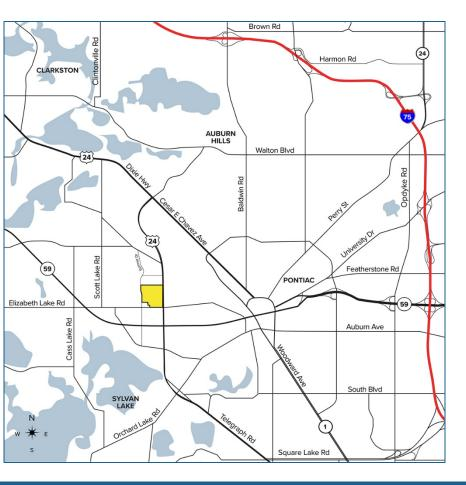


NWC TELEGRAPH RD & ELIZABETH LAKE RD WATERFORD, MICHIGAN



27k BUSINESSES 336.3k

EMPLOYEES



For more information, please contact:

STEVE GORDON (248) 948 0101 | sgordon@signatureassociates.com

