



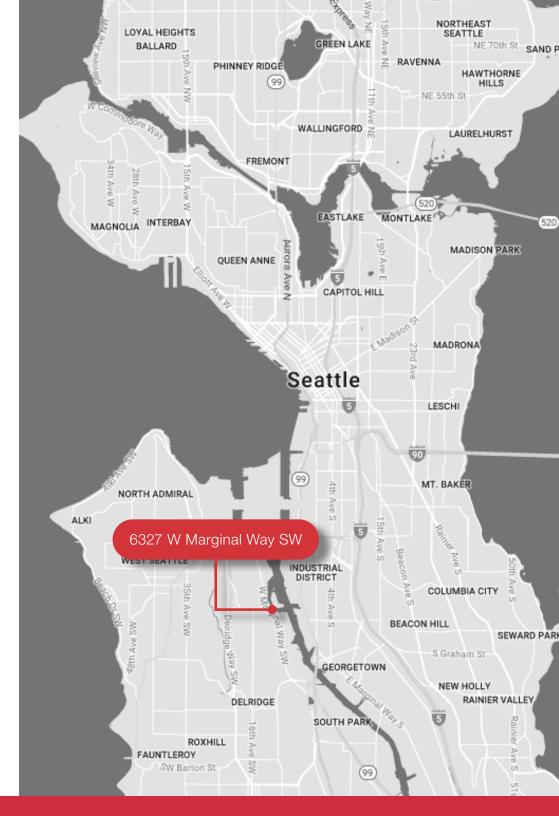
Property Highlights


- 27,000 SF (7,000 SF Office)
 - » 4 Floors of Office
 - » 2 Floors of Warehouse
- 3-Phase Heavy Power
 - » 600 Amps of 208 Volt 3-Phase Power in Upper Warehouse (Buyer to Verify with Licensed Electrician)
 - » 200 Amps of 208 Volt 3-Phase Power in Lower Warehouse (Buyer to Verify with Licensed Electrician)
- 4 Roll-Up Doors
 - » 3 Grade-Level Roll-Up Doors to Upper Warehouse
 - » 2 Loading Docks and 1 Roll-Up Door to Downstairs Warehouse
- 15' Ceilings
- 20-Foot Column Spacing in Warehouse
- Fully Sprinklered
- 9 Restrooms
- Heavily Constructed Building
- Concrete Floors and Ceiling with Ability to Add Additional Floors on Top of Existing Structure
- History Originally Built by a European Wine Importer; Part of Seattle's Music History as Home to NAF Studios in the '90s; Home to a Printing Company for Most of the Last 20 Years.

Property Overview

LOCATION	6327 West Marginal Way SW Seattle, WA
BUILDING AREA	27,000 SF (7,000 SF office)
LAND AREA	1.18 Acres
YEAR BUILT	1981
PARCEL NUMBER	302404-9005
LOADING	DH / GL
ZONING	MML U/85









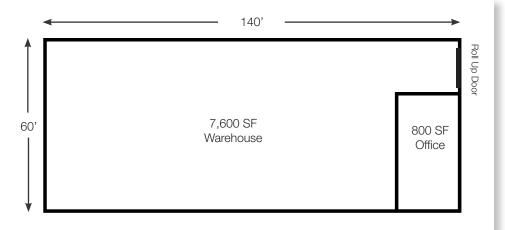




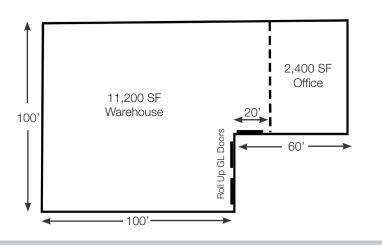


Floor Plans

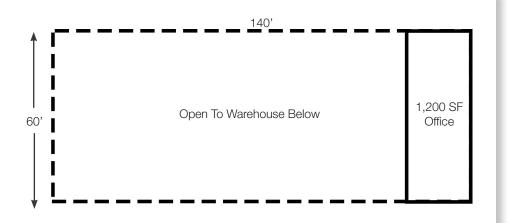
FIRST FLOOR



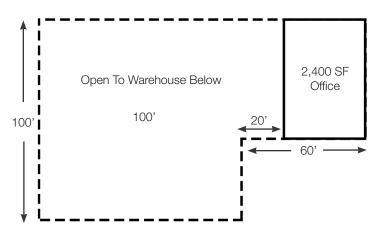
THIRD FLOOR



SECOND FLOOR



FOURTH FLOOR



*Not to any scale



