# 425 Franklin Ave Hartford, CT 06114



# Call For Availability

## 45,000 SF Mixed Use Building

\*Property information comes from various sources and may not always be accurate. No representation or warranty is made as to the accuracy of this information. You should verify any information that is important to your buying or selling decision.

## **PROPERTY HIGHLIGHTS**

425 Franklin Ave provides virtually limitless possibilities and potential opportunities to grow and expand your business:

- 1.42 acre lot with gross building size of 45,000 SF
- Daily Traffic counts of 8,665
- MS-2 Zone
- Easy access to major highways, public transportation, & airports
- Medical office space

- Newly renovated
- Exterior accent lighting
- Entire property fenced & gated
- Ample Parking
- Built out playground and classrooms for separated secure school
- Population of 26,000+

## For More Information, call:



**AMIN SHEIKH** 

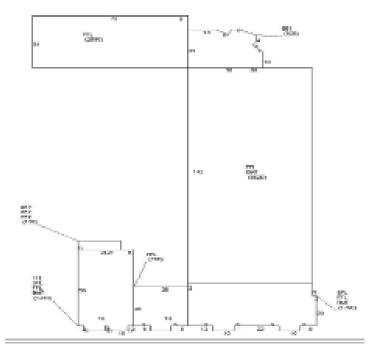
203-927-9056 (CELL)

AMIN.SHEIKHENTERPRISES@GMAIL.COM

## **PROPERTY FACTS**

Building Type OFFICE LO RI	Frame Steel
Living Units	House Color
Primary Exterior Siding Brick	Grade Average +
Second Exterior Siding	Story Height Three Stor
Roof Structure FLAT	Year Built 1900
Roof Cover Membrane	Foundation Concrete
Condominiu	m Information
Condo Complex Name N/A	Unit Number N/A
Unit Location N/A	Unit Ownership 0%

Primary Interior Walls DRYWALL	Electric TYPICAL
Second Interior Walls 0	Insulation TYPICAL
Primary Floor Cover COMBINATION	Heat Fuel Gas
Second Floor Cover N/A	Heat Type Warm Air
Basement Floor COMBINATION	Fireplaces 0
# Basement Garages 0	Full Baths 0
Wood Stove Flues 0	Additional Full Bath 0
Solar Hot Water No	3/4 Bath 0
Central Vacuum No	Additional 3/4 Bath 0
Common Wall 0	1/2 Bath 0
Percent Sprinkled 100%	Additional 1/2 Bath 0
Heating Systems 1	Kitchens 0
Percent Heated 100%	Additional Kitchens 0
Air Conditioned 95%	Other Fixtures 0



## **ADDITIONAL PHOTOS**





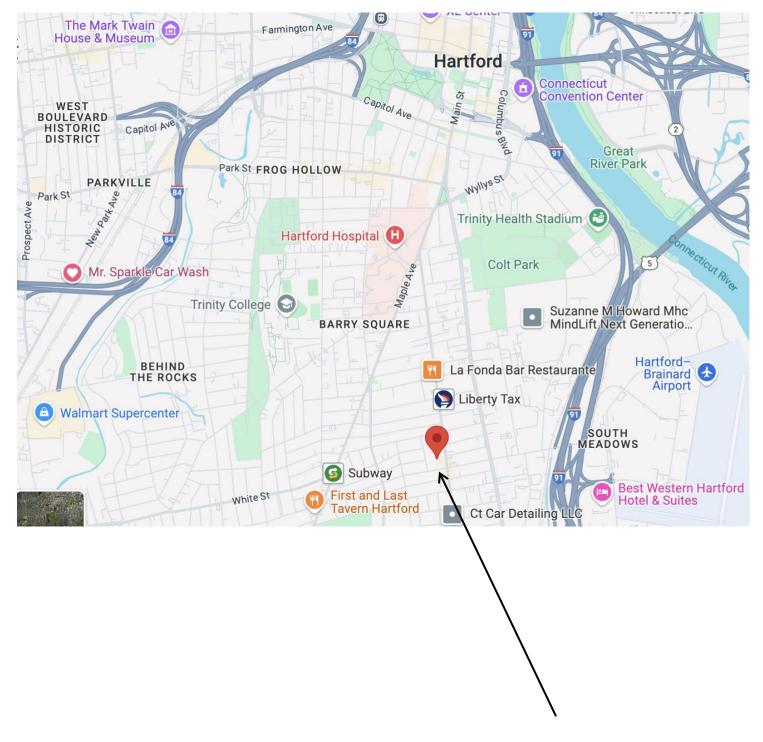




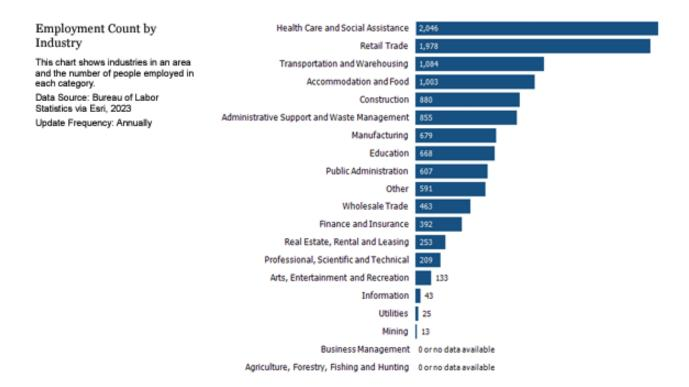




### **AREA MAP**



### **TRADE AREA INFORMATION**



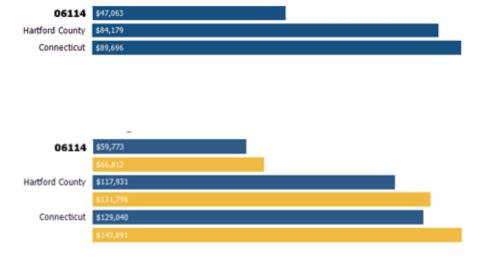
#### Average Disposable Income

This chart shows the average disposable income in an area, compared with other geographies. Data Source: U.S. Census American Community Survey via Esri, 2023 Update Frequency: Annually

#### Average Household Income

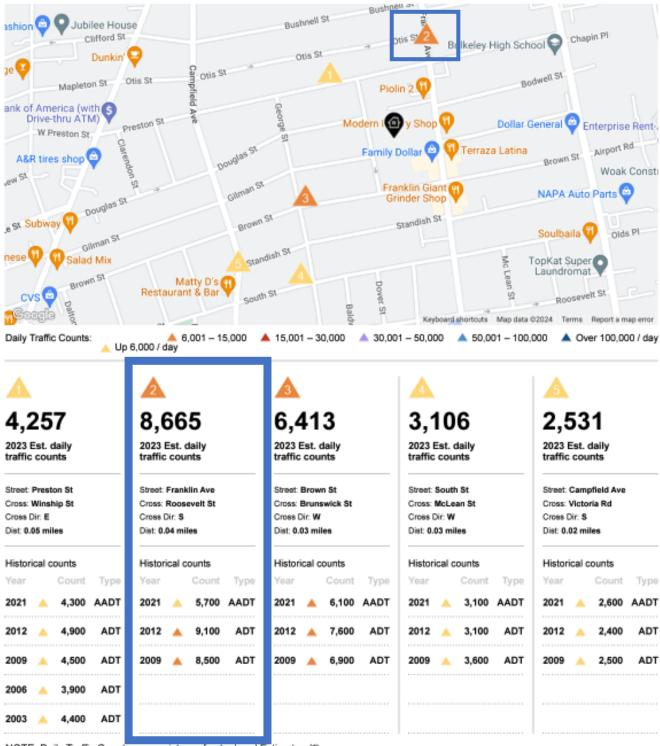
This chart shows the average household income in an area, compared with other geographies. Data Source: U.S. Census American Community Survey via Esri, 2023 Update Frequency: Annually





6

#### **TRAFFIC COUNTS**



NOTE: Daily Traffic Counts are a mixture of actual and Estimates (\*)