The Marketplace at Santee

MISSION GORGE RD & CARLTON HILLS BLVD, SANTEE, CA

2,995 SF END CAP SPACE AVAILABLE FOR LEASE










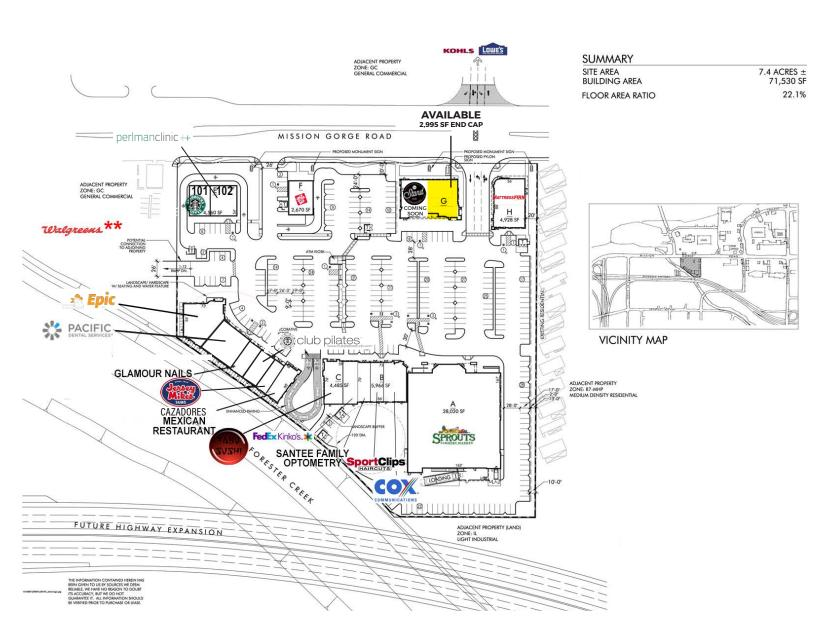
PORPERTY HIGHLIGHTS

- The site is located on heavily trafficked Mission Gorge Road. Traffic counts on Mission Gorge Road are approximately 57,515 cars per day.
- Lowe's/Kohl's are located directly across the street with a shared traffic signal.
- Strong demographics in the trade area consist of 100,000 people in a three-mile radius with a median household income of \$120,000 and a daytime population of nearly 99,000.
- · Walgreens is open next door with reciprocal access to Carlton Hills Blvd.
- Project was developed by Sudberry Properties, Inc., who has developed over 4 million square feet in San Diego
 County and is one of the premier developers in the County.
- Highway 52 extension from highway 125 to Highway 67 is now complete.

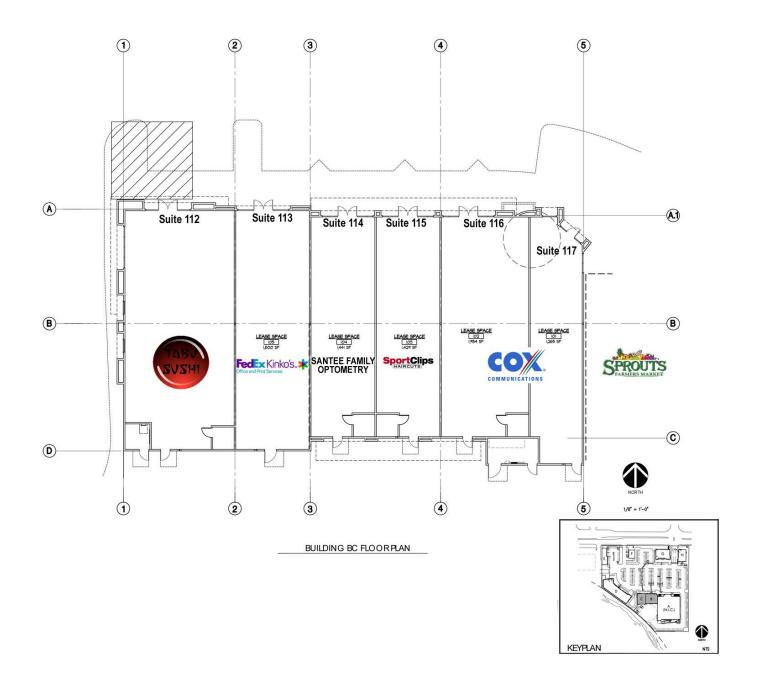




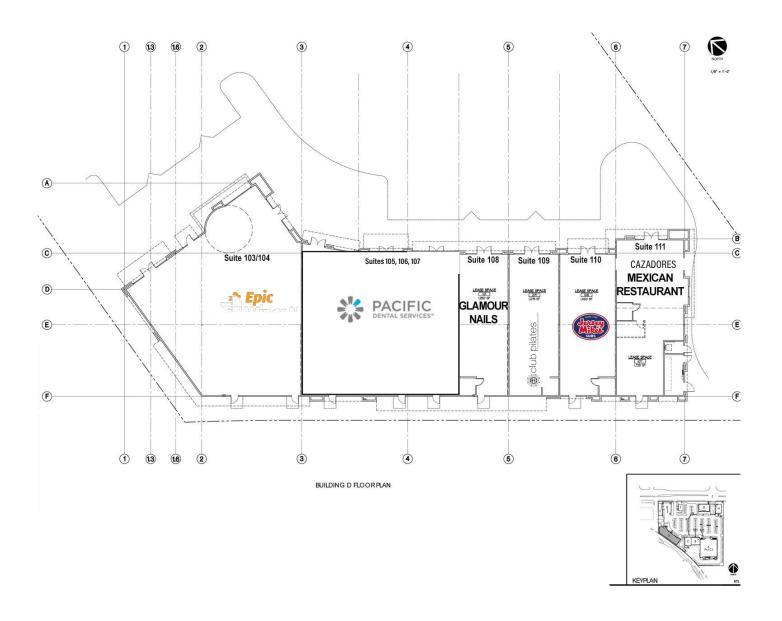




FLOOR PLAN- B & C



FLOOR PLAN- D



Expanded Demographic Profile

ESTIMATED 2023 • CALCULATED USING PROPORTIONAL BLOCK GROUPS

Mission Gorge Rd & Carlton Hills Blvd, Santee, California, 92071

POPULATION	1 mile	3 miles	5 miles
Total Population	12,569	95,343	274,603
Projected Population (2028)	12,506	94,933	272,553
housing			
Total Households	4,509	34,202	98,624
Projected Total Households (2028)	4,508	34,185	98,126
INCOME			
Median Household Income	\$99,600	\$100,250	\$82,865
Average Household Income	\$116,606	\$121,866	\$113,585
Per Capita Income	\$41,373	\$43,860	\$40,825
Median Disposable Income	\$78,333	\$79,245	\$67,230
Average Disposable Income	\$87,622	\$90,321	\$83,691
Ç DAYTIME DEMOS			
Total Daytime Population	18,312	95,136	245,439
Daytime Population Workers	11,663	47,104	103,985
Daytime Population Residents	6,649	48,032	141,454
TTT RACE & ETHNICITY			
White	8,174 6	5.04% 61,321 64.32%	167,506 61.00 %
Black or African American	317 2	•	14,085 5.13%
American Indian& Alaska Native Population	81 0	.64% 837 0.88%	2,699 0.98%
Asian Population	904 7	7.19% 5,755 6.04%	15,305 5.57%
Pacific Islander Population	78 0	.62% 544 0.57%	1,358 0.49%
Other Race Population	979 7	,	31,407 11.44%
Population of Two or More Races	2,035 1	•	42,244 15.38%
Hispanic Population	2,863 2	•	74,313 27.06%
Non-Hispanic Population	9,706 7	77.22% 72,233 75.76%	200,290 72.94%
EDUCATION			
Bachelor's Degree	2,017 2 2	2.77% 16,380 24.00%	44,234 22.95 %
Graduate/Professional Degree	970 10	7,195 10.54%	20,980 10.89%
AGE			
Median Ago	20.2	20.6	20 4
Median Age	39.2	39.6	38.4