

**Alan Shaw** | 770-955-2434 | Alan.Shaw@tscg.com

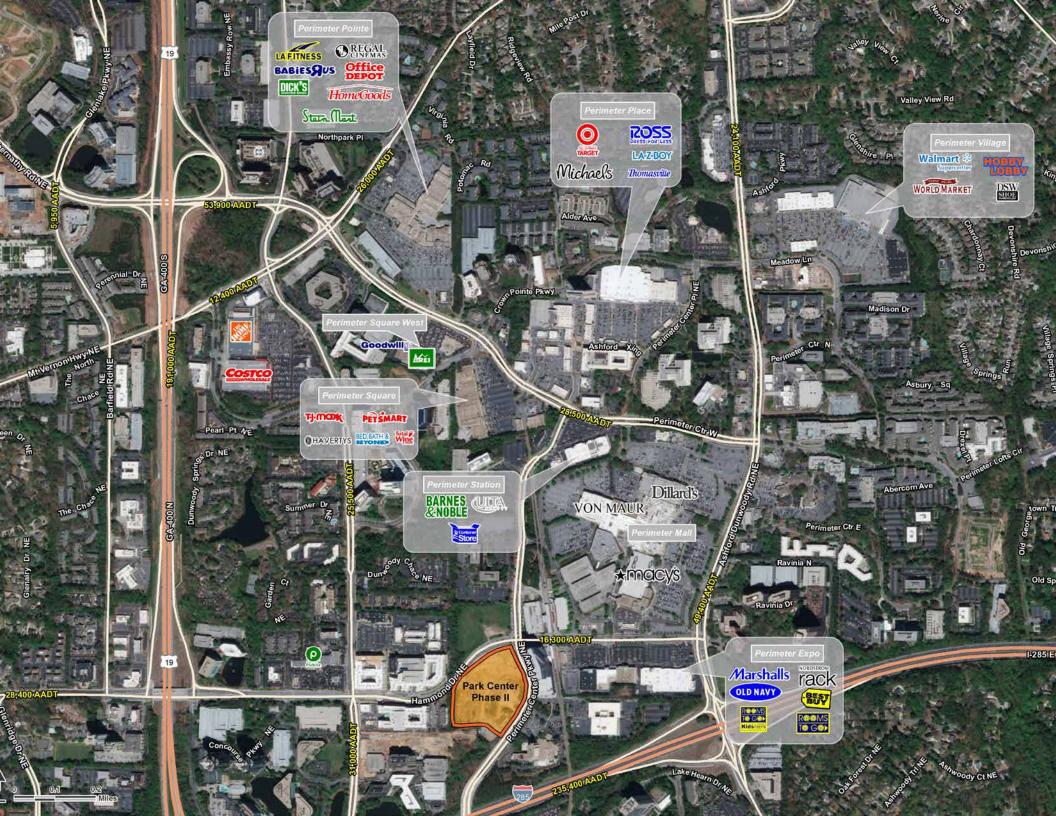
Drew Lewis | 770-955-2434 | Drew.Lewis@tscg.com



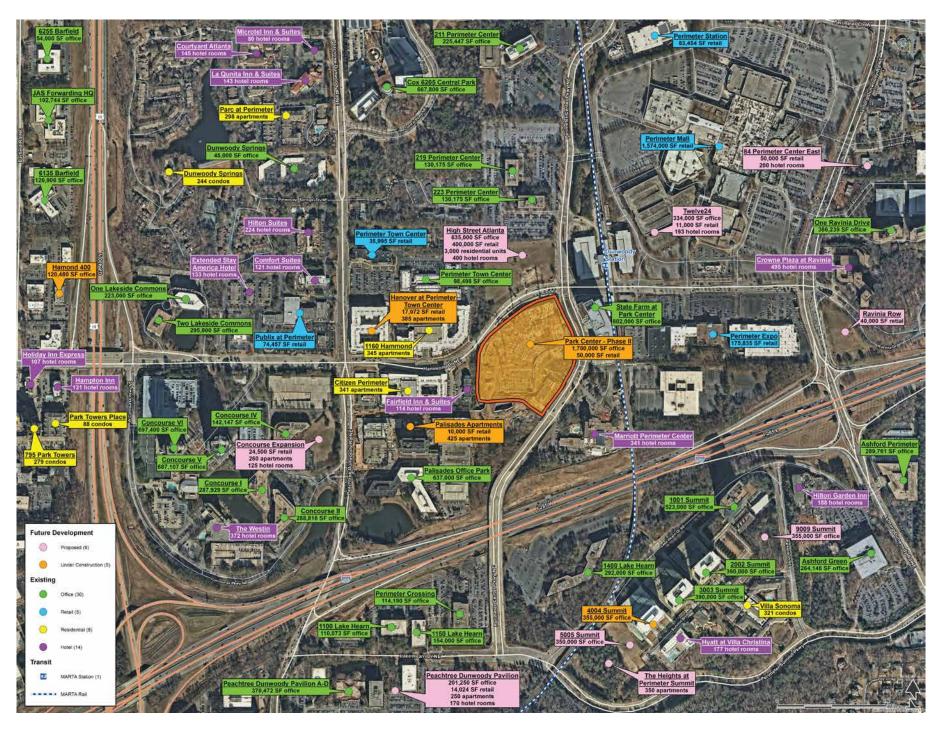


#### MARKET & PROPERTY HIGHLIGHTS

- Located at the intersection of Hammond Drive & Perimeter Center Parkway, with access to GA 400 and I-285 (460,000 AADT).
- Phase II of mixed-use development featuring over 50,000 SF retail/restaurants & 1,700,000 SF office with covered parking
- Central Perimeter boasts ± 5,500,000 SF Retail and ± 29,000,000 SF Office Space
- Home of State Farm Campus with over 8,000 employees on site
- Campus fronts Hammond Drive with direct connectivity to the Dunwoody MARTA station
- Site is pedestrian friendly & within walking distance to several nearby projects including
  Perimeter Mall, which has ± 1.6 million SF of high end retailers & restaurants
- Central Perimeter is home to many Fortune 500 companies including: Arby's, Cox Communications, Hewlett Packard, Mercedes Benz & UPS



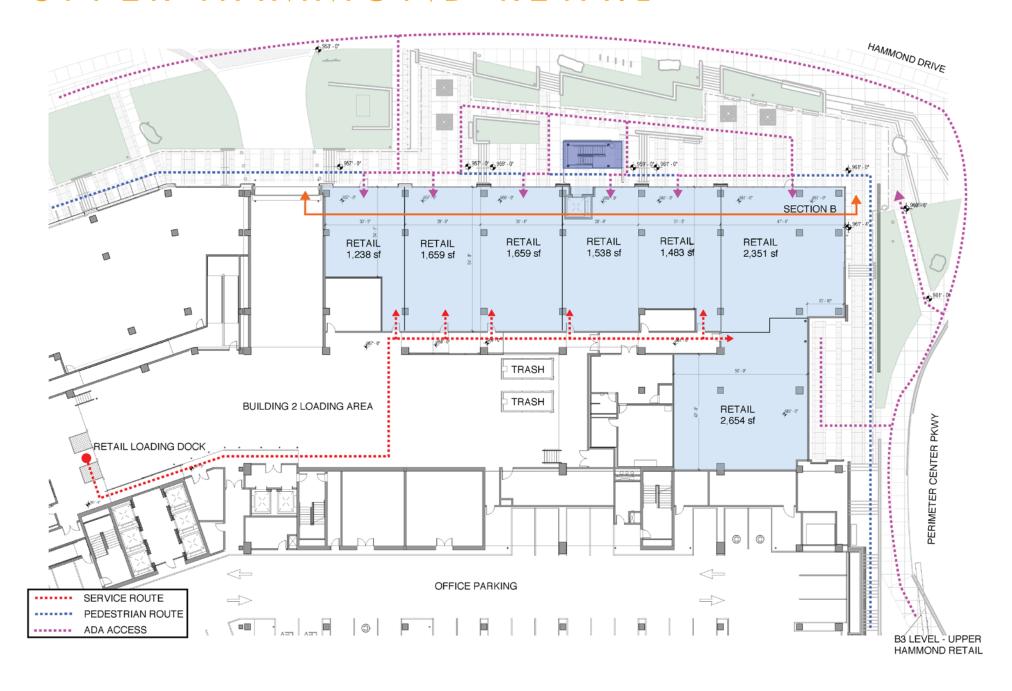
#### PERIMETER DEVELOPMENT



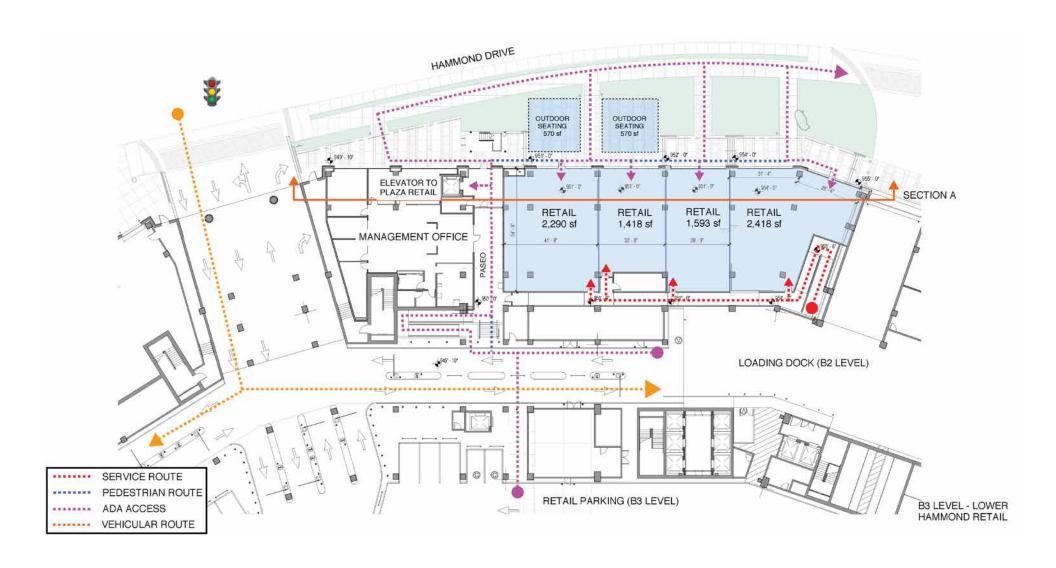





## UPPER HAMMOND RETAIL




# LOWER HAMMOND RETAIL



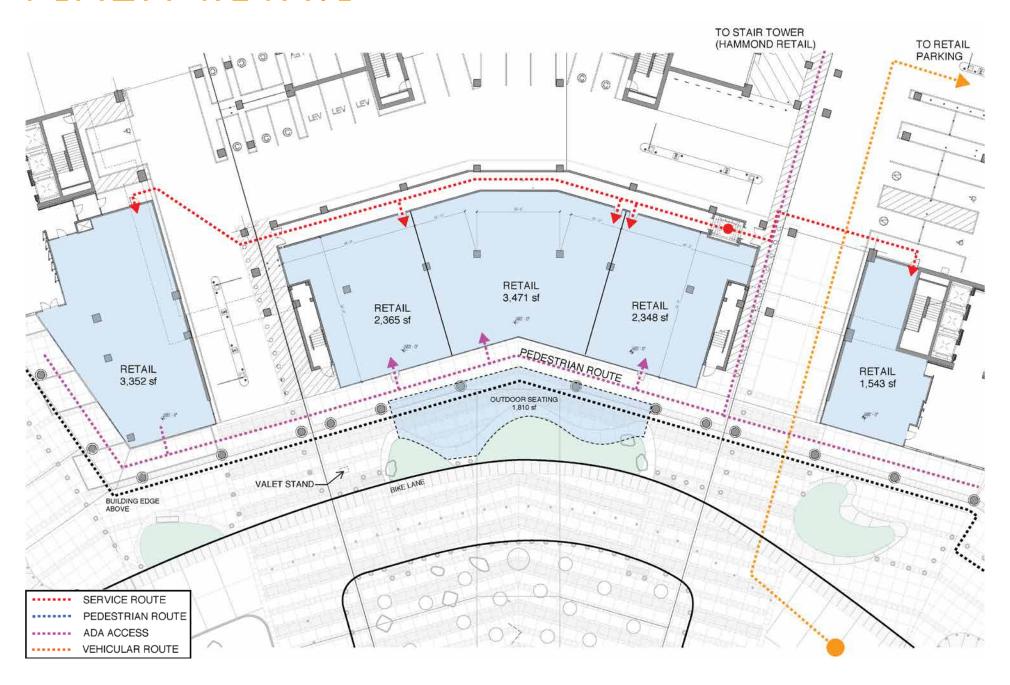
## UPPER HAMMOND RETAIL



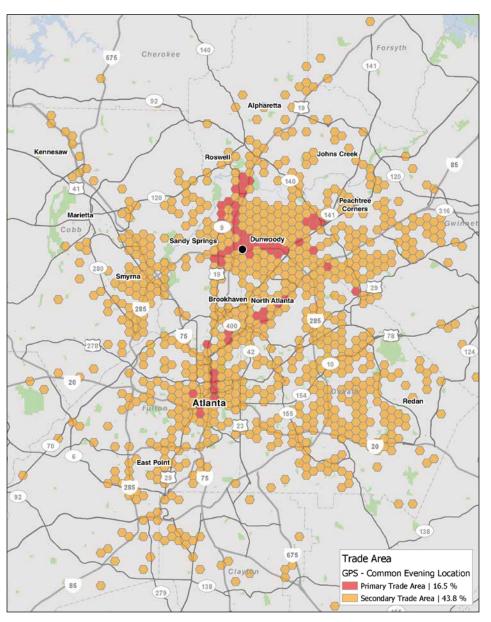
# LOWER HAMMOND RETAIL



# PLAZA RETAIL



# TRADE AREA



| Population  |         |           |
|---|---------|-----------|
| 2017 Total Population                                 |         | 1,375,685 |
| 2022 Total Population                                 |         | 1,461,136 |
| 2010 Total Population                                 |         | 1,252,097 |
| 2017 Group Quarters Population                        |         | 34,687    |
| 2010-2017 Population: Annual Growth Rate              |         | 1.31%     |
| 2017-2022 Population: Annual Growth Rate              |         | 1.21      |
| 2017 Male Population                                  |         | 677,734   |
| 2017 Female Population                                |         | 697,950   |
| 2017 Median Age                                       |         | 33.3      |
| Households  |         |           |
| 2017 Total Households                                 |         | 573,980   |
| 2022 Total Households                                 |         | 611,382   |
| 2017 Owner Occupied Housing Units                     |         | 223,920   |
| 2017 Median Home Value                                |         | \$221,507 |
| Population By Race                                    |         |           |
| 2017 White Population                                 | 526,769 | 38.29%    |
| 2017 Black/African American Population                | 588,720 | 42.79%    |
| 2017 American Indian/Alaska Native Population         | 5,361   | 0.39%     |
| 2017 Asian Population                                 | 111,941 | 8.14%     |
| 2017 Pacific Islander Population                      | 817     | 0.06%     |
| 2017 Other Race Population                            | 98,513  | 7.16%     |
| 2017 Hispanic Population                              | 210,295 | 15.29%    |
| Educational Attainment                                |         |           |
| 2017 Population Age 25+: Less than 9th Grade          | 46,392  | 5.12%     |
| 2017 Population Age 25+: 9-12th Grade/No Diploma      | 58,660  | 6.47%     |
| 2017 Population Age 25+: High School Diploma          | 153,030 | 16.89%    |
| 2017 Population Age 25+: GED/Alternative Credential   | 21,608  | 2.38%     |
| 2017 Population Age 25+: Some College/No Degree       | 161,896 | 17.87%    |
| 2017 Population Age 25+: Associate's Degree           | 62,270  | 6.87%     |
| 2017 Population Age 25+: Bachelor's Degree            | 244,310 | 26.96%    |
| 2017 Population Age 25+: Graduate/Professional Degree | 157,986 | 17.43%    |
| Income  |         |           |
| 2017 Average Household Income                         |         | \$79,494  |
| 2017 Median Household Income                          |         | \$52,378  |
| 2017 Per Capita Income                                |         | \$33,374  |
| Business  |         |           |
| 2017 Total (NAICS11-99) Businesses                    |         | 64,941    |
| 2017 Total (NAICS11-99) Employees                     |         | 941,383   |
| 2017 Total Daytime Population                         |         | 1,682,088 |
| 2017 Daytime Population: Workers                      |         | 1,021,726 |

660,362

PARK CENTER – PHASE II

2017 Daytime Population: Residents

