

1299-1386 LAMBERTON DRIVE, SILVER SPRING, MD 20902





OFFERING SUMMARY

Lease Rate: \$25.00 SF/yr

Available SF: 1,300 SF

Building Size: 105,076 SF

Zoning: NR-0.75

Traffic Count: 15,888

Total Population: 18,419

Median Income: \$91,431

Parking: 560

PROPERTY OVERVIEW

This neighborhood gem is conveniently located between University Blvd and Georgia Avenue, just minutes from I-495 & Rt 29, and Randolph Road. The Kemp Mill Center has a long standing presence in the Kemp Mill area, it draws families throughout Montgomery County with well-established local and national tenants that include restaurants, banks, and professional and medical office. The MVA/MDOT Express facility brings over 8,000 patrons a month to the center. The Center is also anchored by - CVS Pharmacy, Truist, Ben Yehuda Pizza, and a Local Independent Grocery Store.

AVAILABLE SPACES

SPACE LEASE RATE SIZE (SF)

1343 Lamberton Drive \$25.00 SF/yr 1,300 SF

FOR MORE INFORMATION, CONTACT

JIM HAMLIN

jhamlin@dricmc.com 301.649.5500







ADDITIONAL PHOTOS - 1299-1386 LAMBERTON DRIVE, SILVER SPRING, MD 20902





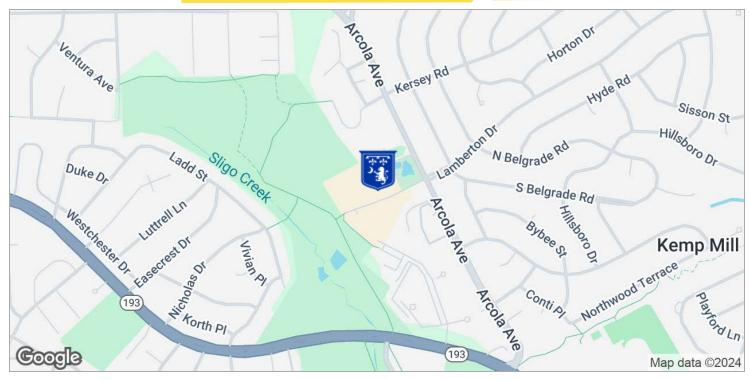


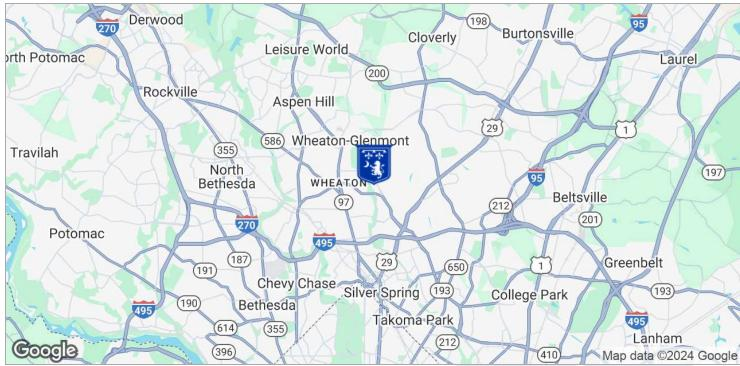
FOR MORE INFORMATION, CONTACT JIM HAMLIN jhamlin@dricmc.com 301.649.5500





LOCATION MAPS - 1299-1386 LAMBERTON DRIVE, SILVER SPRING, MD 20902





FOR MORE INFORMATION, CONTACT

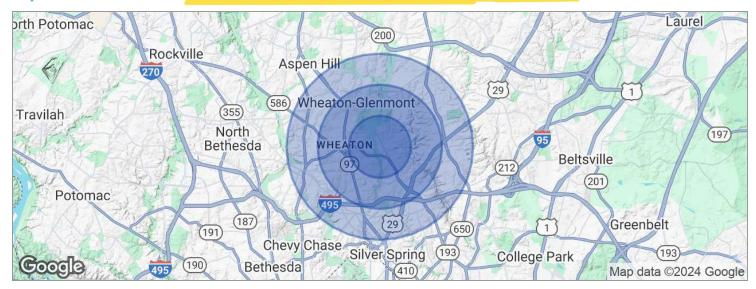
JIM HAMLIN

jhamlin@dricmc.com 301.649.5500





DEMOGRAPHICS MAP - 1299-1386 LAMBERTON DRIVE, SILVER SPRING, MD 20902



POPULATION	1 MILE	2 MILES	3 MILES
Total population	18,419	64,809	142,906
Median age	35.0	36.6	37.8
Median age (male)	34.4	35.6	36.4
Median age (Female)	35.8	37.7	39.3
HOUSEHOLDS & INCOME	1 MILE	2 MILES	3 MILES
HOUSEHOLDS & INCOME Total households	1 MILE 6,560	2 MILES 23,116	3 MILES 52,339
Total households	6,560	23,116	52,339

^{*} Demographic data derived from 2020 ACS - US Census

FOR MORE INFORMATION, CONTACT

JIM HAMLIN

jhamlin@dricmc.com 301.649.5500

