OFFICE WAREHOUSE SPACE FOR LEASE

1906 JOHANNA DR HOUSTON, TX 77055







SUITE A1 AVAILABLE (6500 SF)

SUITE A2 LEASED

SUMMARY

PROPERTY SUMMARY

LOCATED IN THE HEART OF SPRING BRANCH, THIS INDUSTRIAL PROPERTY CONSISTS OF TWO BUILDINGS TOTALING 21,000 SF ON 43,950 SF OF LAND.

SITUATED IN A HIGH DENSITY RESIDENTIAL & COMMERCIAL CORRIDOR WITH CONVENIENT ACCESS TO I-10, 610, AND HWY 290, ALL WITHIN A 2 MILE DRIVE.

THE PROPERTY HAS BEEN UPDATED TO A MODERN, CONTEMPORARY **DESIGN SUITABLE FOR BUSINESSES OF ALL TYPES.**

HIGHLIGHTS

A1 - 6,500 SF AVAILABLE FOR LEASE - APROX. 1,500 SF OF OFFICE - APROX. 5,000 SF OF WAREHOUSE

B1 - 3,400 SF AVAILABLE FOR LEASE



FULLY FENCED AND GATED



NEWLY RENOVATED WITH A MODERN CLEAN DESIGN



NO FLOOD PLAIN



RETAIL AND RESTAURANTS WITHIN A SHORT DRIVE



HEAVY POWER 3-PHASE AVAILABLE

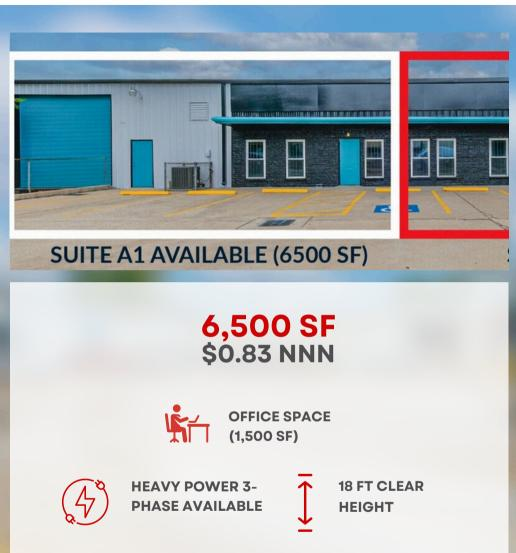


6 GRADE LEVEL OHDS & 1 TRUCK WEL



SUITE A1

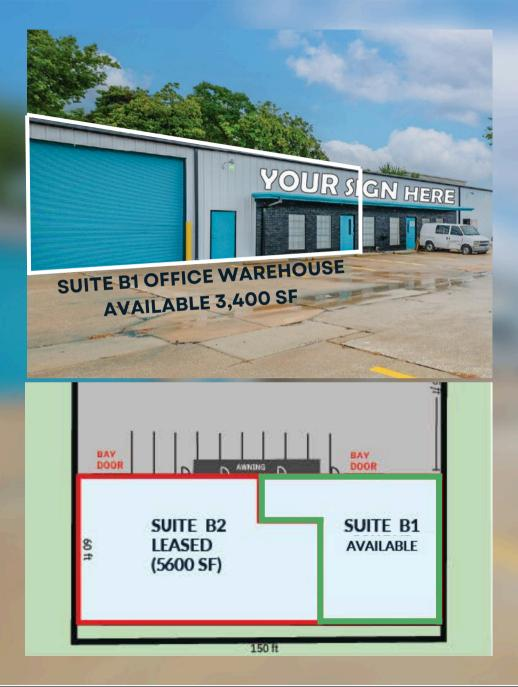




ONE TRUCK WELL

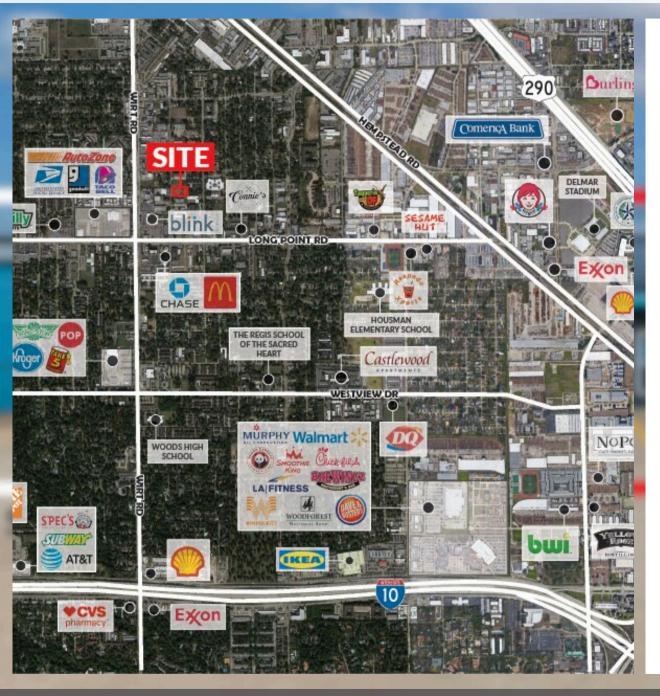
ONE GRADE LEVEL OHD

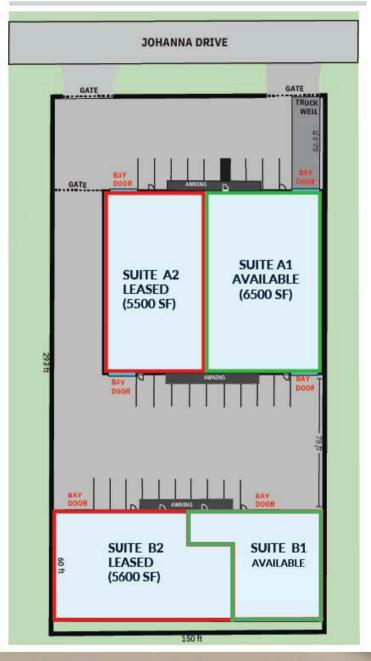
SUITE B1





MAP/SITE PLAN





DEMOGRAPHICS



2020 SUMMARY	1 MILE	3 MILES	5 MILES
Population	20,720	139,813	336,175
Daytime Employees	8,737	89,868	287,783
Businesses	1,145	9,389	28,172
Households	1,656	18,996	59,126
Median Home Value	\$317,031	\$353,694	\$373,692
Average Household Size	3.0	2.7	2.4
Owner Occupied Housing Units	2,696	24,050	78,153
Renter Occupied Housing Units	4,181	27,635	82,932
Median Age	34.7	36.0	37.7
Average Household Income	\$102,279	\$98,921	\$99,412



POPULATION 336,175



MEDIAN AGE - 37.7



AVERAGE HH SIZE - 3.0



AVERAGE HH INCOME -\$99,412



28,172 TOTAL BUSINESSES



TOTAL EMPLOYEES -287,783

PICTURES









