

FOR LEASE | 371,790 SF 2424 WEST 23RD ST | ERIE, PA

LUKE HERDER 414-244-9575 | LHERDER@PHOENIXINVESTORS.COM **ANTHONY CRIVELLO** 414-982-4810 | ANTHONY@PHOENIXINVESTORS.COM



This document has been prepared by Phoenix Investors for advertising and general information only. Phoenix Investors makes no guarantees, representations, or warranties of any kind, expressed or implied, regarding the information including, but not limited to, warranties of content, accuracy, and reliability.

PROPERTY DETAILS

2424 WEST 23RD ST | ERIE, PA

AVAILABLE SPACE	+/- 371,790 SF
WAREHOUSE SPACE	+/- 245,333 SF
OFFICE SPACE	+/- 122,469 SF
SHOP SPACE	+/- 3,988 SF
MINIMUM DIVISIBLE	+/- 3,988 SF
DRIVE-INS	2
DOCK DOORS	5
CLEAR HEIGHTS	16' - 30'
WALLS	Steel Masonry
FLOORS	Reinforced Concrete
YEAR BUILT	1954 Renovated 2021
POWER	12,470 Volts 4,000 Amps 480V 3-Phase
FIRE SUPPRESSION	100% Wet Ordinary Hazard Type 1 & 2
PARKING	Ample
CRANES	Multiple Craneways Ranging from 1- to 15-ton Capacity
LAND AREA	27.38 Acres
ZONING	I-2: Heavy Industrial District
PARCEL ID	33049194003200 33049194003300

PROPERTY HIGHLIGHTS



PLANNED RENOVATIONS Q1 2024




IMMEDIATE ACCESS TO 1-79



POTENTIAL FOR ADDITIONAL DOCKS



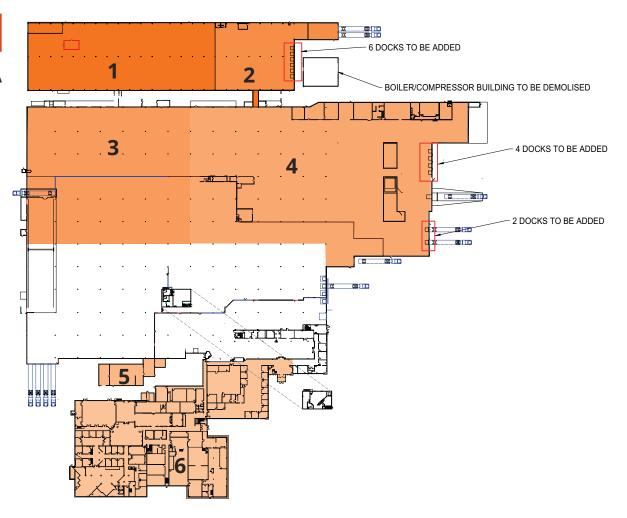
ADJACENT TO CSXT RAIL LINE



FLOOR PLAN

2424 WEST 23RD ST | ERIE, PA

NUMBER	SPACE DESIGNATION	SQUARE FEET
1	AVAILABLE WAREHOUSE	+/- 39,665 SF
2	AVAILABLE WAREHOUSE	+/- 19,149 SF
3	AVAILABLE WAREHOUSE	+/- 69,865 SF
4	AVAILABLE WAREHOUSE	+/- 116,654 SF
5	AVAILABLE SHOP	+/- 3,988 SF
6	AVAILABLE OFFICE	+/- 122,469 SF
TOTAL		+/- 371,790 SF

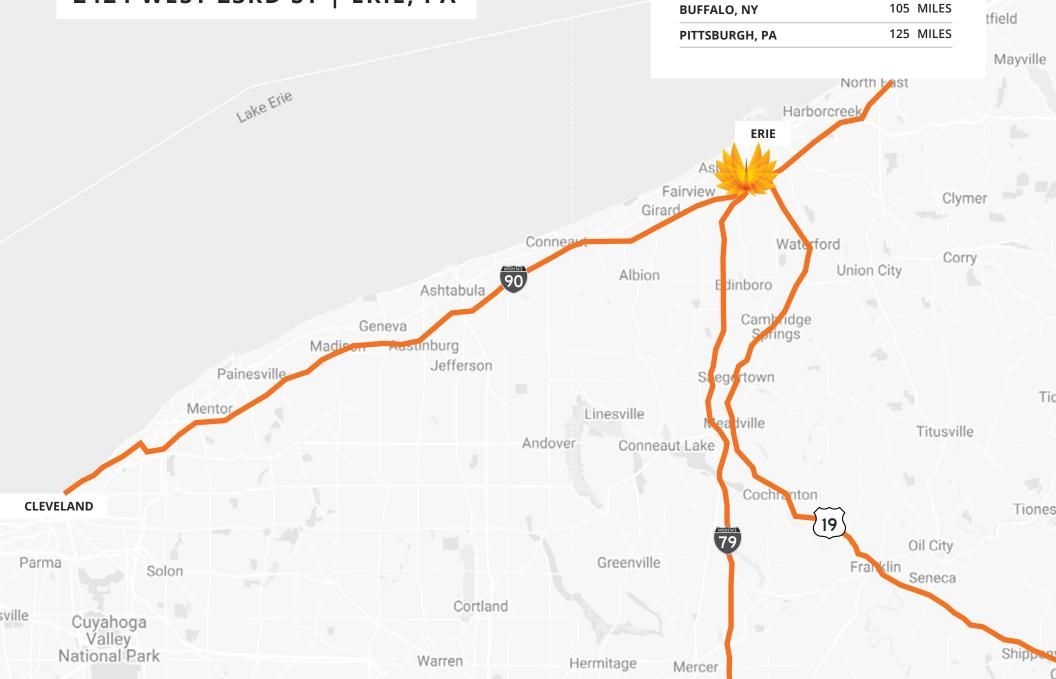




th

LOCATION MAP

2424 WEST 23RD ST | ERIE, PA



I-79

CLEVELAND, OH

1 MILE

100 MILES