NEW CONSTRUCTION WAREHOUSE IN HOMESTEAD

146 SW 2ND ST <u>HOMESTEAD, FL 33</u>030

FOR SALE



COMMERCIAL REAL ESTATE SERVICES





PRESENTED BY:

Andrew Whitby Senior Vice President M:305.608.1970 awhitby@lee-associates.com

PROPERTY SUMMARY

PROPERTY OVERVIEW

Lee & Associates presents a 16,153 SF warehouse facility, scheduled for completion in December 2024. Constructed with prefabricated steel for exceptional durability and efficiency, this facility offers impressive ceiling clearances, with the main warehouse reaching 33' at the center and 22' at the sides. An additional 2,500 SF office or storage area provides 24' center clearance and 16' at the sides, offering flexible usage options. The property features two dock-height loading bays with 27' center clearance, one street-level door for versatile logistics, three-phase power, a full fire suppression system, and city sewer and water connections. There are 11 assigned parking spaces, with an optional 13,500 SF adjacent vacant lot available for purchase as part of the deal.

Situated in the heart of Homestead, FL, this property benefits from excellent accessibility. It provides quick and easy access to key distribution routes, located near major thoroughfares, including US-1 and the Florida Turnpike. The warehouse's location in a thriving industrial and commercial area ensures close proximity to local services and a growing population base, making it an ideal hub for business operations.



For more information, please contact one of the following individuals:

MARKET ADVISORS

ANDREW WHITBY Senior Vice President 305.608.1970

305.608.1970 awhitby@lee-associates.com

SALE PRICE: \$5,000,000.00

- Two dock-height loading bays, one streetlevel door
- Three-phase power, full fire suppression system
- City sewer and water connections
- 11 assigned parking spaces
- Optional 13,500 SF adjacent lot for purchase
- Completion expected in December 2024



New Construction Website:

16,153 SF warehouse with pre-fab steel construction



Highlights:


- 33' clearance at the center
- 22' at the sides
- 2,500 SF with 24' clearance for office or break room
- Two dock-height loading bays
- One street-level door
- Three-phase power
- Full fire suppression system in place
- 11 assigned parking spaces

2

PROPERTY DETAILS

LOCATION INFORMATION		BUILDING INFORMATION	
BUILDING NAME	New Construction Warehouse in	BUILDING SIZE	16,153 SF
	Homestead	TENANCY	Single
STREET ADDRESS	146 SW 2nd St	CEILING HEIGHT	33 ft
CITY, STATE, ZIP	Homestead, FL 33030	MINIMUM CEILING HEIGHT	22 ft
COUNTY	Miami Dade	OFFICE SPACE	2,500 SF
MARKET	South Florida	NUMBER OF FLOORS	2,000 51
SUB-MARKET	South Dade		
		YEAR BUILT	2024
PROPERTY INFORMATION		PARKING & TRANSPORTATION	
PROPERTY TYPE	Industrial		1.1
PROPERTY SUBTYPE	Warehouse/Distribution	NUMBER OF PARKING SPACES	11
ZONING	SWPUN-IND		
LOT SIZE	0.61 Acres		
APN #	10-7813-040-0120, 10-7813-040- 0130		

PARCELS HIGHLIGHT

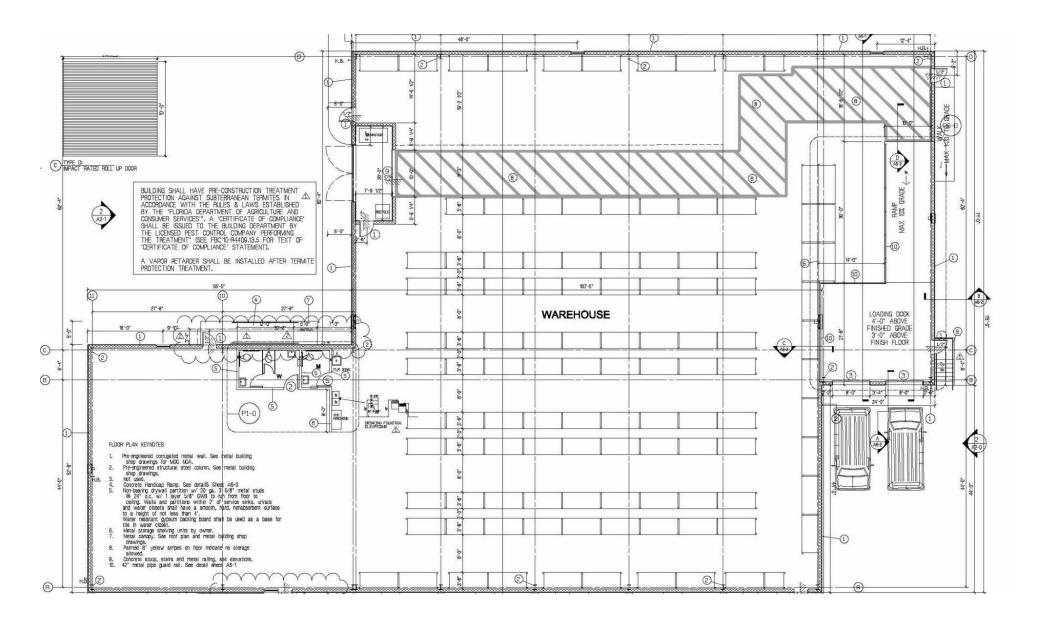




CONSTRUCTION PROGRESS

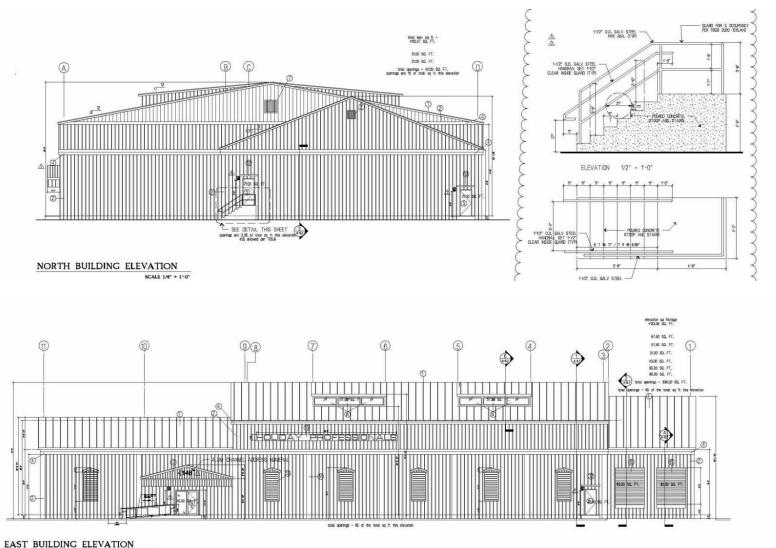


FLOOR PLAN



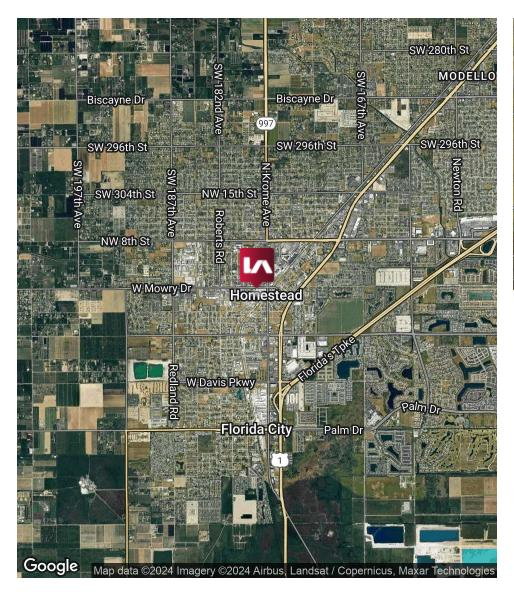
LEE & ASSOCIATES

BUILDING ELEVATIONS



SCALE 1/8" = 1'-0"

REGIONAL MAP





LOCATION OVERVIEW

Centrally located in Homestead, FL, with convenient access to US-1 and the Florida Turnpike. Positioned in a growing industrial hub, perfect for businesses needing regional distribution access.

CITY INFORMATION CITY: MARKET:

SUBMARKET:

Homestead South Florida South Dade

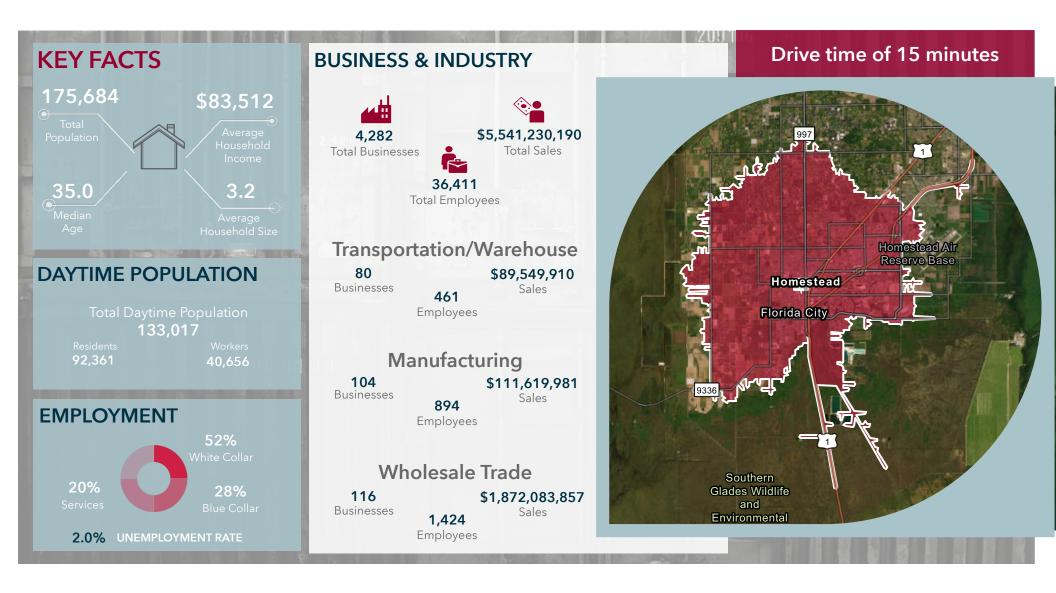
LEE & ASSOCIATES

8

AREA OVERVIEW

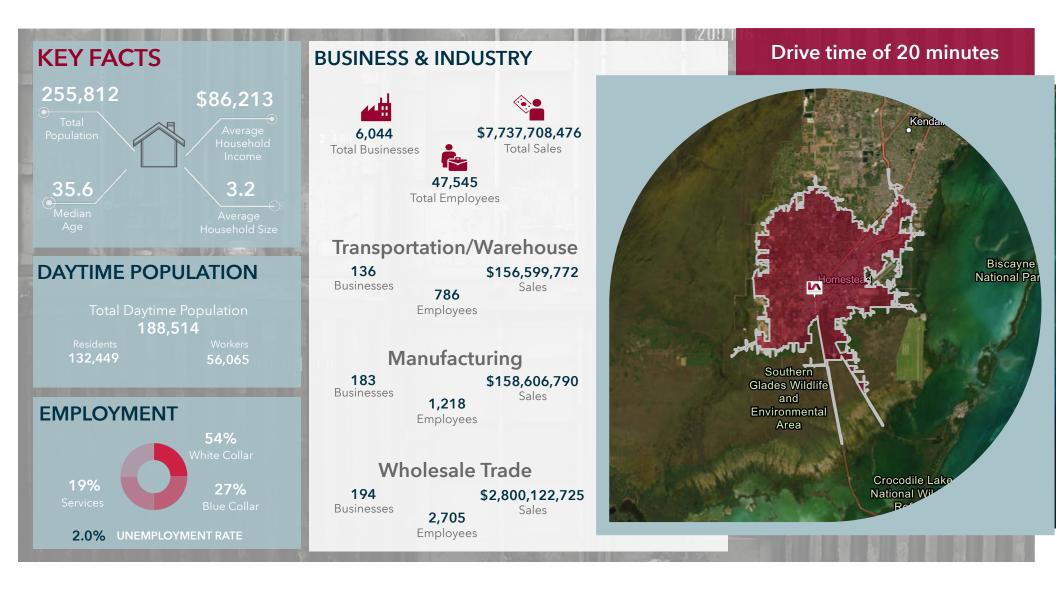


DEMOGRAPHIC OVERVIEW

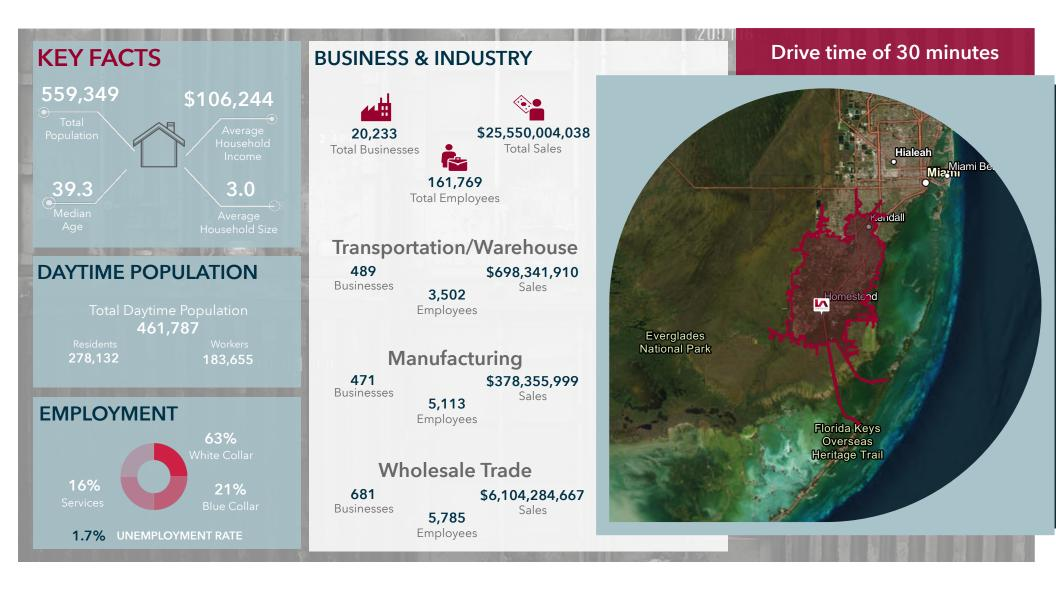


LEE & ASSOCIATES

DEMOGRAPHIC OVERVIEW



DEMOGRAPHIC OVERVIEW



12