PREMIER PLAZA 640 | 650 WHITE PLAINS ROAD T A R R Y T O W N , N Y

1,500 SF RETAIL NEXT TO NEW CHIPOTLE & APPROVED 3,400 SF PAD SITE IN HIGH-TRAFFIC SHOPPING CENTER



COMMERCIAL REAL ESTATE SERVICES

914.968.8500 x313 kvanvoorhis@rmfriedland.com

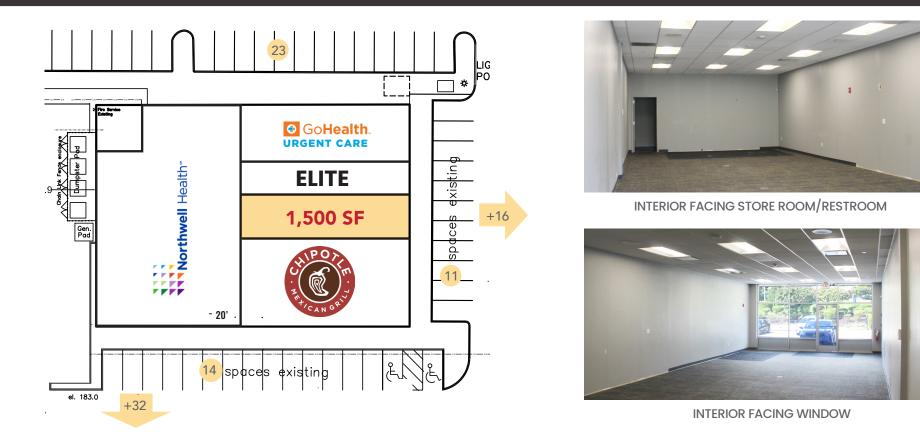
GROCERY-ANCHORED CENTER WITH SERVICE & HOSPITALITY NEIGHBORS

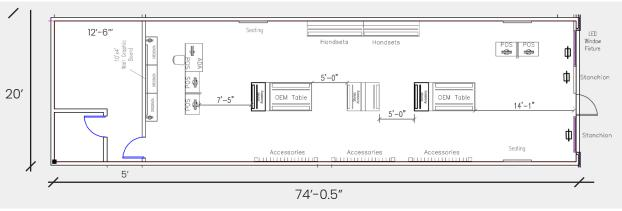






1,500 SF RETAIL SPACE

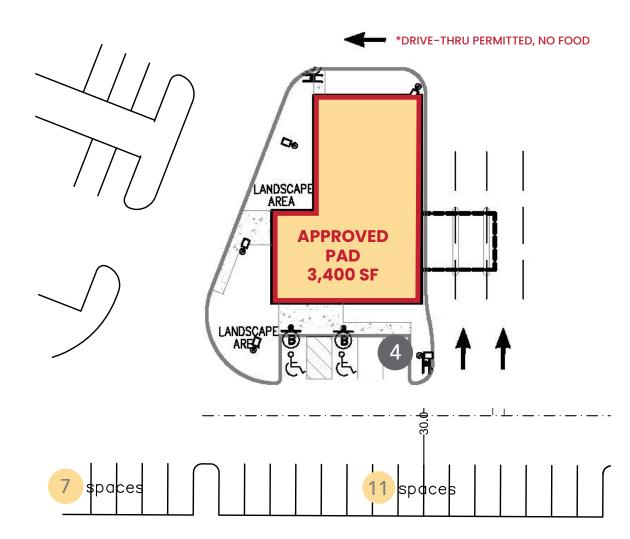








3,400 SF PAD SITE





APPROVED DRIVE-THRU



SITE RENDERING

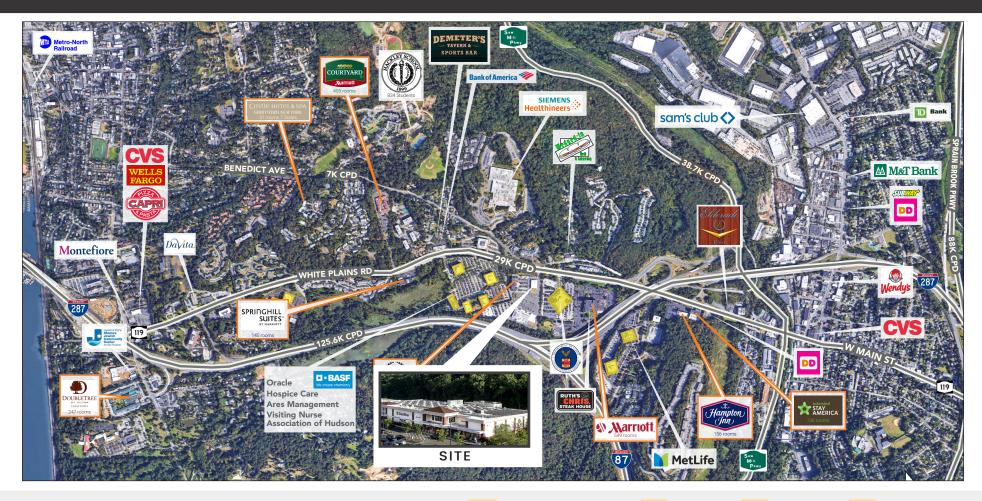


CONCEPT RENDERING





EXCELLENT LOCATION WITHIN HIGH TRAFFIC NY/NJ CORRIDOR



HOUSEHOLD DENSITY PER SQ. MILE: 1,061 (NY AVG = 416) HOTEL: 1,819 HOTEL ROOMS WITHIN 3 MILE RADIUS OFFICE: 1.8M SF OFFICE SPACE IN AREA

CS	Population		7,847		56,487		180,091	
DEMOGRAPHIC	Number of Households	1 MILE	3,333	3 MILES	20,956	5 MILES	71,389	
	Average HH Income		\$200,715		\$204,056		\$209,657	
	Daytime Population		13,275		47,382		129,137	
	Annual HH Expenditure		\$385.33 M		\$2.5 B		\$8.63 B	
	Annual Retail Expenditure		\$178.77 M		\$1.16 B		\$4 B	





DREMIER PLAZA 640 | 650 WHITE PLAINS ROAD T A R R Y T O W N , N Y

CONTACT EXCLUSIVE LISTING AGENT:

KATELIN VAN VOORHIS 914.968.8500 x313 kvanvoorhis@rmfriedland.com

RM FRIEDLAND

COMMERCIAL REAL ESTATE SERVICES

440 MAMARONECK AVE • HARRISON, NY 10528 • RMFRIEDLAND.COM