



CBRE U.S. BEHAVIORAL HEALTH & ALTERNATIVE CARE ADAPTIVE RE-USE TEAM



PROPERTY **OVERVIEW**

A 54,400 sf, 70 bed Substance Use Disorder facility located in Rochester, MN

A 48,000sf main treatment center with two 2,900sf villas that have been renovated in 2017. Ideal turn-key facility that can easily stay a SUD or behavioral facility. Ideal zoning for various behavioral uses and ideal bed quantity and located just 15 minutes from the high demographics community city of Rochester, MN





ADDRESS 4800 48th St NE, Rochester, MN 55906

~~~~~~~~~~~~~~~~~~~~~~~~~~~~~~~~~~~~~~	
- 7	
5	
L	

MARKET/SUBMARKET Rochester, MN



sqft

UARE FOOTAC 54,400



LOT SIZE 90.24 Acres



YEAR BUILT 1967

# LOCATION OVERVIEW

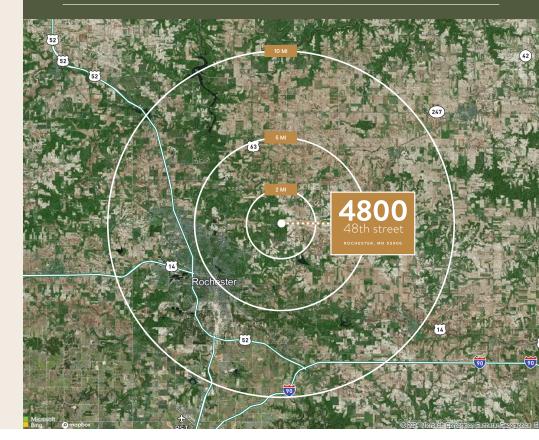
### Key Location Benefit

The Oakridge facility is conveniently located 15 minutes outside of Rochester, MN. The facility is set amongst the rural landscape and trees, offering ample privacy, serene, beautiful topography and a quiet reprieve. There are ample healthcare facilities within minutes from Oakridge offering extended mental and behavioral services within the city of Rochester.

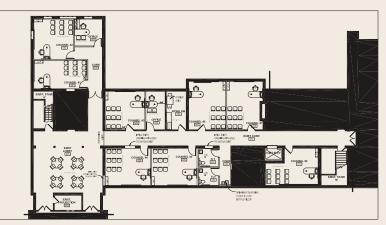
2 MILE	5 MILE	10 MILE
539	34,507	123,834
675	39,273	141,949
711	40,819	147,651
1.90%	1.10%	1.10%
1.10%	0.80%	0.80%
44.8	39.2	38
66%	41%	42%
0	3	74
	539 675 711 1.90% 1.10% 44.8 66%	539 34,507   675 39,273   711 40,819   1.90% 1.10%   1.10% 0.80%   44.8 39.2   66% 41%

HOUSEHOLDS	2 MILE	5 MILE	10 MILE
2010 Households	192	13,649	49,351
2023 Households	241	15,472	56,803
2028 Household Projection	254	16,066	59,109
Annual Growth 2010-2023	2.30%	1.30%	1.40%
Annual Growth 2023-2028	1.10%	0.80%	0.80%
Owner Occupied Households	243	11,941	42,769
Renter Occupied Households	11	4,125	16,340
Avg Household Size	2.8	2.5	2.5
Avg Household Vehicles	2	2	2
Total Specified Consumer Spending (\$)	\$11M	\$525.3M	\$1.9B

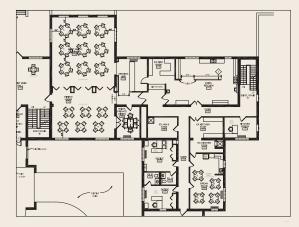
INCOME	2 MILE	5 MILE	10 MILE
Avg Household Income	\$157,871	\$103,933	\$106,883
Median Household Income	\$128,289	\$77,834	\$81,456
< \$25,000	8	1,881	6,057
\$25,000 - 50,000	29	2,853	10,591
\$50,000 - 75,000	37	2,800	10,000
\$75,000 - 100,000	17	1,782	6,792
\$100,000 - 125,000	27	1,912	7,144
\$125,000 - 150,000	19	1,048	4,187
\$150,000 - 200,000	36	1,561	5,538
\$200,000+	68	1,635	6,495



# LOWER LEVEL



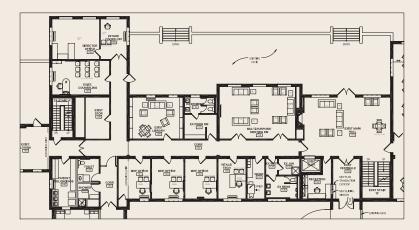
### MAIN DINING ROOM



# UPPER LEVEL



## TREATMENT MAIN **LEVEL**



## PROPERTY **PHOTOS**





# **48**th street

### STUART M. THOMAS Executive Vice President +1 970 372 3868 IA. 100043089 stuart.thomas@cbre.com

LANE R EVERITT

Senior Associate +1 970 310 5312 FA 40041213 lane.everitt@cbre.com

2024 CBRE, Inc. All rights reserved. This information has been obtained from sources believed reliable but has not been verified for accuracy or completeness. You should conduct a careful, independent investigation of the property and verify all information. Any reliance on this information is solely at your own risk. CBRE and the CBRE logo are service marks of CBRE, Inc. All other marks displayed on this document are the property of their respective owners, and the use of such logos does not imply any affiliation with or endorsement of CBRE. Photos herein are the property of their respective owners. Use of these images without the express written consent of the owner is prohibited. PMStudio_April2024

# CBRE