



FLEX FOR LEASE

137-139 DELTA DRIVE, PITTSBURGH, PA 15238



SF	8,000 Total SF
Available Suites	137-139 Delta Drive
	• 8,000 total SF
	- 7,000 SF Office
	- 1,000 SF Warehouse
	Subdividable to 4,000 SF
	• 2 separate entrances
	 Private offices and open areas
	 Two (2) 10' x 9' dock doors
	Immediate availability
Power	225 amp and 400 amp; 120/208V 3 phase
HVAC	Roof top and mini-split systems
Ceiling Heights	16' 4" in warehouse; 8'5" in offices
Parking	71 +/- total parking spaces (2.96:1,000 RSF)



CONTACT: MICHAEL CONNOR, SIOR mconnor@hannacre.com 412 261 2200

SANDY CIKOVIC scikovic@hannacre.com 412 261 2200

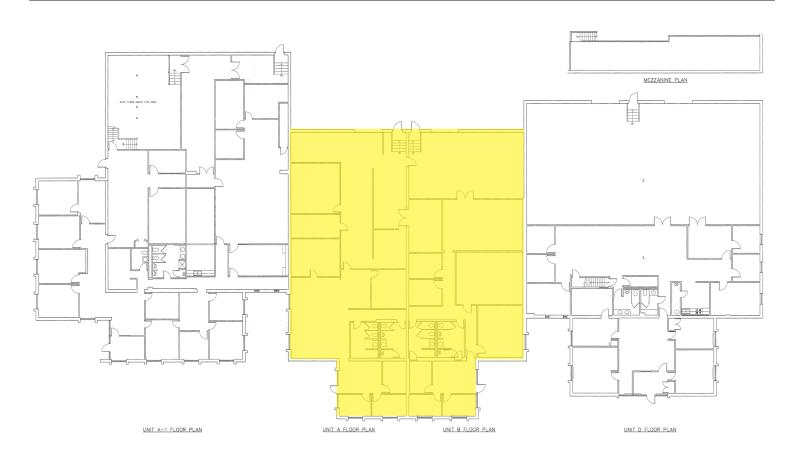
GARY WILSON, SIOR gwilson@hannacre.com 412 261 2200

HANNA COMMERCIAL REAL ESTATE 11 STANWIX ST., SUITE 1024 PITTSBURGH, PA 15222 HANNACRE.COM



FLEX FOR LEASE

137-139 DELTA DRIVE, PITTSBURGH, PA 15238





CONTACT: MICHAEL CONNOR, SIOR mconnor@hannacre.com 412 261 2200

scikovic@hannacre.com 412 261 2200


gwilson@hannacre.com 412 261 2200 HANNA COMMERCIAL REAL ESTATE
11 STANWIX ST., SUITE 1024
PITTSBURGH, PA 15222
HANNACRE.COM


All information furnished regarding property for sale, rental or financing is from sources deemed reliable. No representation is made as to the accuracy thereof, and it is submitted subject to errors, omissions, change of price, rental, or other conditions, prior sale lease, financing or withdrawal without notice. Hanna Commercial Real Estate will make no representation, and assume no obligation, regarding the presence or absence of toxic or hazardous waste or substances or other undesirable material on or about the property.



FLEX FOR LEASE

137-139 DELTA DRIVE, PITTSBURGH, PA 15238









CONTACT: MICHAEL CONNOR, SIOR mconnor@hannacre.com 412 261 2200

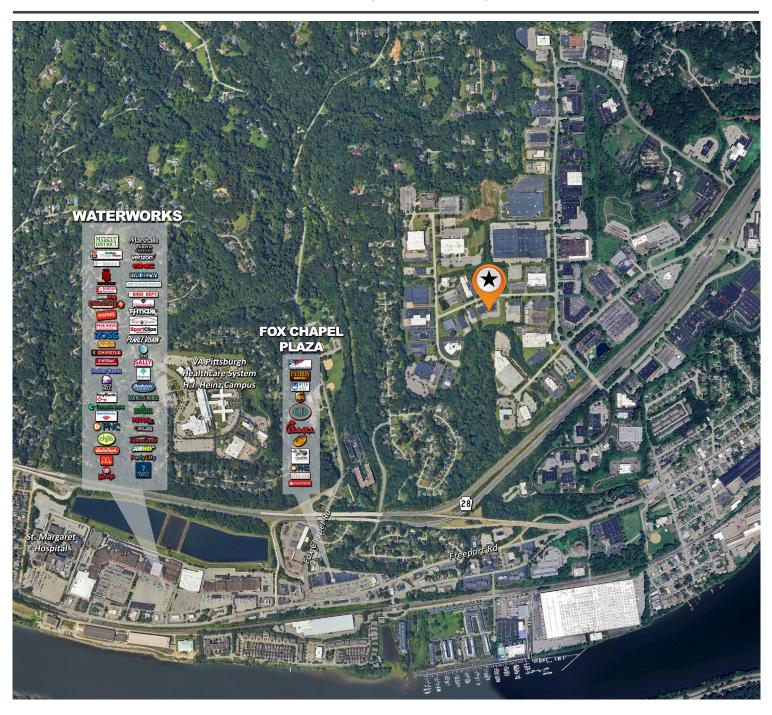
scikovic@hannacre.com 412 261 2200

gwilson@hannacre.com 412 261 2200 HANNA COMMERCIAL REAL ESTATE
11 STANWIX ST., SUITE 1024
PITTSBURGH, PA 15222
HANNACRE.COM



FLEX FOR LEASE

137-139 DELTA DRIVE, PITTSBURGH, PA 15238



CONTACT: MICHAEL CONNOR, SIOR mconnor@hannacre.com 412 261 2200

SANDY CIKOVIC 412 261 2200

GARY WILSON, SIOR scikovic@hannacre.com gwilson@hannacre.com 412 261 2200

HANNA COMMERCIAL REAL ESTATE 11 STANWIX ST., SUITE 1024 PITTSBURGH, PA 15222 HANNACRE.COM