

23,000 SF WAREHOUSE, FENCED OUTSIDE STORAGE AVAILABLE NOW FOR SALE OR LEASE



Property Summary

THE HIGHLIGHTS

Full building available

23,000 SF warehouse with outside storage/truck parking

2,080 sf office (9%)

20'clear ceiling

Three oversized drive-in doors

1.9 miles to - 185

15 minutes to Hartsfield -Jackson (ATL)

Outside storage

Fenced Laydown area

Recently upgraded LED lighting



THE OFFERING

ADDRESS	58 Weldon Rd, Palmetto, Georgia
SITE SIZE	2.88 acres
RENTABLE BUILDING AREA	23,000 SF
TAX PARCELS	117-7064-021, 117-7064-022
ZONING	M1
MILLAGE RATE	23.19
UTILITIES	Septic, County water
CONSTRUCTION TYPE	Pre-Engineered Metal, Brick
DOORS	Four oversized grade level drive-in doors

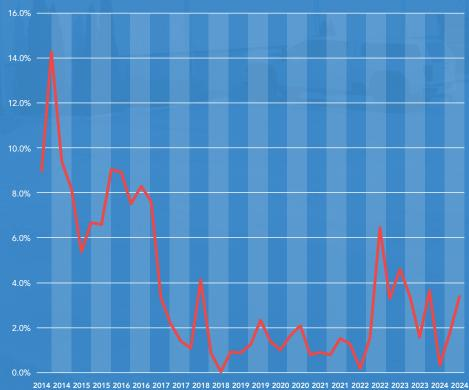




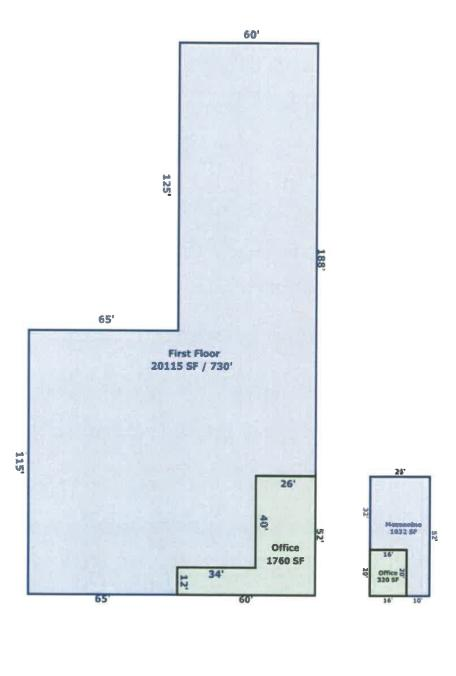


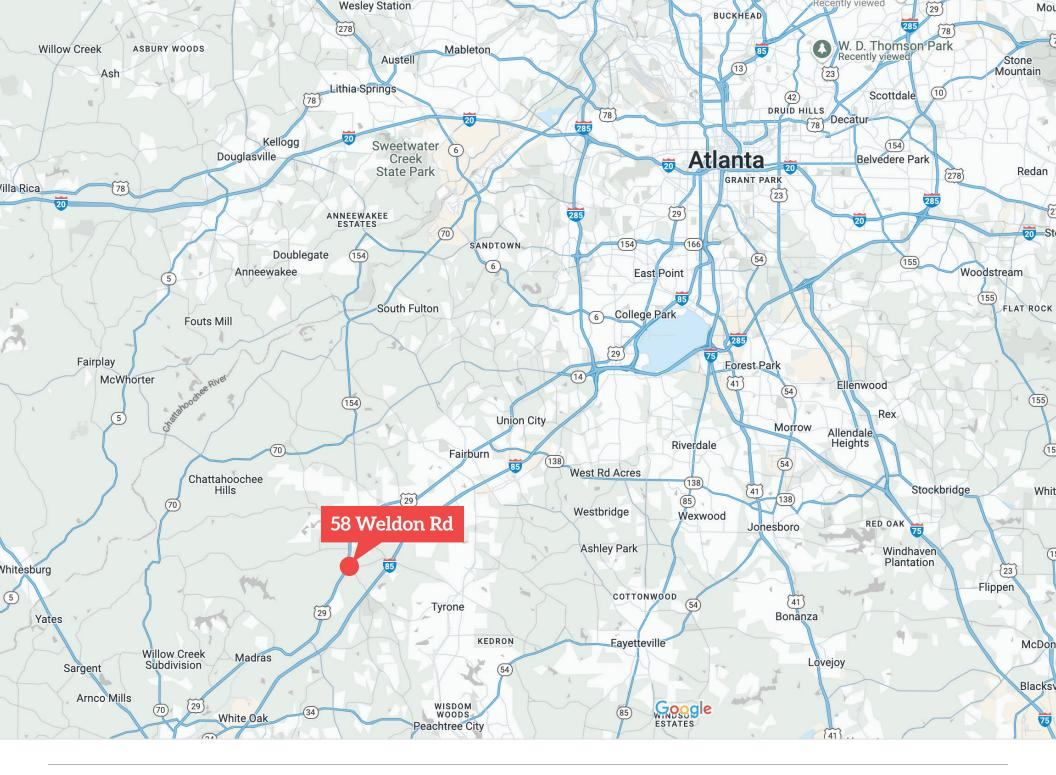


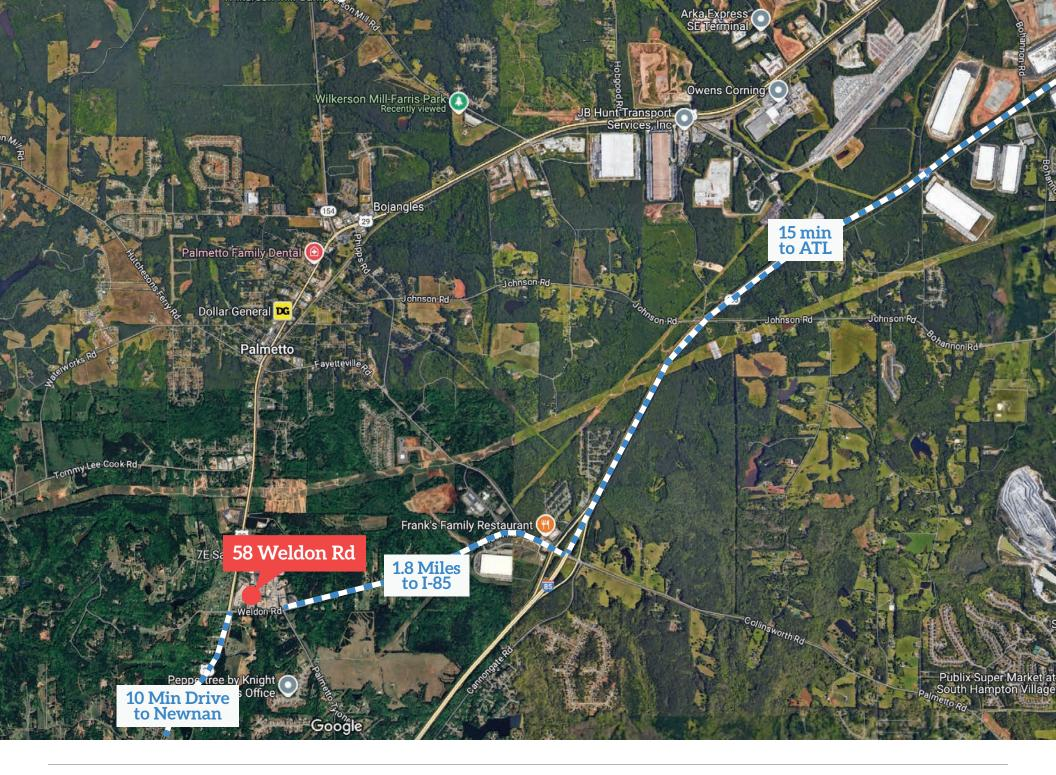
Competitive Set Vacancy Rate













Blake Barnett 404-803-3396 blake@woodlandgp.com Randy Wright 404.316.1101 randy@islandinv.com

www.swwco.com