

#### BASIC INFO

**Address** 1700 West 49th Street

**Location** Southwest corner

of West 49<sup>th</sup> Street and West 16<sup>th</sup> Avenue

**Status** Currently Staples

Size Ground Floor 23,000 SF

Ceiling Height 22 Feet

Frontage 100 Feet

**Possession** April, 2021

 Westland Commons is Hialeah's most prominent shopping center located right off the Palmetto Expressway. Tenants include Chick-fil-A, Wendy's, Fresco y Mas, Marshall's, Burlington Coat Factory, Banco Popular, Walgreen's, Golden Corral, Mattress Firm, and Dade Country Federal Credit Union.

- Located directly across the street from the Westland Mall, with 100+ retailers and 7.3 Million visitors in 2019.
- Neighboring retailers include Hobby Lobby, Bed Bath and Beyond, The Home Depot, Ross, H&M and Publix.
- 720+ parking spaces on site. I parking space per every 316 SF at the center.
- Dedicated loading docks directly in the rear of the space.
- Located right off the intersection of W 49th Street and NW 16th Avenue. Traffic counts of 50,000 cars daily on 49th Street and 31,500 cars on 16th Avenue



#### Westland Commons Co-tenants






















### Area Map



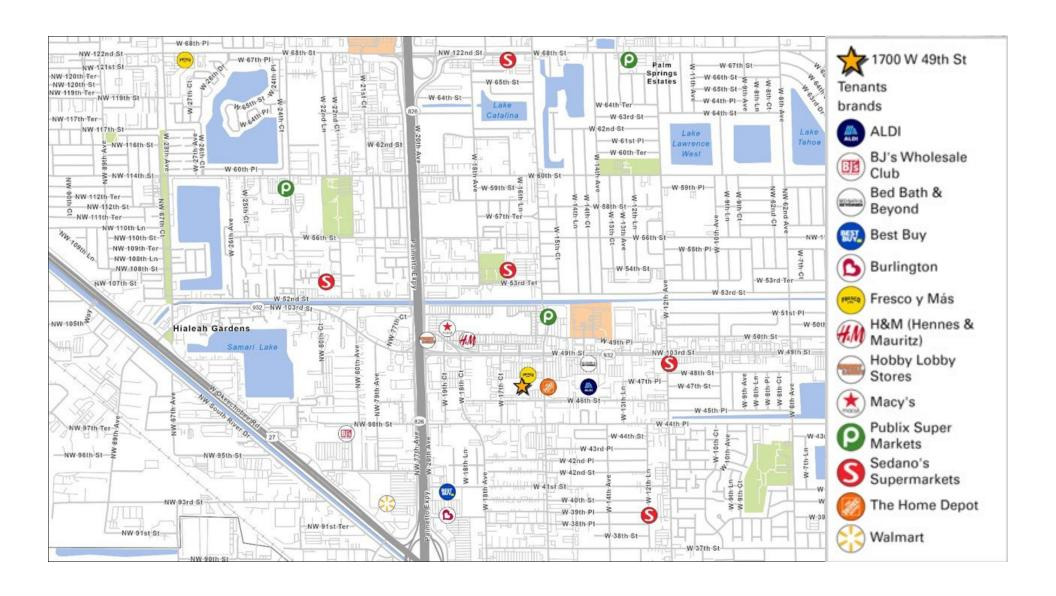
# Interior Photo



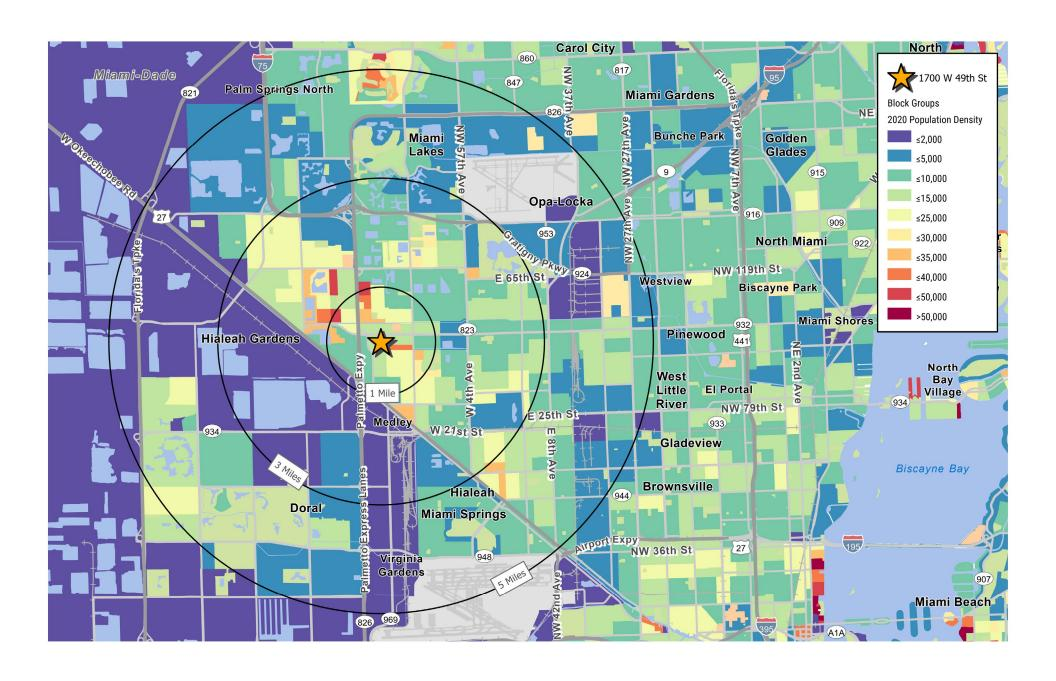
#### Aerial View



### Big Box Retailer Logo Map



### Residential Density Map



## Area Demographics

2020 Population and Household	1 Mile	3 Mile	5 Mile
Total Population	45,997	213,717	445,229
Total Households	15,871	66,959	141,291
Average Household Size	2.88	3.16	3.12
Per Capita Income	\$16,110	\$17,136	\$21,132
2020 Business Summary	1 Mile	3 Mile	5 Mile
Total Employees	22,000	108,479	264,935
Total Businesses	3,022	15,500	35,918
Total Daytime Population	46,518	214,090	494,354
Workers	20,777	95,842	253,344
Residents	25,741	118,248	241,010
2020 Households by Income	1 Mile	3 Mile	5 Mile
<\$15,000	19.38%	17.57%	15.03%
\$15,000 - \$24,999	16.08%	14.98%	12.95%
\$15,000 - \$24,999 \$25,000 - \$34,999	16.08% 12.61%	14.98% 12.12%	12.95% 10.64%
\$25,000 - \$34,999	12.61%	12.12%	10.64%
\$25,000 - \$34,999 \$35,000 - \$49,999	12.61%	12.12%	10.64%
\$25,000 - \$34,999 \$35,000 - \$49,999 \$50,000 - \$74,999	12.61% 16.33% 20.41%	12.12% 14.67% 19.10%	10.64% 13.50% 18.55%
\$25,000 - \$34,999 \$35,000 - \$49,999 \$50,000 - \$74,999 \$75,000 - \$99,999	12.61% 16.33% 20.41% 8.08%	12.12% 14.67% 19.10% 9.08%	10.64% 13.50% 18.55% 10.53%
\$25,000 - \$34,999 \$35,000 - \$49,999 \$50,000 - \$74,999 \$75,000 - \$99,999 \$100,000 - \$149,999	12.61% 16.33% 20.41% 8.08% 4.63%	12.12% 14.67% 19.10% 9.08% 7.85%	10.64% 13.50% 18.55% 10.53% 10.43%



