

# **Stoney Creek Inn**

150 Erie Street Dauphin, Pennsylvania 17018

## Property Highlights

- Amazing setting and views
- High sales volume
- Renovated in 2019
- Spacious deck that seats 75
- Dauphin County "R" Liquor License

### **Property Description**

Stoney Creek Inn sits on the banks of Stoney Creek in Dauphin, PA. This fully renovated restaurant which boasts high sales volume and spectacular views is available for sale. The sale includes Real Estate, all FF&E and a Dauphin County "R" Liquor License. Inside the restaurant and bar area seats 150 people while the state of the art deck with a full bar seats another 75. The stunning views from the deck are unlike any in Central PA, providing a unique dining experience. This property is located minutes from Linglestown Road, Harrisburg, I-81 and Route 22/322.

#### OFFERING SUMMARY

Sale Price	\$1,650,000	
Lot Size	0.38 Acres	
Building Size	3,728 SF	

	DEMOGRAPHICS	;
Stats	Population	Avg. HH Income
1 Mile	237	\$70,765
5 Miles	26,453	\$69,648
10 Miles	248,393	\$68,032

#### For more information Nik Sgagias 0: 717 761 5070 x154 nsgagias@naicir.com







ADDRESS:	150 Erie Street Dauphin, PA 17018
COUNTY:	Dauphin
MUNICIPALITY:	Dauphin Borough
TAX PARCEL #:	23-005-028
PARCEL SIZE:	0.38 Acres
ZONING:	Commercial
PARKING:	50 spaces
TOTAL BUILDING SF:	3,728 SF
YEAR BUILT:	1925
YEAR LAST RENOVATED:	2019

INTERIOR WALLS:	Drywall and reclaimed wood panels		
NUMBER OF FLOORS:	1		
CEILING HEIGHT / TYPE:	8 - 10 ft. / Drywall		
FLOOR TYPE:	Tile and epoxy		
UTILITIES:	Water & Sewer: Public Gas: Propane		
RESTROOMS:	Four; 2 women's & 2 men's		
HVAC:	Central air, oil heat		
TAXES:	\$4,060.00		
SALE PRICE:	\$1,650,000		




# Additional Photos







# Additional Photos



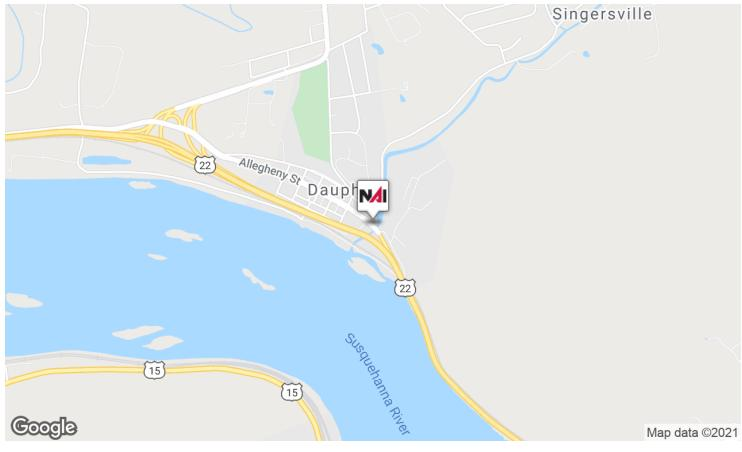




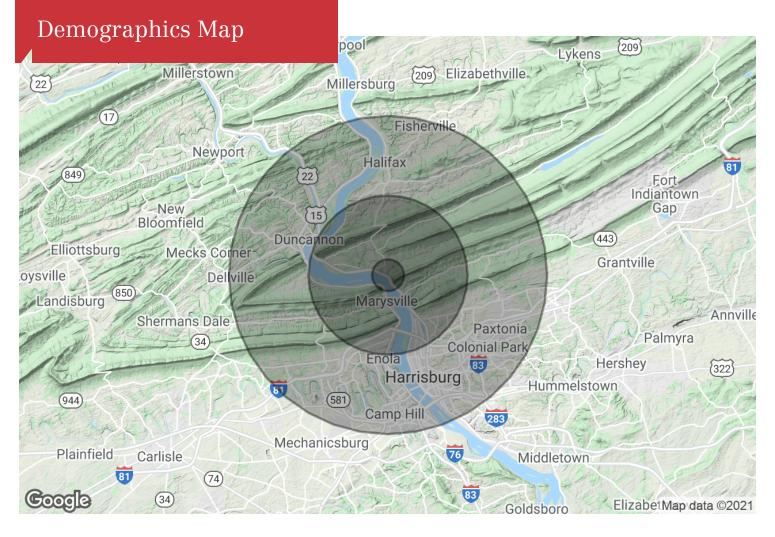












Population	1 Mile	5 Miles	10 Miles	
TOTAL POPULATION	237	26,453	248,393	
MEDIAN AGE	46.9	39.6	39.2	
MEDIAN AGE (MALE)	49.1	39.0	37.5	
MEDIAN AGE (FEMALE)	46.1	39.5	40.5	
Households & Income	1 Mile	5 Miles	10 Miles	
TOTAL HOUSEHOLDS	102	11,172	105,977	
TOTAL HOUSEHOLDS # OF PERSONS PER HH	102 2.3	11,172 2.4	105,977 2.3	
		,	/ -	

\* Demographic data derived from 2010 US Census

