3420 Atrium Boulevard, Middletown, OH 45005

YOUR NAME HERE

Dan McDonald dan.mcdonald@lee-associates.com D 513.588.1113 Stewart Devitt stewart.devitt@lee-associates.com D 513.588.1115



f 🗇 \chi in

All information furnished regarding property for sale, rental or financing is from sources deemed reliable, but no warranty or representation is made to the accuracy thereof and same is submitted to errors, omissions, change of price, rental or other conditions prior to sale, lease or financing or withdrawal without notice. No liability of any kind is to be imposed on the broker herein.

OFFICE SPACE FOR LEASE **EAST POINTE 200**

3420 Atrium Boulevard, Middletown, OH 45005

AVAILABLE: ±3,864 SF (1st Floor) ±26,191 SF(2nd Floor- Full Floor)

PRICING: \$14.50 PSF NNN

PROPERTY INFORMATION

TOTAL BUILDING SF:	52,382 SF	
TOTAL ACRES:	3.8 acres	
YEAR BUILT:	2008	
ZONING:	IPO, Middletown City	
COUNTY:	Warren	
MARKET:	Cincinnati/Dayton	
SUBMARKET:	Warren County	

- Located in Middletown's East End/Renaissance District
- Offers excellent visibility and access to numerous amenities including restaurants, hotels and medical facilities
- Ample parking ration of 4.62/1,000
- LEED Certified Gold; awarded an Energy Star label in 2012 for its operating efficiency
- Steel/brick construction with generous window lines





3420 Atrium Boulevard, Middletown, OH 45005



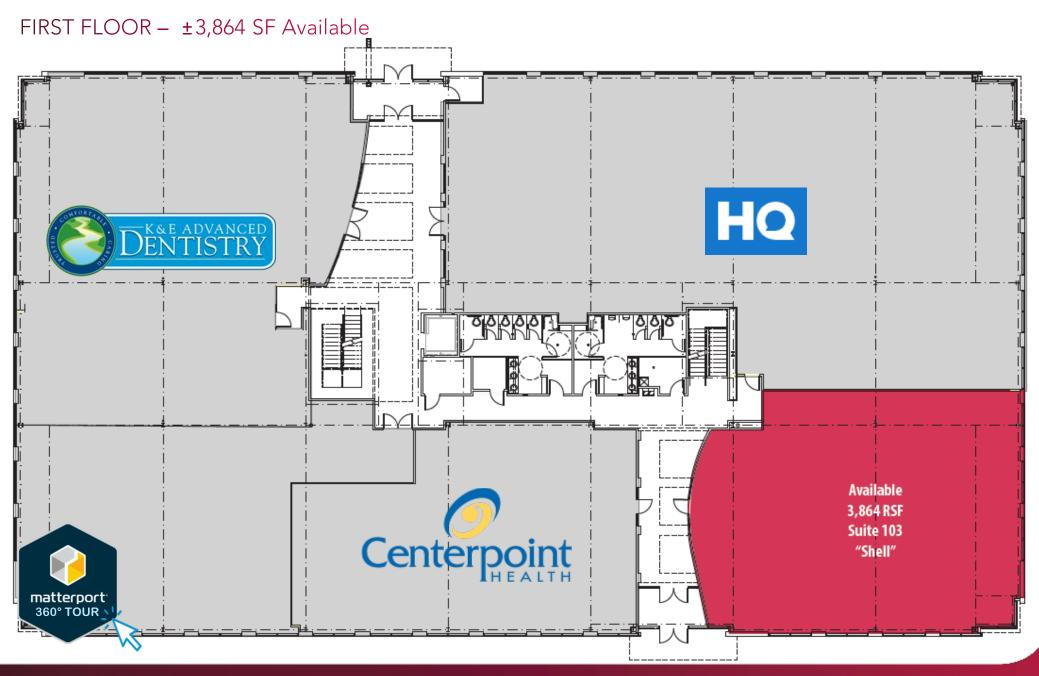
PROPERTY HIGHLIGHTS

- Located in Middletown's East
 End/Renaissance District
- Next to Middletown's planned Event
 Center
- Full building generator
- Offers excellent visibility and access to numerous amenities including restaurants, hotels and medical facilities
- Ample parking ration of 4.62/1,000
- LEED Certified Gold; awarded an Energy Star label in 2012 for its operating efficiency
- Steel/brick construction with generous window lines
- Land available for expansion

f 🕑 💥 in



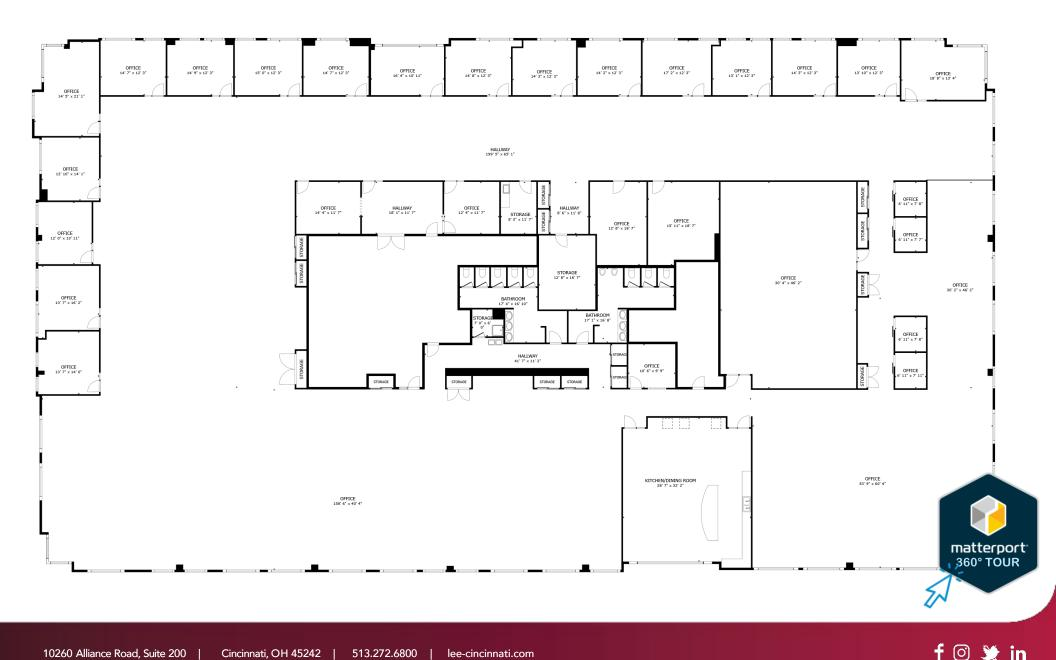
3420 Atrium Boulevard, Middletown, OH 45005





3420 Atrium Boulevard, Middletown, OH 45005

SECOND FLOOR – ±26,191 SF Available (Full Floor)



3420 Atrium Boulevard, Middletown, OH 45005





The city of Middletown has rezoned 50.8 acres at the Southeast corner of State Route 122 and Union Road to planned development in anticipation of a district with more than 690,000 square feet of new development. At the heart of the development is an entertainment center. On its own, the center will account for \$110 million of the total project cost with the remaining \$90 million slated for surrounding development in retail, restaurant, residential and office space. Plans include:

- Event center
- 2 Hotels (300 + rooms) with 1st floor full service restaurants
- 336 Apartments
- Retail + 100,000 SF

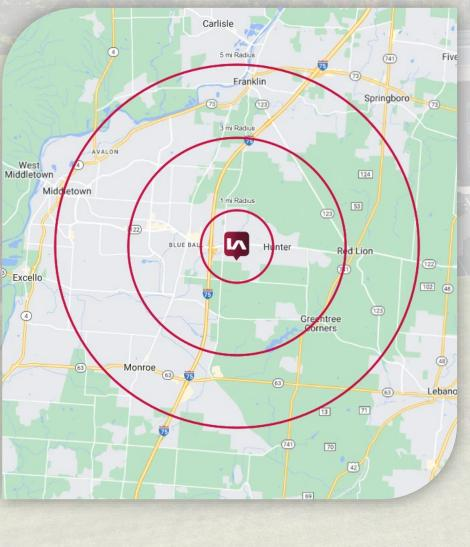
3420 Atrium Boulevard, Middletown, OH 45005





OFFICE SPACE FOR LEASE **EAST POINTE 200**

3420 Atrium Boulevard, Middletown, OH 45005



	1 MI RADIUS	3 MI RADIUS	5 MI RADIUS
POPULATION	IN IDICO	III IBIOD	N (B100
Estimated Population (2023)	2,039	28,230	81,834
Projected Population (2028)	2,065	28,548	84,266
Census Population (2020)	2,051	27,696	80,759
Census Population (2010)	1,771	23,438	75,420
Projected Annual Growth (2023-2028)	0.2%	0.2%	0.6%
Historical Annual Growth (2020-2023)	-	0.6%	0.4%
HOUSEHOLDS			
Estimated Households (2023)	864	11,802	32,372
Projected Households (2028)	895	12,114	33,789
Census Households (2020)	855	11,428	31,548
Census Households (2010)	732	9,654	28,839
Projected Annual Growth (2023-2028)	0.7%	0.5%	0.9%
Historical Annual Change (2010-2023)	1.4%	1.7%	0.9%
AGE			
Median Age	46.5	43.2	40.0
Age 19 Years or Less	20.6%	22.8%	23.7%
Age 20 to 64 Years	53.5%	53.9%	57.0%
Age 65 Years or Over	25.9%	23.3%	19.3%
MARITAL STATUS & GENDER			
Never Married	23.7%	30.8%	35.3%
Currently Married	53.9%	45.9%	40.3%
Previously Married	22.4%	23.3%	24.4%
Separated	5.6%	12.2%	15.4%
Widowed	30.0%	39.5%	34.2%
Divorced	64.3%	48.2%	50.4%
INCOME			
HH Income \$200,000 or More	10.4%	9.2%	8.1%
HH Income \$150,000 to \$199,999	11.9%	9.7%	7.6%
HH Income \$125,000 to \$149,999	7.2%	6.9%	6.1%
HH Income \$100,000 to \$124,999	12.1%	10.9%	10.6%
HH Income \$75,000 to \$99,999	14.5%	13.9%	13.6%
HH Income \$50,000 to \$74,999	17.0%	15.6%	16.7%
HH Income \$35,000 to \$49,999	12.3%	13.4%	12.1%
HH Income \$25,000 to \$34,999	6.0%	6.9%	7.9%
HH Income \$15,000 to \$24,999	3.6%	6.0%	7.1%
HH Income \$10,000 to \$14,999	2.5%	2.5%	3.9%
Estimated Average Household Income (2023)	\$91,443	\$88,242	\$84,528
Estimated Median Household Income (2023)	\$93,786	\$81,651	\$73,671
Estimated Per Capita Income (2023)	\$38,802	\$36,987	\$34,239
	430	0.05	0.004
Total Businesses	172	835	2,024
Total Employees	3,479	11,102	25,678