

# Crowfield Corporate Center 40k - 100k sf industrial space for sublease



6 CORPORATE PARKWAY | BERKELEY COUNTY, SOUTH CAROLINA

#### For more information, contact:

Alex Irwin Senior Vice President +1 843 637 5013

+1 843 637 5013 alex.irwin@avisonyoung.com

**Don Lewis** 

Associate +1 901 626 7943 don.lewis@avisonyoung.com **Gray Wilson** 

Associate +1 803 608 5688 gray.wilson@avisonyoung.com



### Offering summary

Property Address	6 Corporate Parkway Goose Creek, SC 29445
County	Berkeley County
TMS	234-00-00-085
Property Type	Distribution warehouse
Available space	40,000 - 100,000 sf
Laydown	1.5+ acres
Sublease expiration	2/28/34
Asking price	\$6.00/sf NNN
Ceiling height	27-30′ clear

Column Spacing	35′ X 42′
Dock doors	10 dock high doors
Drive-in doors	Shared Drive-In door potentially available
Racking	4-high, 6,528 pallet positions Racking to remain in space
Truck court	Exclusive entrance & dedicated truck court potentially available
Heating	Yes
Lighting	High bay motion sensor lights mix of LED or Halogen
Power	Dominion Energy
Water/Sewer	Berkeley County Water and Sewer

### LOCATION

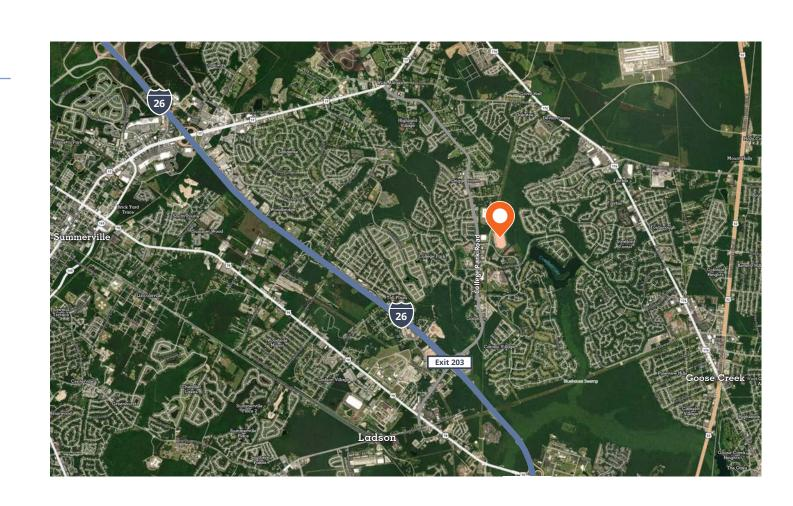
2 miles from I-26

**13 miles** from the North Charleston Terminal

**18 miles** from the Hugh Leatherman Terminal

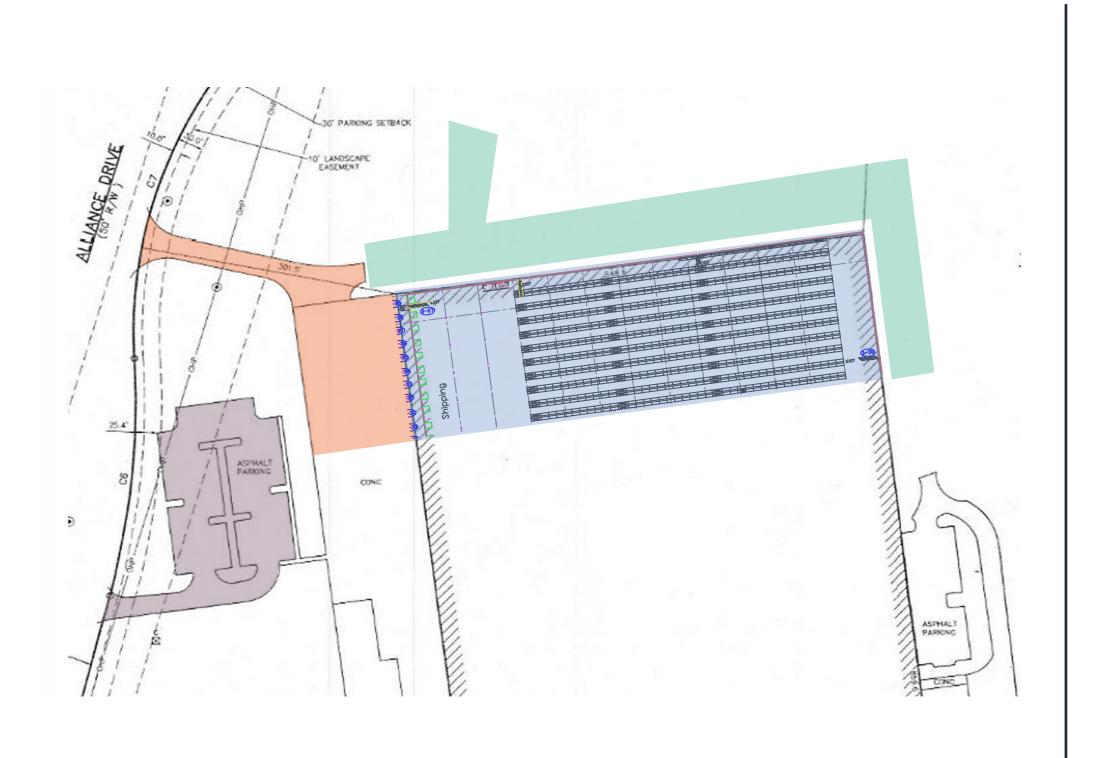
23 miles from the Wando Welch Terminal

**14 miles** from Charleston International Airport



## Property overview

6 CORPORATE PARKWAY | BERKELEY COUNTY, SOUTH CAROLINA



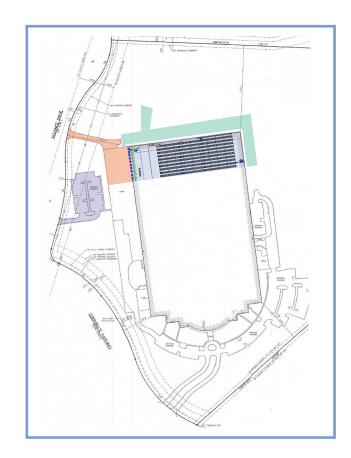
### SITE DESCRIPTION

Warehouse 40,000 - 100,000 sf

Potential laydown +1.5 Acres

Dedicated parking 75 spaces

Truck court 12 trailer positions shared or dedicated access








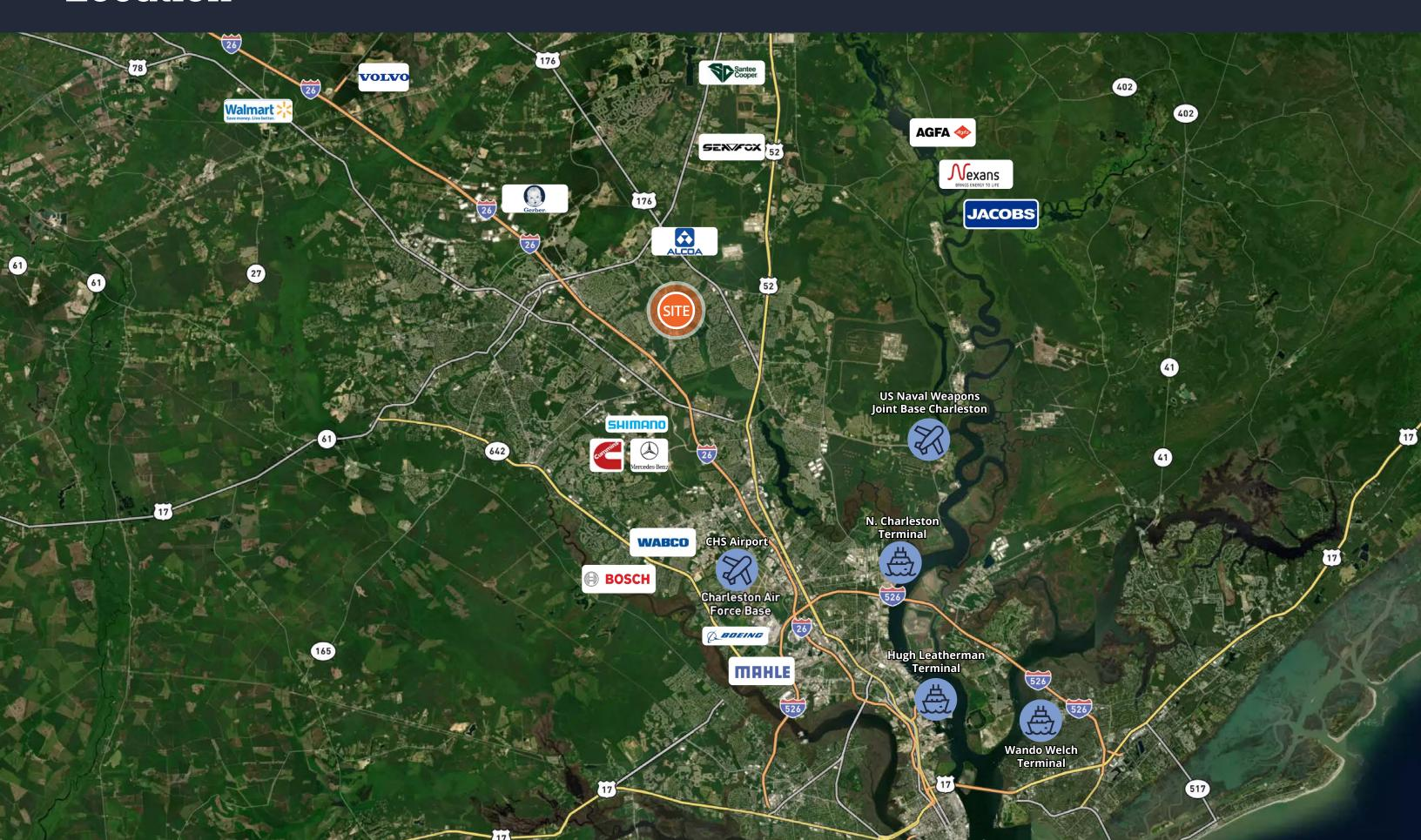








# Location



#### 6 CORPORATE PARKWAY | BERKELEY COUNTY, SOUTH CAROLINA



#### For more information, contact:

Alex Irwin
Senior Vice President
+1 843 637 5013
alex.irwin@avisonyoung.com

**Don Lewis**Associate
+1 901 626 7943
don.lewis@avisonyoung.com

**Gray Wilson**Associate
+1 803 608 5688
gray.wilson@avisonyoung.com

