

# **Walnut Creek Executive Park**



Walnut Creek, CA

New Ownership
Now Leasing & Managed by CCIG

Class A Office Space Available with Free Parking, Upgraded Fitness Center & New Bike Share Program

Available Size Range: 363 SF - 35,463 SF (full building)

\$2.25/ SF/MO Full Service \$paces below 1,000 SF -Lease Rate TBD





#### Mike McGuire

California Capital and Investment Group



mmcguire@californiagroup.com

DRE Lic 01790296

#### **Gary Bettencourt**

California Capital and Investment Group



gbettencourt@californiagroup.com

DRE Lic 00880217

reliable. It is provided without any representation, warranty, or guarantee, expressed or implied, as to its accuracy. Owners and prospective Buyers should conduct an independent investigation and verification of all matters deemed to be material, including but not limited to statements and analysis of income and expense and estimated loan information. License # 01884628

# Walnut Creek Executive Park Walnut Creek, CA 94598





California Capital & Investment Group is pleased to present the opportunity to lease office space at The Walnut Creek Executive Park located in Walnut Creek, CA. The office park is located at several addresses in Walnut Creek Shadelands Submarket and is spread over 12 buildings. These addresses are 2775-2855 Mitchell Drive, 2730-2880 Shadelands Drive and 2125 Oak Grove Road. The lushly landscaped, 27-acre executive park was developed in phases between 1972 and 1978, with one additional building constructed in 1986. The project consists of 11 two-story and 1 three-story office buildings, with a total of ±449,223 square feet. The Walnut Creek Executive Park benefits from close proximity to an array of dining, retail service-oriented amenities, the Walnut Creek bike trail and a full service public park. The executive park includes a newly upgraded, on-site workout facility with showers and an on-site café with delivery service. Walnut Creek Executive Park is easily accessed by I-680 and is only 40 minutes from the Oakland Airport and 10 minutes from the Walnut Creek BART station.

# **Property Details**

County: Contra Costa

Year Built: ±1987

Property Size: ±449,223 SF

Building Height: 2 & 3 Stories

**Property Type:** Garden/Campus Style

**Office Space** 

Parking Ratio: Parking Spaces 4/1,000 SF

**Zoning:** Business Park District (B-P)





#### Mike McGuire

California Capital and Investment Group



mmcguire@californiagroup.com

DRE Lic 01790296

#### **Gary Bettencourt**

California Capital and Investment Group



gbettencourt@californiagroup.com

DRE Lic 00880217

The information supplied herein is from sources we deen reliable. It is provided without any representation warranty, or guarantee, expressed or implied, as to its accuracy. Owners and prospective Buyers should conduc an independent investigation and verification of all matters deemed to be material, including but not limited to statements and analysis of income and expense and

# Walnut Creek Executive Park Walnut Creek, CA 94598

# **PROPERTY HIGHLIGHTS**

- Competitively priced office spaces with turnkey build outs available
- New active ownership and experienced on-site property management
- Upgraded Fitness Center with locker room and shower facilities available 24/7 exclusively for tenants at the property
- Wide variety of layouts from ±300-35,463 (full building) RSF contiguous
- Upgraded common conference center
- New on-site full-service café with delivery
- Convenient BART Shuttle
- Well maintained landscaping
- New Bathroom Finishes
- New Building Lobby Renovations
- Beautiful Mt. Diablo Views
- Plentiful free surface parking
- New user friendly signage
- Extensive window lines











#### Mike McGuire

California Capital and Investment Group



925.4 64.1912




DRE Lic 01790296

#### **Gary Bettencourt**

California Capital and Investment Group



925.464.1848



DRE Lic 00880217

reliable. It is provided without any representation, warrant or guarantee, expressed or implied, as to its accuracy Owners and prospective Buyers should conduct a independent investigation and verification of all matter deemed to be material, including but not limited to statements and analysis of income and expense an statements and analysis of income and expense and statements and analysis of income and expense and statements and including the statements and sometimes of the statements and sometimes are statements and sometimes are statements and sometimes and sometimes are statements and sometim



# **Walnut Creek Executive Park**









SHADELANDS DRIVE



#### Mike McGuire

California Capital and Investment Group

DRE Lic 01790296

- **1** 925.464.<u>1912</u>
- mmcguire@californiagroup.com

#### **Gary Bettencourt**

California Capital and Investment Group

- 925.464.1848
  - gbettencourt@californiagroup.com

DRE Lic 00880217

The information supplied herein is from sources we deem reliable. It is provided without any representation warranty, or guarantee, expressed or implied, as to its accuracy. Owners and prospective Buyers should conduct an independent investigation and verification of all matters deemed to be material, including but not limited to statements and analysis of income and expense and setting the control of the provided by the setting the control of the provided by the setting the control of the provided by the setting the setting the provided by the setting the setting

# **Walnut Creek Executive Park**

#### FLOORPLANS Click Building Floor to Access Floorplan



2835 Mitchell Drive 32,468 RSF \*No Elevator

Building 1 - Floor 1, Suite 103 - 2,655 RSF Building 1 - Floor 1, Suite 110 - 7,747 RSF

### **Building 2**

2815 Mitchell Drive 32,468 RSF

\*No Elevator

<u>Building 2 - Floor 1, Suite 106, Floorplan - 782 RSF</u> Building 2 - Floor 1, Suite 118, Floorplan -2,736 RSF

Building 2 - Floor 2, Suite 200, Floorplan - 364 RSF
Building 2 - Floor 2, Suite 209, Floorplan - 2,040 RSF
Building 2 - Floor 2, Suite 215, Floorplan - 1,886 RSF
Building 2 - Floor 2, Suite 217, Floorplan - 1,017 RSF
Building 2 - Floor 2, Suite 220, Floorplan - 1,356 RSF

Building 2 - Floor 2, Suite 255 Floorplan - 1,136 RSF




## **Building 3**

2855 Mitchell Drive 31,270 RSF \*No Elevator

Building 3 - Floor 1, Suite 106, Floorplan - 1,171 RSF Building 3 - Floor 2, Suite 215, Floorplan - 1,712 SF Building 3 - Floor 2, Suite 223, Floorplan - 1,946 RSF Building 3 - Floor 2, Suite 225, Floorplan - 834 RSF Building 3 - Floor 2, Suite 235, Floorplan - 3,039 RSF





## **Building 5**

2820 Shadelands Drive

<u>Building 5 - Floor 1, Suite 160, Floorplan - 9,821 RSF</u> <u>Building 5 - Floor 1, Suite 100, (DELI/RETAIL SPACE)</u> Floorplan - 1,961 RSF

## **Building 6**

2850 Shadelands Drive 35,463 RSF (Full Building)

Building 6 - Floor 1, Suite 100, Floorplan - 10,085 RSF
Building 6 - Floor 1, Suite 101, Floorplan - 7,392 RSF
Building 6 - Floor 2, Suite 200, (entire second floor)
Floorplan - 17,745 RSF

## **Building 9**

2785 Mitchell Drive 35,445 RSF (Full Building)

FIrst Floor - 17,357 RSF (Divisible)
Second Floor - 18,088 RSF (Divisible)

## **Building 12**

2125 Oak Grove Rd 75.782 RSF

Building 12 - Floor 1, Suite 125, Floorplan - 2,478 RSF Building 12 - Floor 1, Suite 128, Floorplan - 2,389 RSF Building 12 - Floor 3, Suite 301, Floorplan - 4,615 RSF (Divisible)




California Capital and Investment Group



925.4 64.1912

mmcguire@californiagroup.com
DRE Lic 01790296



**Gary Bettencourt** 

California Capital and

925.464.1848

gbettencourt@californiagroup.com

DRE Lic 00880217



# Walnut Creek Executive Park Walnut Creek, CA 94598















#### Mike McGuire

California Capital and Investment Group

- **925.464.1912**
- mmcguire@californiagroup.com

  DRE Lic 01790296

#### **Gary Bettencourt**

California Capital and Investment Group

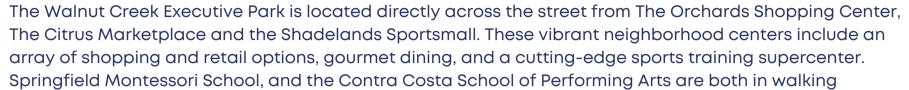
- 925.464.1848
- gbettencourt@californiagroup.com

DRE Lic 00880217

The information supplied herein is from sources we deem reliable. It is provided without any representation warranty, or guarantee, expressed or implied, as to its accuracy. Owners and prospective Buyers should conduct an independent investigation and verification of all matter deemed to be material, including but not limited to statements and analysis of income and expense and

# Walnut Creek Executive Park Walnut Creek. CA 94598

#### **LOCATION SUMMARY**



distance. There is also a free direct shuttle service between the Pleasant Hill BART Station and The Walnut Creek Executive Park. The shuttle arrives/departs every 15 minutes and the County Connection Bus stop is only 200 yards from the building.

#### **LOCATION HIGHLIGHTS**

- Located near lively Downtown Walnut Creek
- Quiet & Great Work Environment
- Quick access I-680 Freeway
- 2.8 miles from Pleasant Hill BART Station
- Near Great Restaurants and Shopping
- Walking Distance to The Orchards Shopping Center and The Shadelands Sportsmall

**VISITOR GUIDE** www.visitwalnutcreek.org/explore.com









#### Mike McGuire

California Capital and Investment Group



mmcguire@californiagroup.com

DRE Lic 01790296

#### **Gary Bettencourt**

California Capital and Investment Group





DRE Lic 00880217

# Walnut Creek Executive Park Walnut Creek, CA 94598

# Location Overview Landmarks and Amenities



2. Jacks Urban Eats

3. Mike Hess Brewing

4.Shadelands Sportsmall

5. Whole Foods Market

6. Citrus Center Shopping Center

7. Sequoia Living Viamonte

8.Panda Express

9. BevMo!

10.Springfield Montessori School

11.reNew You Therapeutic Massage

12.EVgo Charging Station

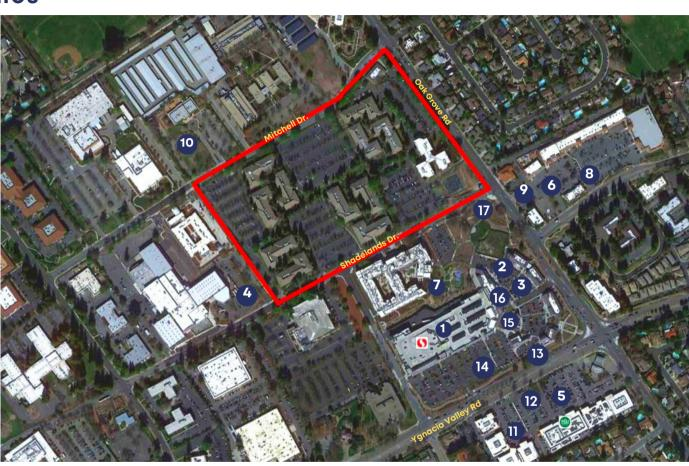
13.Wells Fargo Bank

14. Chargepoint Charging Station

15. Starbucks

16.Crunch Fitness

17.Orchards Playground





# Mike McGuire

California Capital and Investment Group

DRE Lic 01790296



mmcguire@californiagroup.com

#### **Gary Bettencourt**

California Capital and Investment Group



gbettencourt@californiagroup.com

DRE Lic 00880217

reliable. It is provided without any representation warranty, or guarantee, expressed or implied, as to its accuracy. Owners and prospective Buyers should conduct an independent investigation and verification of all matters deemed to be material, including but not limited to statements and analysis of income and expense and estimated loan information. License # 10184625