

SEC I-19 & Old Nogales Highway Tucson, Arizona 85614

NO WARRANTY OR REPRESENTATION, EXPRESS OR IMPLIED, IS MADE AS TO THE ACCURACY OF THE INFORMATION CONTAINED HEREIN, AND THE SAME IS SUBMITTED SUBJECT TO ERRORS, OMISSIONS, CHANGE OF PRICE, RENTAL OR OTHER CONDITIONS, PRIOR SALE, LEASE OR FINANCING. OR WITHDRAWAL WITHOUT NOTICE. AND OF ANY SPECIAL LISTING CONDITIONS IMPOSED BY OUR PRINCIPALS NO WARRANTIES OR REPRESENTATIONS ARE MADE AS TO THE CONDITION OF THE PROPERTY OR ANY HAZARDS CONTAINED THEREIN ARE ANY TO BE IMPLIED.



For more information:

Ben Craney +1 520 398 4885

Jayme Fabe +1 520 999 3735 ben.craney@naihorizon.com jayme.fabe@naihorizon.com



2900 N Swan Road, Suite 200 Tucson, Arizona +1 520 326 2200

naihorizon.com

Property & Location Highlights

- Sprouts anchored neighborhood center
- Solid co-tenancy
- Limited opportunity in overall market

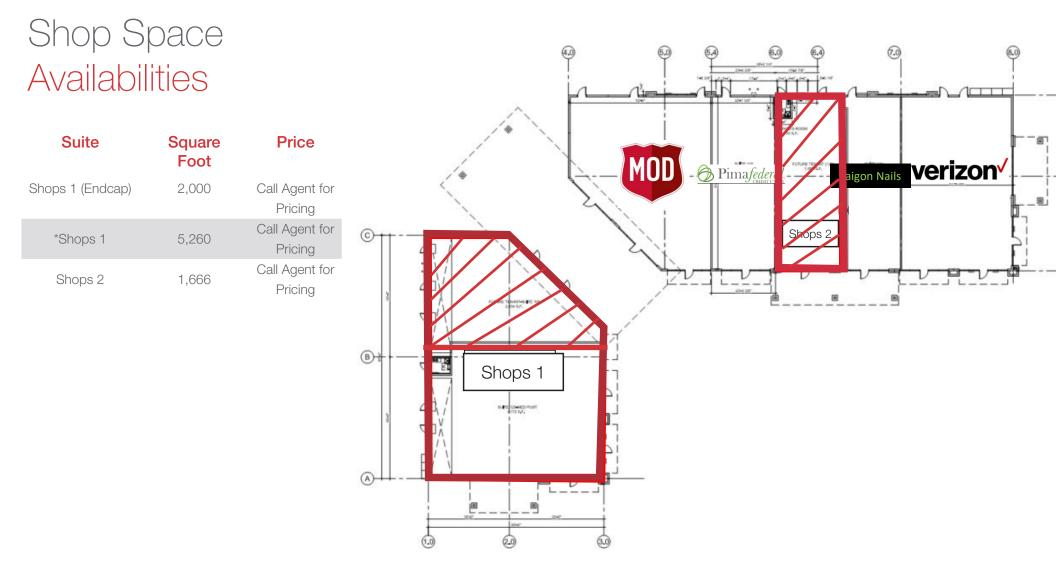
- Across the street from Walmart Supercenter, Ross, Big Lots
- Strong demographics
- 70,400 population; 10 minute drive time





Ben Craney +1 520 398 4885 ben.craney@naihorizon.com





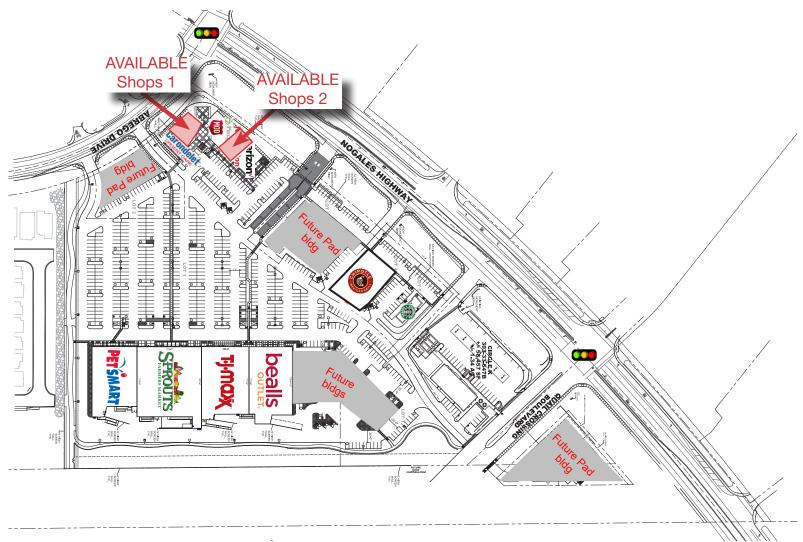
*Only available with the 2,000 SF Space



Ben Craney +1 520 398 4885 ben.craney@naihorizon.com



Site Plan





Ben Craney +1 520 398 4885 ben.craney@naihorizon.com

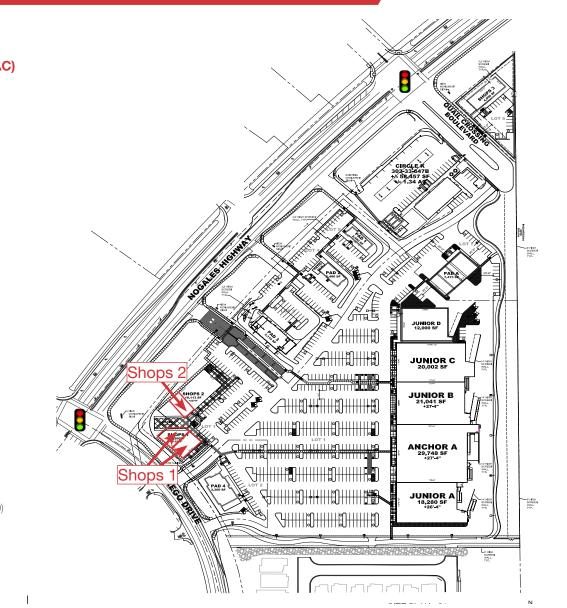
Jayme Fabe +1 520 999 3735

jayme.fabe@naihorizon.com



Site Plan

Site Area	776,826 SF (17.83 AC	
LOT 1	554,537 SF (12.73 AC)	
LOT 2	35,150 SF (.80 AC)	
LOT 3	46,249 (1.06 AC)	
LOT 4	28,818 (.66 AC)	
LOT 5	25,026 (.58 AC)	
LOT 6	24,740 (.56 AC)	
LOT 7	62,306 (1.43 AC)	
Building Area	139,426 G.S.F	
ANCHOR 'A'	29,748 S.F.	
JUNIOR 'B'	18,280 S.F.	
JUNIOR 'C'	20,002 S.F.	
JUNIOR 'D'	12,000 S.F.	
SHOPS '1'	2,000 - 5,260 S.F.	
SHOPS '2'	1,666 S.F.	
SHOPS '3'	4,000 S.F.	
PAD 'A'	7,473 S.F.	
PAD '1'	2,400 S.F.	
PAD '2'	2,400 S.F.	
PAD '3'	5,114 S.F.	
PAD '4'	3,360 S.F.	
PATIOS	3,635 S.F.	
LOT COVERAGE	16%	
PARKING REQUIRED	552 SPA (3.83/1,000)	
PARKING PROVIDED	723 spaces (4.99/1,000)	
ACCESSIBLE PARKING REQUIRED	17 spaces (2% of total)	
ACCESSIBLE PARKING PROVIDED	30 spaces	
PARKING REQUIRED LOTS 6:	13 spaces (3/1,000)	
PARKING PROVIDED LOTS 6:	15 spaces (3.7/1,000)	





Ben Craney +1 520 398 4885 ben.craney@naihorizon.com



Property Photos





Ben Craney +1 520 398 4885 ben.craney@naihorizon.com



Retailer Aerial





Ben Craney +1 520 398 4885 ben.craney@naihorizon.com



Location Map





Ben Craney +1 520 398 4885 ben.craney@naihorizon.com



Property Demographics

	3 Mile	5 Miles	10 Miles
Population			
2024 Population	21,548	41,123	62,659
2019 Population	20,223	38,571	58,573
2010 Population	17,983	34,190	51,996
Race & Ethnicity (2019)			
% White	92.91%	92.66%	87.1%
% Black	1.78%	1.91%	1.9%
% Asian	1.59%	1.67%	1.7%
% Other	1.87%	2.11%	2.93%
% Hispanic Origin	22.89%	23.25%	21.5%
Income & Education			
Median HH Income	\$55,441	\$58,852	\$60,880
Avg HH Income	\$68,403	\$73,161	\$78,363
Age			
Median Age	62.8	59.5	58.9
Households & Housing			
Households (2019)	10,142	19,195	26,580
Average Household Size	2.00	2.10	2.30
Average Housing Value	\$243,506	\$261,932	\$234,561
Growth 2019 - 2024	6.07%	6.47%	6.58%
Workplace & Workers			
Number of Businesses	451	791	947
Total Number of Employees (FTE)	4,189	7,533	9,262



Ben Craney +1 520 398 4885 ben.craney@naihorizon.com

