For Lease

Shops at Camp Lowell NWC Camp Lowell & Swan





Property Highlights

- High daytime population
- Located on Swan Road, a major north/south corridor connecting the affluent Foothills with Midtown Tucson

Availability

• Shops A:

Suite A-111: ±1,100 SF

Turnkey Former QSR Restaurant

(\$28.00/PSF NNN)

Suite A-113: ±1,080 SF

Turnkey Former QSR Restaurant

(\$28.00/PSF, NNN)

Suite A-119: ±1,635 SF

(\$18.00/PSF, NNN)

Shops B:

Suite B-100: ± 1,150 SF

(\$15.00/PSF, NNN)

Suite B-105: ± 1,200 SF

(\$15.00/PSF, NNN)



Traffic Counts	VPD
N Swan Rd	66,582
E Camp Lowell Dr	45,061

Photos

For Lease
Shops at Camp Lowell
NWC Camp Lowell & Swan
Tucson, Arizona





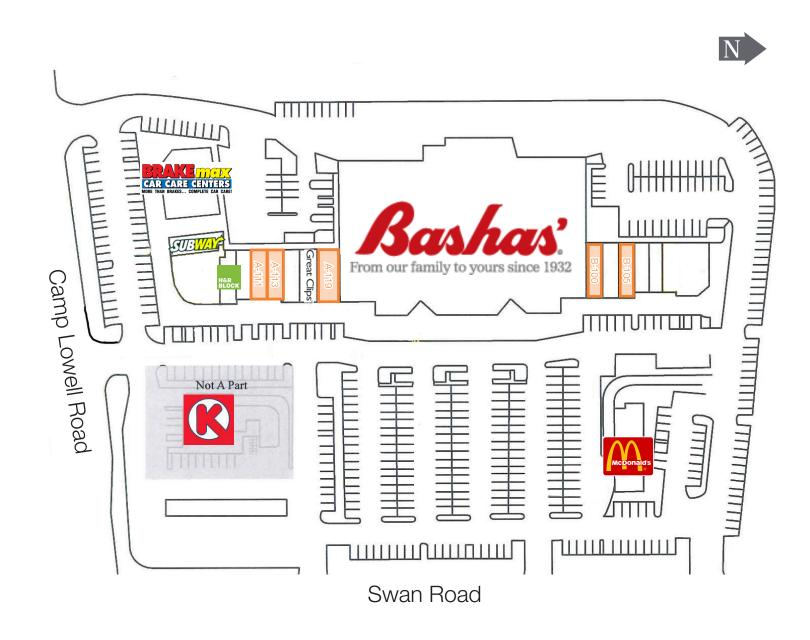




Site Plan

For Lease

Shops at Camp Lowell NWC Camp Lowell & Swan Tucson, Arizona

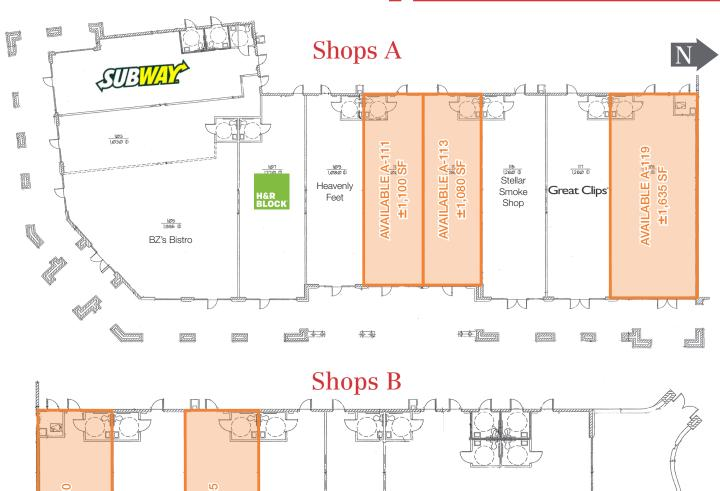


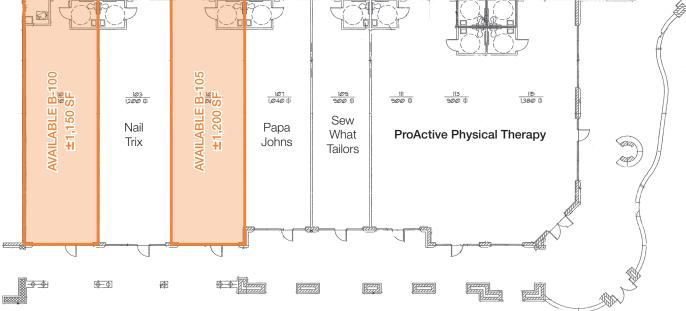


Availability

For Lease

Shops at Camp Lowell NWC Camp Lowell & Swan Tucson, Arizona







Aerial Map

For Lease
Shops at Camp Lowell
NWC Camp Lowell & Swan
Tucson, Arizona







Demographics

For Lease
Shops at Camp Lowell
NWC Camp Lowell & Swan
Tucson, Arizona

		1 Mile	3 Mile	5 Mile
HOUSEHOLDS POPULATION	2024 Total Population	10,479	90,907	259,108
	2029 Projected Population	10,380	90,215	257,346
	2024 Total Daytime Population	11,252	98,647	296,335
	2024-2029 Annual Rate	-0.19%	-0.15%	-0.14%
	2024 Estimated Median Age	45.3	42.4	39.8
	2029 Estimated Median Age	47.0	43.9	41.1
	2024 Households	5,339	46,084	123,169
	2029 Projected Households	5,407	46,800	125,470
	2024-2029 Annual Rate	0.19%	0.22%	0.26%
	2024 Average Household Size	1.91	1.93	2.00
	2029 Average Household Size	1.87	1.88	1.95
)ME	2024 Household by Income	\$96,976	\$84,803	\$88,546
INCOME	2029 Household by Income	\$116,391	\$100,999	\$104,938
HOUSING	2024 Housing Units	5,724	50,146	135,252
	2024 Owner Occupied Units	52.9%	43.1%	45.9%
	2024 Renter Occupied Units	40.4%	48.8%	45.2%
	2029 Housing Units	5,772	50,706	137,147
	2029 Owner Occupied Housing Units	57.3%	46.8%	49.3%



T15-04-009