# MG Commercial



## 1051 TEN ROD ROAD

North Kingstown, RI 02852

#### **DAN FEINER**

Vice President 401.751.3200 x3310 dan@mgcommercial.com

#### MG COMMERCIAL

365 Eddy Street, Penthouse Suite Providence, RI 02903 401.751.3200 | mgcommercial.com

### **PROPERTY SUMMARY**



#### **LOCATION DESCRIPTION**

Wickford Junction Shopping Center is strategically located directly at a signalized intersection on Ten Rod Road (RT 102) with great highway access from exit 3A off of busy RT 4. Wickford Junction shopping center is a Walmart anchored center adjacent to an Amtrak transportation hub catering to South County. There is dense traffic and strong income within the trade area.

#### **PROPERTY HIGHLIGHTS**

- · Walmart Anchored Shopping Center
- Area Retailers Include Stop & Shop, Home Depot, Starbucks, and Wendy's
- Located at a Traffic Light
- · Plenty of Parking, Dense Traffic and Strong Incomes
- Various Floor Plans to Choose From
- End Cap Space Available

#### DAN FEINER

Vice President 401.751.3200 x3310 dan@mgcommercial.com

#### PROPERTY DESCRIPTION

Join this vibrant and active shopping center with Walmart, Petco, Staples, Anytime Fitness and Navigant Bank. Nice storefront façades, easy highway access and plenty of storefront parking.

#### **OFFERING SUMMARY**

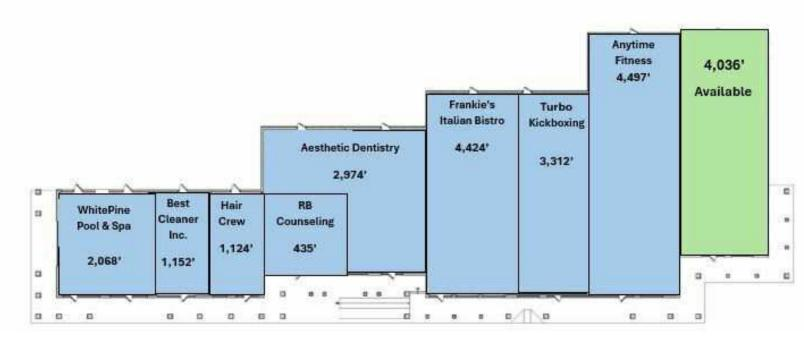
Lease Rate:	\$15.00 SF/yr (NNN)
Available SF:	4,036 SF
Building Size:	24,602 SF

DEMOGRAPHICS	2 MILES	5 MILES	7 MILES
Total Households	2,696	14,631	30,393
Total Population	6,570	34,685	72,462
Average HH Income	\$114,564	\$117,838	\$112,027


365 Eddy Street, Penthouse Suite Providence, RI 02903 mgcommercial.com



## **ADDITIONAL PHOTOS**





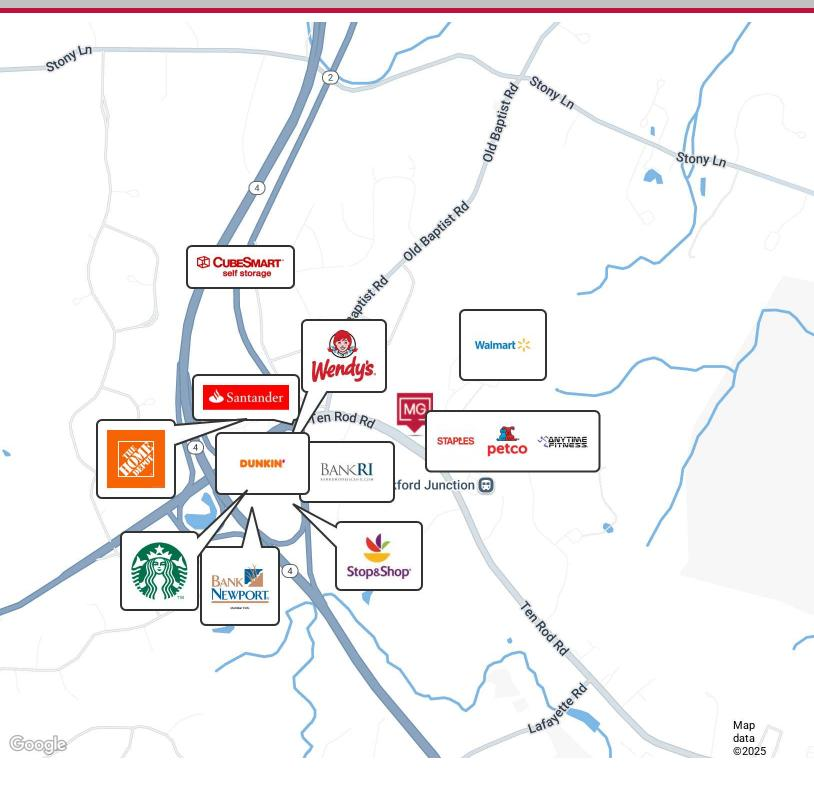


#### DAN FEINER

Vice President 401.751.3200 x3310 dan@mgcommercial.com 365 Eddy Street, Penthouse Suite Providence, RI 02903 mgcommercial.com



## **RETAILER MAP**



#### DAN FEINER

Vice President 401.751.3200 x3310 dan@mgcommercial.com 365 Eddy Street, Penthouse Suite Providence, RI 02903 mgcommercial.com

