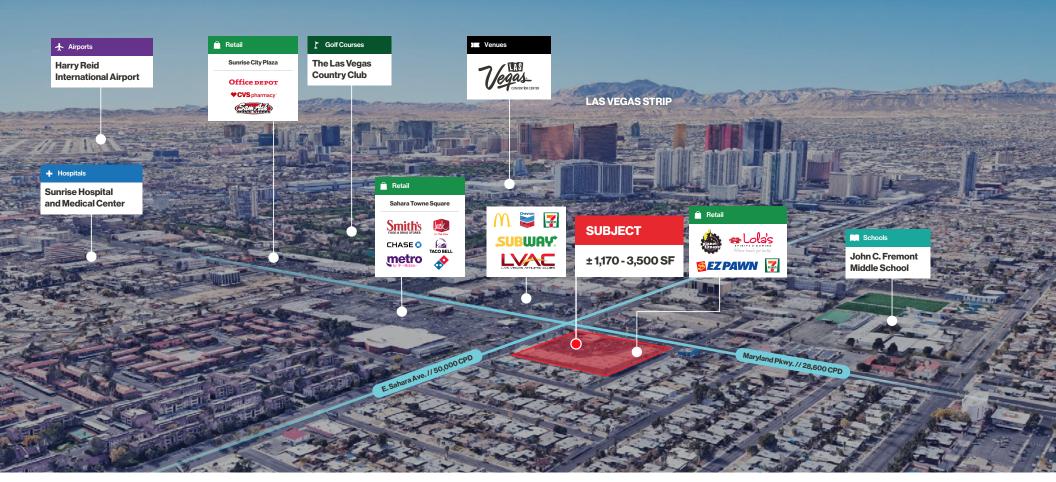
#### For Lease

# **A-Mall Shopping Center**





1205 E. Sahara Ave. Las Vegas, NV 89104

#### Landon Tenwolde

Senior Associate 702.954.4141 Itenwolde@logicCRE.com S.0184822

#### **Sean Margulis**

Founding Partner 702.954.4102 smargulis@logicCRE.com S.0070247

### Listing Snapshot



Contact Broker Lease Rate



.

**± 1,170 - 3,500 SF** Available Square Footage

# **Property Highlights**

- ± 3,500 SF second generation restaurant space available
- Located at the signalized intersection of E. Sahara Ave. and S. Maryland Pkwy.
- Strong traffic counts exceeding ± 78,600 CPD
  - E. Sahara Ave.: ± 50,000 CPD
  - S. Maryland Pkwy.: ± 28,600 CPD

- In proximity to the Las Vegas County Club, The Las Vegas Strip, and Sunrise Hospital & Medical Center with ± 650 beds and ± 3,000 employees
- Join Planet Fitness, Cricket Wireless, Jackson Hewitt Tax Services, EZ Pawn, Miz Lola's and more

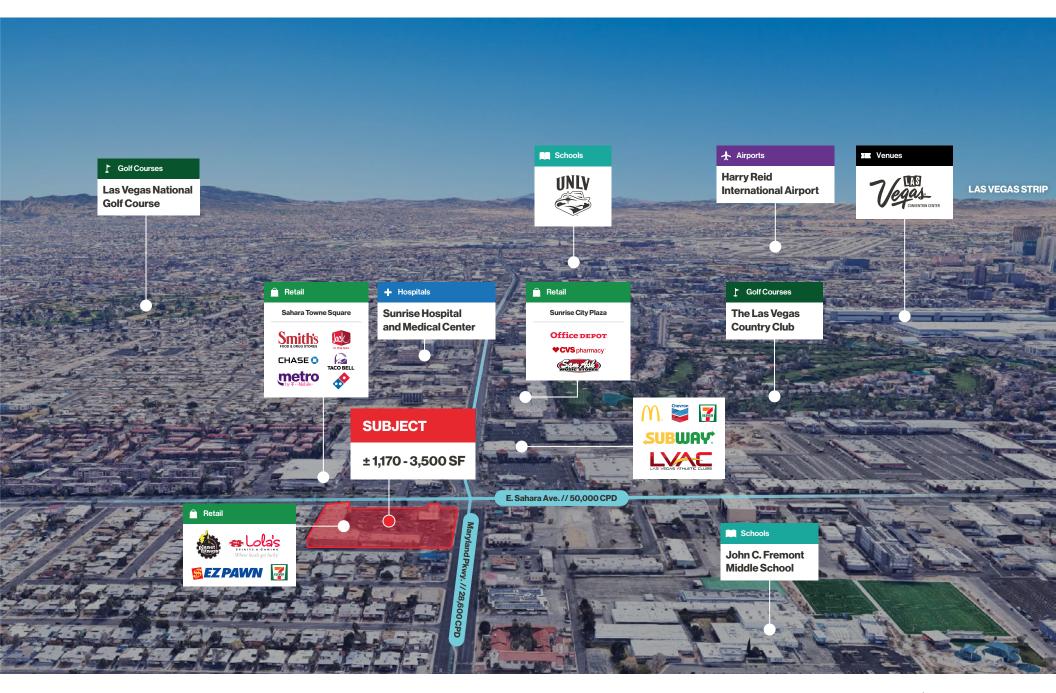
## Demographics

	1-mile	3-mile	5-mile
2023 Population	24,054	177,784	509,357
2023 Average Household Income	\$68,412	\$58,518	\$60,555
2023 Total Households	9,935	76,755	193,981





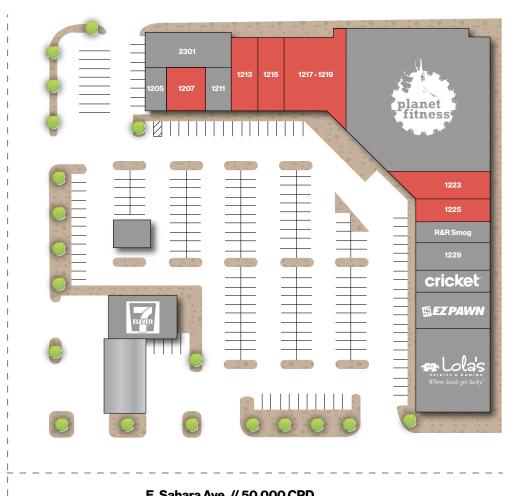
**3D** Aerial



# Site Plan

Suite	Tenant	SF
2301	Washtub Laundromat	±2,544 SF
1205	Jackson Hewitt Tax Services	±1,367SF
1207 - 1209	AVAILABLE	± 1,170 SF
224	Express Auto Insurance	±579 SF
1213	AVAILABLE	± 1,680 SF
1215	AVAILABLE	± 1,680 SF
1217 - 1219	AVAILABLE	±3,500 SF
221	Planet Fitness	±17,822 SF
1223	AVAILABLE	±2,635 SF
1225	AVAILABLE	± 1,415 SF
1227	R&R Smog	±1,333 SF
1229	Barbershop	±1,680 SF
1231	Cricket Cell	± 1,175 SF
1233 - 1237	EZ Pawn	±6,010 SF
1243	Miz Lola's	±4,744 SF

S. Maryland Pkwy. // 28,600 CPD



E. Sahara Ave. // 50,000 CPD

Ν A







# LOGIC Commercial Real Estate Specializing in Brokerage and Receivership Services





Join our email list and connect with us on LinkedIn

The information herein was obtained from sources deemed reliable; however LOGIC Commercial Real Estate makes no guarantees, warranties or representation as to the completeness or accuracy thereof.

For inquiries please reach out to our team.

#### Landon Tenwolde

Senior Associate 702.954.4141 Itenwolde@logicCRE.com S.0184822

#### **Sean Margulis**

Founding Partner 702.954.4102 smargulis@logicCRE.com S.0070247