OFFICE FOR LEASE CATON 95 OFFICE PARK

1501 - 1531 S. Edgewood St., Baltimore, MD 21227

Available: 1,114 - 4,536 SF



Frederick Ave

MORRELL PARK

WEST

Lansdowne Rd

W Pratt St

3

295

WESTPORT

CARROLL PARK

(295)

Map data ©2024 Google



UPLANDS

BEECHFIELD

(372)

Arbutus

Frederick Ave CARROLL

VIOLETVILLE

Benson Ave

Ave

1 ale

LISTING DATA

AVAILABLE SF: 1,114 - 4,536 SF

PROPERTY HIGHLIGHTS

- Caton 95 Office Park consist of three single story office buildings totaling 47,378 sf
- Direct suite entry for all suites
- Hub Zone
- Zone: OIC
- 15' Clear
- All spaces are separately metered with direct HVAC controls
- Conveniently located at Caton Avenue and I-95
- MTA Access
- \$18.25 plus utilities and janitorial

Kate Jordan, SIOR Principal 410.336.5314 kjordan@lee-associates.com Marley Welsh, SIOR Principal 443.741.4050 mwelsh@lee-associates.com

All information furnished regarding property for sale, rental or financing is from sources deemed reliable, but no warranty or representation is made to the accuracy thereof and same is submitted to errors, omissions, change of price, rental or other conditions prior to sale, lease or financing or withdrawal without notice. No liability of any kind is to be imposed on the broker herein

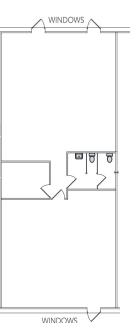
ANOR

1501 - 1531 S. Edgewood St., Baltimore, MD 21227

Available: 1,114 - 4,536 SF



1501 S. Edgewood, Suite B 2,032 SF



| SUITE | SIZE (SF) | LEASE TYPE | LEASE RATE | DESCRIPTION |
|-------------------------|-----------|----------------|---------------|-----------------------|
| 1501 S Edgewood Suite B | 2,032 SF | Modified Gross | \$18.25 SF/yr | Available immediately |

Kate Jordan, SIOR Principal 410.336.5314 kjordan@lee-associates.com Marley Welsh, SIOR Principal 443.741.4050 mwelsh@lee-associates.com

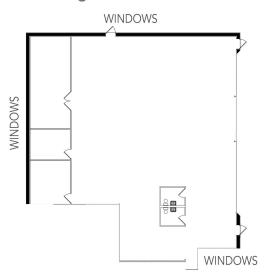
All information furnished regarding property for sale, rental or financing is from sources deemed reliable, but no warranty or representation is made to the accuracy thereof and same is submitted to errors, omissions, change of price, rental or other conditions prior to sale, lease or financing or withdrawal without notice. No liability of any kind is to be imposed on the broker herein

1501 - 1531 S. Edgewood St., Baltimore, MD 21227

Available: 1,114 - 4,536 SF



1501 S. Edgewood, Suite F 4,536 SF



| SUITE | SIZE (SF) | LEASE TYPE | LEASE RATE | DESCRIPTION |
|-------------------------|-----------|----------------|---------------|-----------------------|
| 1501 S Edgewood Suite F | 4,536 SF | Modified Gross | \$18.25 SF/yr | Available immediately |

Kate Jordan, SIOR Principal 410.336.5314 kjordan@lee-associates.com Marley Welsh, SIOR Principal 443.741.4050 mwelsh@lee-associates.com

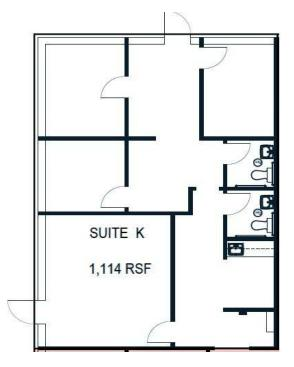
All information furnished regarding property for sale, rental or financing is from sources deemed reliable, but no warranty or representation is made to the accuracy thereof and same is submitted to errors, omissions, change of price, rental or other conditions prior to sale, lease or financing or withdrawal without notice. No liability of any kind is to be imposed on the broker herein.

OFFICE FOR LEASE CATON 95 OFFICE PARK

1501 - 1531 S. Edgewood St., Baltimore, MD 21227

Available: 1,114 - 4,536 SF





| SUITE | SIZE (SF) | LEASE TYPE | LEASE RATE | DESCRIPTION |
|-------------------------|-----------|----------------|---------------|-------------|
| 1521 S Edgewood Suite K | 1,114 SF | Modified Gross | \$18.25 SF/yr | Date TBD |

Kate Jordan, SIOR Principal 410.336.5314 kjordan@lee-associates.com Marley Welsh, SIOR Principal 443.741.4050 mwelsh@lee-associates.com

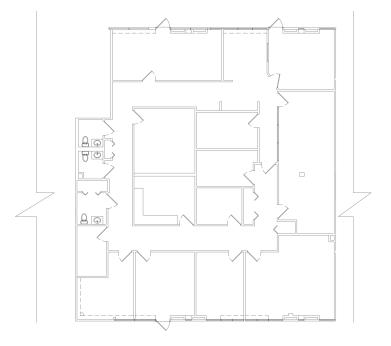
All information furnished regarding property for sale, rental or financing is from sources deemed reliable, but no warranty or representation is made to the accuracy thereof and same is submitted to errors, omissions, change of price, rental or other conditions prior to sale, lease or financing or withdrawal without notice. No liability of any kind is to be imposed on the broker herein.

OFFICE FOR LEASE CATON 95 OFFICE PARK

1501 - 1531 S. Edgewood St., Baltimore, MD 21227

Available: 1,114 - 4,536 SF





SUITE "P" EXISTING FLOOR PLAN

| SUITE | SIZE (SF) | LEASE TYPE | LEASE RATE | DESCRIPTION |
|-------------------------|-----------|----------------|---------------|-----------------------|
| 1531 S Edgewood Suite P | 3,540 SF | Modified Gross | \$18.25 SF/yr | Available Immediately |

Kate Jordan, SIOR Principal 410.336.5314 kjordan@lee-associates.com Marley Welsh, SIOR Principal 443.741.4050 mwelsh@lee-associates.com

All information furnished regarding property for sale, rental or financing is from sources deemed reliable, but no warranty or representation is made to the accuracy thereof and same is submitted to errors, omissions, change of price, rental or other conditions prior to sale, lease or financing or withdrawal without notice. No liability of any kind is to be imposed on the broker herein.