

Heavy Manufacturing Building on 9.25 Acres for Sale or Sublease, Room for Expansion

Building: 93,000 SF Total

90,900 SF (Warehouse), 1,200 SF (Office)

Land: 9.25 Acres

Docks/OH Doors: 2/3

Clearance: 14' to 19'

Utilities: Municipal water and sewer

Power: 3000A/480V/3Ph

HVAC: Air make up units and natural gas unit heaters

Lighting: LED
Parking: 100 Spaces
Sub-Lease Rate: \$2.50 PSF NNN

List Price: Contact Broker for Details

Details:

Heavy manufacturing building situated on 9.25 acres with room for expansion. Frontage on I-94 and within 2 miles of US-31. Building is 93,000 total square feet and features 1,200 SF of office space, a 500 SF heated and air conditioned lab, and a 400 SF break room. Access to warehouse via two recessed loading docks with levelers and three grade level overhead doors. Heavy power 3000A/480V/3Ph. Municipal water and sewer. Air compressor included.

VIEW PROPERTY ONLINE



NICressy

P 574.271.4060 | CRESSY.COM | CONNECT WITH US! (a) 200 N. Church St., Suite 200, Mishawaka, IN 46544

Cressy Commercial Real Estate is a Minority Business Enterprise (MBE) as well as certified by the National Native American Supplier Council (NNASC).



Information furnished regarding property for sale, rental or financing is from sources deemed reliable. But no warranty or representation is made as to the accuracy thereof and same is submitted subject to errors, omissions, change of price, rental or other conditions, prior sale, leased, financing or withdrawal without notice. No liability of any kind is to be imposed on the broker herein. NAI Cressy is the Global Brokerage Division of Cressy Commercial Real Estate.

Ryan Gableman, CCIM/SIOR Senior Broker, Principal D 574.485.1502 | C 574.215.0336 rgableman@cressy.com


PROPERTY PHOTOS

INDUSTRIAL BUILDING AVAILABLE


2200 E. Empire Ave. | Benton Harbor, MI 49022









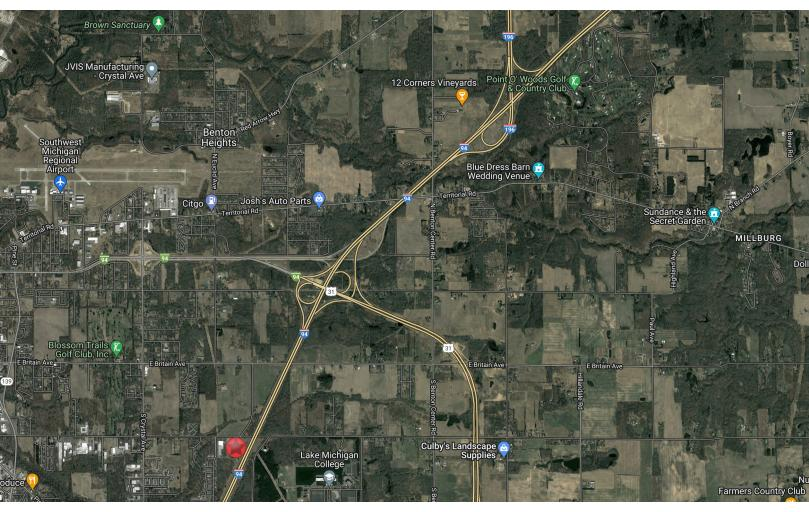




LOCATION OVERVIEW

INDUSTRIAL BUILDING AVAILABLE

2200 E. Empire Ave. | Benton Harbor, MI 49022



- Surrounded by commercial businesses, retailers and other industrial users.
- Great location on Empire Avenue with frontage on I-94.
- Located two miles from US-31 and four miles from I-196 providing easy access to major cities in all directions.
- 83 miles to Grand Rapids, 99 miles to Chicago, 126 miles to Fort Wayne, and 187 miles to Detroit.

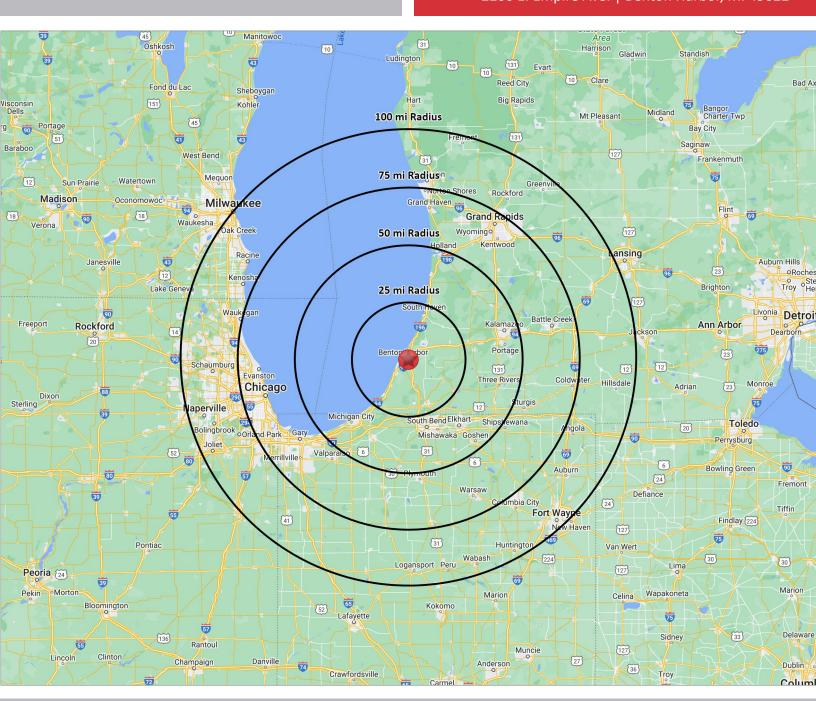




DRIVE TIME

INDUSTRIAL BUILDING AVAILABLE

2200 E. Empire Ave. | Benton Harbor, MI 49022



DISTANCE TO MAJOR CITIES

GRAND RAPIDS, MI	82 MILES	TOLEDO, OH	187 MILES
CHICAGO, IL	99 MILES	DETROIT, MI	187 MILES
FORT WAYNE, IN	123 MILES	MILWAUKEE, WI	198 MILES
INDIANAPOLIS, IN	183 MILES	CINCINNATI, OH	281 MILES

