3400, 3440, and 3480 W. Warner Ave. Santa Ana, CA 92704





3400, 3440, and 3480 W. Warner Ave. Santa Ana, CA 92704



PROPERTY HIGHLIGHTS

- High-Profile ±100K SF Multi-Tenant Industrial Office Park
- Onsite Self-Storage Facility (±700-Units)
- Expansive Street Frontage on W. Warner Avenue
- Ample Parking to Support a Variety of Uses (up to 4:1,000)

- High-Traffic Location off Warner Ave. and Harbor Blvd.
- Proactive and Responsive Ownership
- Recent ±\$1.5 Million Renovation w/ New Parking Lot Gates for After-Hours Access Control, New Landscaping, Lighting, and Security Cameras

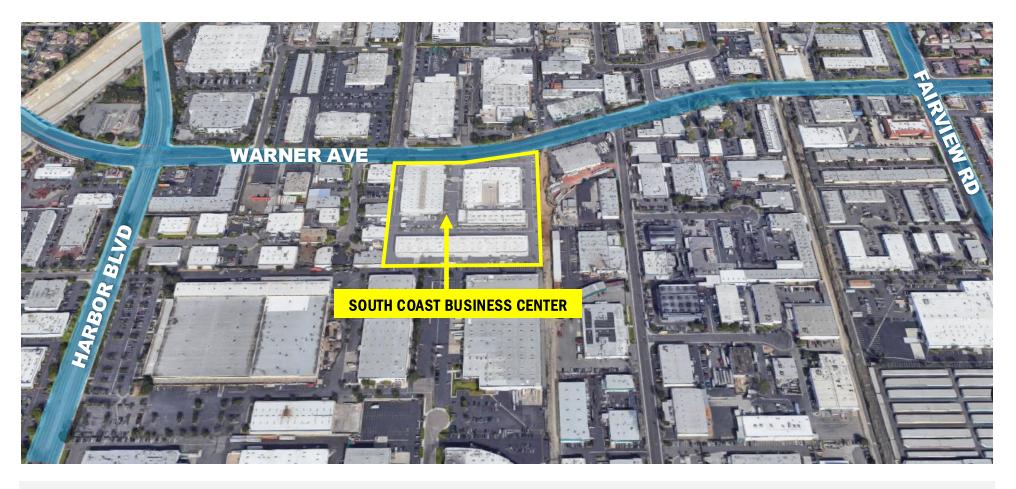








3400, 3440, and 3480 W. Warner Ave. Santa Ana, CA 92704



NEARBY BUSINESSES & SERVICES

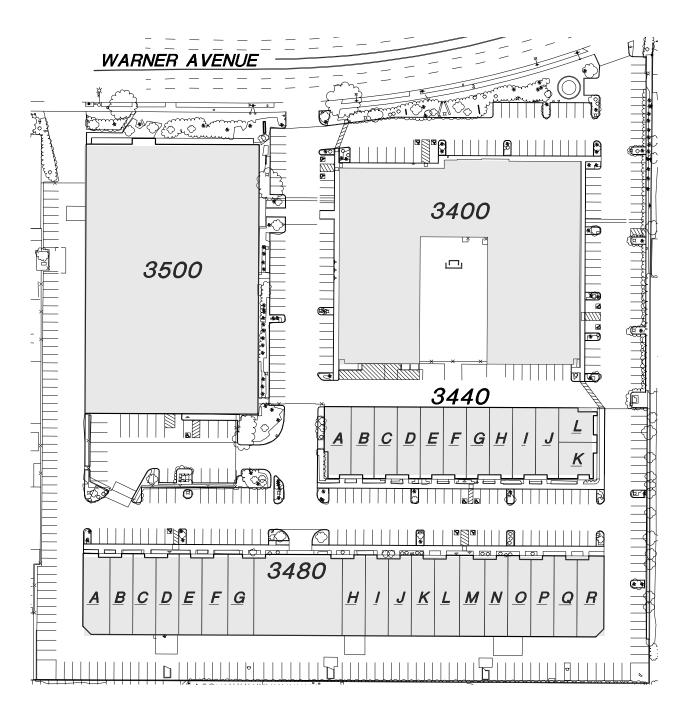
- Fountain Valley Regional Hospital
- Santa Ana Police Department
- Costco
- Home Depot

- USPS Distribution Center
- South Coast Plaza
- SOCO & The OC Mix
- Waba Grill

- Suzy's Cafe
- Duke's Charbroiler
- Del Tao
- Planet 13

- Santa Ana River Brewing
- El Tapatio
- Hello Donuts
- Circle K & 7 Eleven

3400, 3440, and 3480 W. Warner Ave. Santa Ana, CA 92704



3400, 3440, and 3480 W. Warner Ave. Santa Ana, CA 92704





AVAILABLE FOR LEASE

• **Building:** 3440

• Unit: N/A

• Size: N/A

• Type: Warehouse w/ Office

• Access: ± 12' Roll-Ups

• Clearance: ± 14' - 16'

• Loading: Ground-Level

• Fire Sprinklers: Yes

 Rate: \$1.95/SF IG Tenant pays electric meter direct to SCE.
Water and trash included in base rent. No initial CAM.

3400, 3440, and 3480 W. Warner Ave. Santa Ana, CA 92704





AVAILABLE FOR LEASE

• **Building:** 3480

• Units: A & O

• Size: Unit A 2,230 – 4,246 SF Unit 0 2,016 SF

• Type: Warehouse w/ Office

• Access: ± 12' Roll-Ups

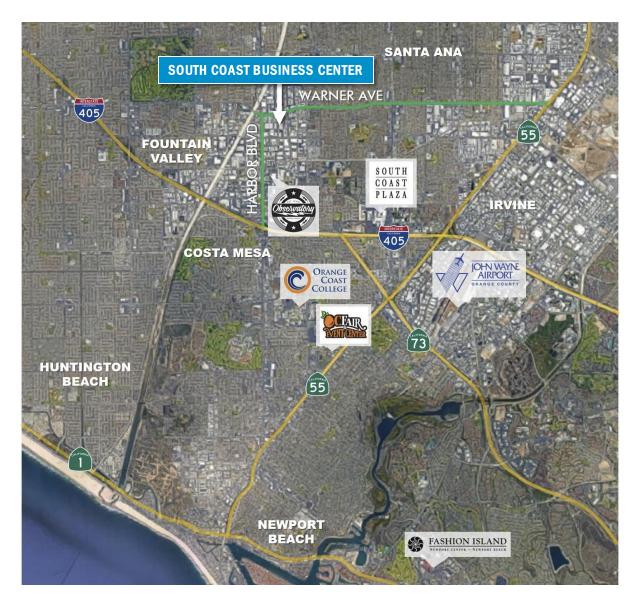
• Clearance: ± 14' - 16'

• Loading: Ground-Level

• Fire Sprinklers: Yes

 Rate: \$1.95/SF IG Tenant pays electric meter direct to SCE.
Water and trash included in base rent. No initial CAM.

3400, 3440, and 3480 W. Warner Ave. Santa Ana, CA 92704



LOCATION HIGHLIGHTS

- Immediate access to I-405, 55, and 73 Freeways
- Located within the Santa Ana "Enterprise Zone"
- Close proximity to South Coast Plaza, John Wayne Airport, and Fountain Valley Regional Hospital
- Centrally located in the heart of Orange County near several major tourism destinations including:
 - Disneyland
 - OC Fair & Events Center
 - · The Observatory
 - Anaheim Convention Center
 - Fashion Island



Kyle Desmet 949-694-6556 kyled@mrc1.com This information has been obtained from sources believed reliable, but has not been verified for accuracy or completeness. You should conduct a careful, independent investigation of the property and verify all information. Any reliance on this information is solely at your own risk. All marks displayed on this document are the property of their respective owners, and the use of such logos does not imply any affiliation with or endorsement of Meadows Asset Management.