

\$25.00 SF/yr (NNN)

Retail/Office space with C3 Zoning located in one of Chicago's strongest trade areas in Lincoln Park within the North Avenue / Clybourn / Halsted Corridor. Space is 1,821 sq.ft. and can be combined with the former pizza restaurant for a total of 3,631 sq.ft. Located at the base of a distinctive one-of-a-kind 98 micro-unit newer construction development.

This document/email has been prepared by Colliers for advertising and general information only. Colliers makes no guarantees, representations or warranties of any kind, expressed or implied, regarding the information including, but not limited to, warranties of content, accuracy and reliability. Any interested party should undertake their own inquiries as to the accuracy of the information. Colliers excludes unequivocally all inferred or implied terms, conditions and warranties arising out of this document and excludes all liability for loss and damages arising there from. This publication is the copyrighted property of Colliers and /or its licensor(s). © 2022. All rights reserved.

Contact us:

Chris Irwin

Senior Vice President 847 698 8193 Chris.Irwin@Colliers.com

Zachary Ofner

Associate 847 444 5704 Zachary.Ofner@Colliers.com

Colliers colliers.com/chicago

EXECUTIVE SUMMARY





Lease Rate

\$25.00 SF/YR NNN

OFFERING SUMMARY

Building Size:	3,631 SF
Available SF:	821 - 3,631 SF
Taxes:	\$6.50 PSF
Operating Expenses:	\$1.50 PSF
Year Built:	2017
Zoning:	C3-5
Market:	Chicago
Submarket:	Lincoln Park

PROPERTY OVERVIEW

Retail / Office space with C3 Zoning located in one of Chicago's strongest trade areas in Lincoln Park within the North Avenue / Clybourn / Halsted Corridor. Space is 1,821 sq.ft. and can be combined with the former pizza restaurant for a total of 3,631 sq.ft. Located at the base of a distinctive one-of-a-kind 98 micro-unit newer construction development, adjacent to SoNu West luxury Condominiums and SoNo East Apartments. One block from Whole Foods, New City and CTA.

PROPERTY HIGHLIGHTS

- New Construction
- At the Base of 98-Unit Development
- **High Visibility**
- Large Windows
- High Ceilings

Chris Irwin

Senior Vice President 847.698.8193 Chris.Irwin@Colliers.com










Zachary Ofner



INTERIOR





Space is divisible and can be delivered in a Vanilla Box or 'AS IS'.

Chris Irwin

Senior Vice President 847.698.8193

Chris.Irwin@Colliers.com







Zachary Ofner

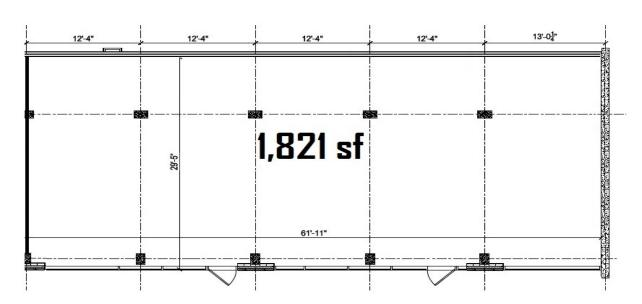
Associate 847.444.5704

Zachary.Ofner@Colliers.com

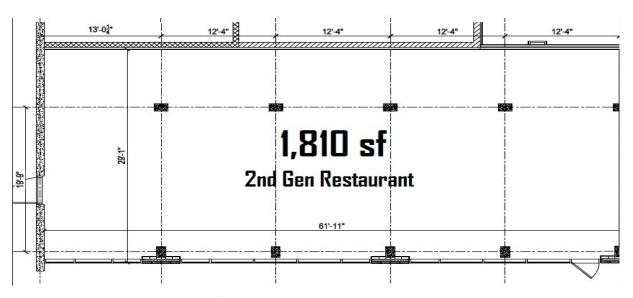
in



FLOOR PLANS FOR 1519 & 1521 FREMONT



1519 North Fremont Street



1521 North Fremont Street

Storefront photo of current tenant and the Available Space floor plan.

Chris Irwin

Senior Vice President 847.698.8193

Chris.Irwin@Colliers.com





Zachary Ofner Associate


847.444.5704

Zachary.Ofner@Colliers.com

in



AREA CO-TENANCY





Chris Irwin

Senior Vice President 847.698.8193 Chris.Irwin@Colliers.com









Zachary Ofner



RETAIL MAP



Chris Irwin

Senior Vice President 847.698.8193 Chris.Irwin@Colliers.com





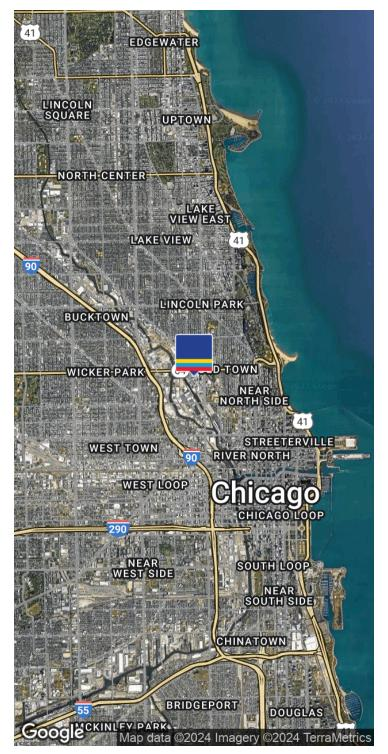


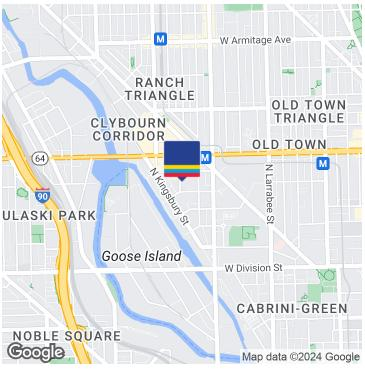


Zachary Ofner



LOCATION MAPS





LOCATION OVERVIEW

Located 2 miles north of downtown, Lincoln Park borders Old Town, River North and the Gold Coast to the south, Bucktown and Wicker Park to the west and Lakeview and North Center to the north. Lincoln Park has a walkability score of 95 as well as excellent transit options including the brown line, red line purple express and many bus routes. Lincoln Park is one of the most affluent neighborhoods in Chicago. The neighborhood includes upscale national retailers, local retailers, boutiques, restaurants, coffee shops, bars, clubs and theaters. It is densely populated with young professionals, recent college graduates and families.

Chris Irwin

Senior Vice President 847.698.8193 Chris.Irwin@Colliers.com





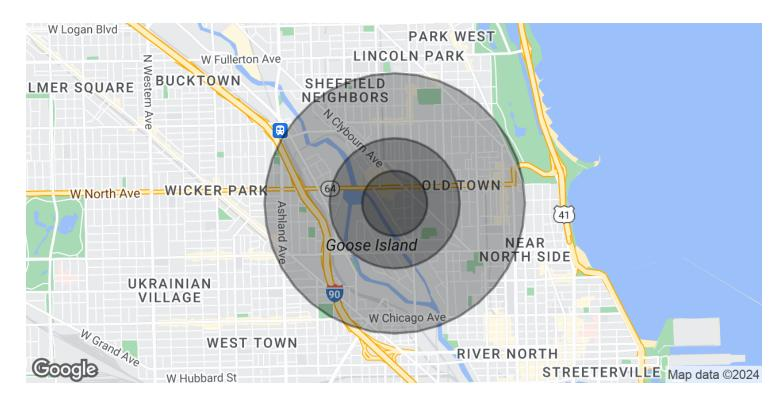




Zachary Ofner



DEMOGRAPHICS MAP & REPORT



POPULATION	0.25 MILES	0.5 MILES	1 MILE
Total Population	1,247	6,569	43,576
Average age	31.2	32.2	31.0
Average age (Male)	32.6	33.3	31.1
Average age (Female)	30.5	31.6	30.9

HOUSEHOLDS & INCOME	0.25 MILES	0.5 MILES	1 MILE
Total households	580	3,037	19,422
# of persons per HH	2.2	2.2	2.2
Average HH income	\$128,905	\$158,694	\$139,336
Average house value	\$609,089	\$678,839	\$700,790

^{*} Demographic data derived from 2020 ACS - US Census

Chris Irwin

Senior Vice President 847.698.8193 Chris.Irwin@Colliers.com









Zachary Ofner

