



PROPERTY HIGHLIGHTS

Address: 12209 NW 106 Court, Suite 104

Medley, FL 33178

Folio Number: 22-2029-033-0040

Year Built: 2007 **Square Footage:** 1,440

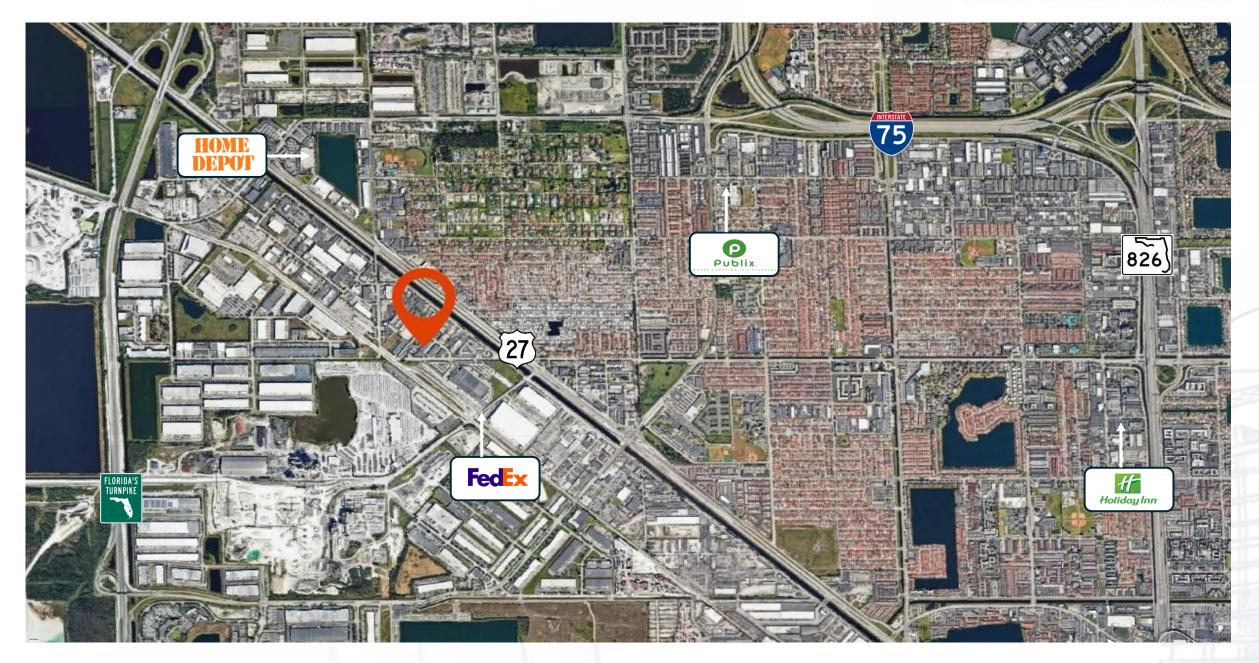
7100 Industrial – Light Manufacturing **Zoning:**

2 parking spaces Parking:

ASKING PRICE: \$518,400.00 / \$360.00/SF

Great opportunity to start or expand your business in this immaculate flex/warehouse condo! Featuring warehouse space, private offices, kitchen, and bathroom!



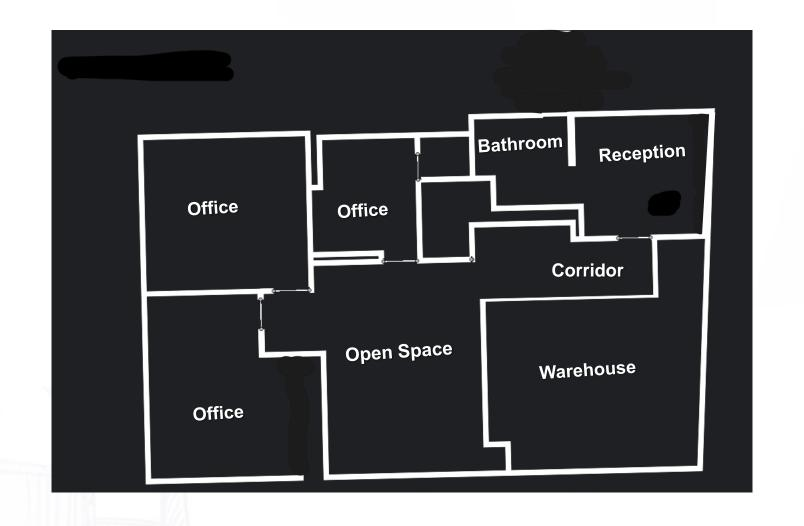


DEMOGRAPHICS

| RADIUS | 1 MILE | 3 MILE | 5 MILE |
|----------------------------|--------|---------|---------|
| Population | | | |
| 2010 Population | 8,484 | 108,422 | 291,284 |
| 2023 Population | 7,373 | 103,812 | 276,137 |
| 2028 Population Projection | 7,056 | 101,504 | 269,435 |
| Annual Growth 2010-2023 | -1.0% | -0.3% | -0.4% |
| Annual Growth 2023-2028 | -0.9% | -0.4% | -0.5% |
| Households | | | |
| 2010 Households | 2,277 | 34,205 | 97,447 |
| 2023 Households | 1,899 | 31,936 | 90,496 |
| 2028 Household | | | |
| Projection | 1,799 | 31,058 | 87,904 |
| Annual Growth 2010-2023 | 0.2% | 0.1% | 0.0% |
| Annual Growth 2023-2028 | -1.1% | -0.6% | -0.6% |
| Avg Household Size | 3.30 | 3.10 | 3.00 |
| Avg Household Vehicles | 2.00 | 2.00 | 2.00 |
| | | | |


| RADIUS | 1 MILE | 3 MILE | 5 MILE |
|----------------------------|-----------|-----------|-----------|
| Housing | | | |
| Median Home Value | \$329,600 | \$338,134 | \$360,068 |
| Median Year Built | 1990 | 1994 | 1988 |
| Owner Occupied Households | 1,380 | 17,627 | 44,777 |
| Renter Occupied Households | 419 | 13,431 | 43,127 |
| Household Income | | | |
| < \$25,000 | 133 | 5,672 | 18,658 |
| \$25,000 - 50,000 | 455 | 6,829 | 19,298 |
| \$50,000 - 75,000 | 360 | 6,021 | 16,595 |
| \$75,000 - 100,000 | 284 | 4,456 | 12,102 |
| \$100,000 - 125,000 | 248 | 3,494 | 8,626 |
| \$125,000 - 150,000 | 120 | 1,954 | 4,645 |
| \$150,000 - 200,000 | 150 | 2,075 | 5,750 |
| \$200,000+ | 149 | 1,435 | 4,822 |
| Avg Household Income | \$96,664 | \$80,632 | \$79,273 |
| Median Household Income | \$75,132 | \$64,082 | \$59,966 |


| PROPERTY ADDRESS | LAST SALE DATE | LAST SALE PRICE | PRICE PER SF | SQUARE FOOTAGE | YEAR BUILT |
|-----------------------------|-------------------|-----------------|--------------|----------------|------------|
| 11395 NW 122 ST #3 | 5/20/2024 | \$825,000.00 | 376.37 | 2192 | 2007 |
| 12605 NW 115 AVE UNIT B-106 | 5/7/2024 | \$1,525,000.00 | 312.82 | 4875 | 2007 |
| 11417 NW 122 ST #14 | 3/21/2024 | \$750,000.00 | 342.15 | 2192 | 2007 |
| 10601 NW 122 ST #13 | 12/12/2023 | \$420,000.00 | 401.91 | 1045 | 2007 |
| 12601 NW 115 AVE UNIT A-110 | 11/6/2023 | \$1,400,000.00 | 320 | 4375 | 2007 |
| 11411 NW 122 ST #17 | 9/15/2023 | \$750,000.00 | 342.15 | 2192 | 2007 |



FOR Virtual Tour CLICK HERE


PHOTOS ALLEN MORRIS COMPANY





PHOTOS ALLEN MORRIS COMPANY





ALLEN MORRIS COMPANY

Thad Adams

Managing Director, Brokerage Services tadams@allenmorris.com
(305) 799-5600

Rafael Del Rosal

Associate Vice President rdrosal@allenmorris.com (954) 681-2257

Maricarmen Cabrera

Senior Associate, Brokerage Services mcabrera@allenmorris.com (786) 378-9638

Fabiana Solanilla

Associate, Brokerage Services fsolanilla@allenmorris.com (305) 323-3640

Disclaimer: Neither the Owner or The Allen Morris Company nor any of their respective directors, officers, affiliates or representatives make any representation or warranty, expressed or implied, as to the accuracy or completeness of this offering any of its contents, and no legal commitment or obligation shall arise by reason of your receipt of this information or use of its contents; and you are to rely solely on your investigations and inspections of the Property in evaluating a possible purchase of the real property.