

1595, 1951, 1605 & 1611 N NATIONAL AVE INDUSTRIAL SITE CHEHALIS, WASHINGTON



Kelsey Oran, Managing Broker 425.790.2081 kelsey@hancockre.com

## **PROPERTY SUMMARY**







#### **Overview**

Industrial site with 18 buildings on 46.35 acres, including warehouse with high power capabilities, high capacity storage, executive office spaces, secure fenced paved parking lot and gravel yard.

Strategically located near the Ports of Olympia, Longview and Kalama with rail served yard. Just half a mile east of Interstate 5, this industrial site is situated among the city of Chehalis industrial corridor.

For full financial analysis, contact kelsey@hancockre.com.

### **Property Highlights**

- Industrial site with two professional office buildings on 46.35 ac
- Convenient access off of Interstate 5
- Zoned IH / CG
- BNSF rail served
- Wetlands delineation report on file
- List price: \$9,500,000

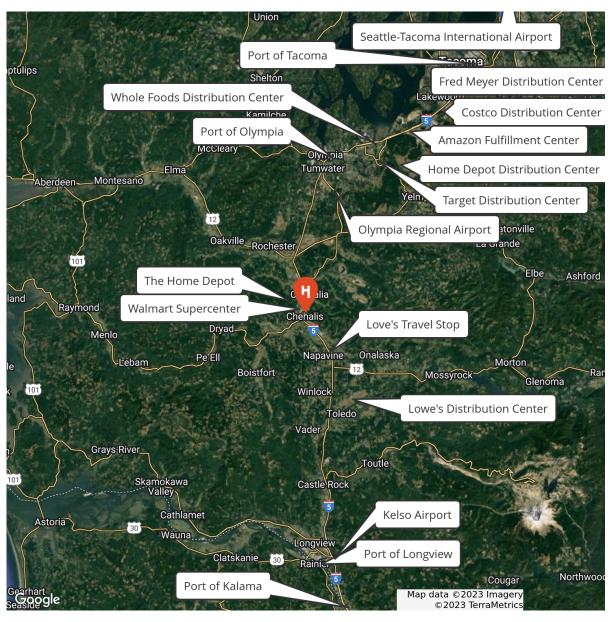
# **AREA OVERVIEW**





## **LOCATION MAP**

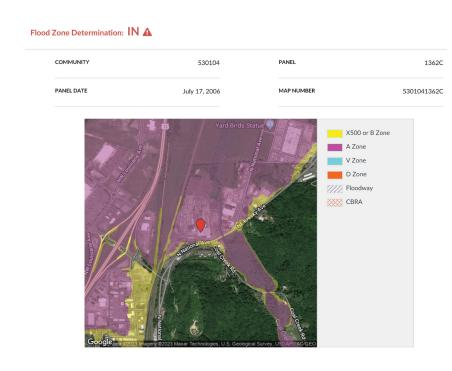




# **MAPS**

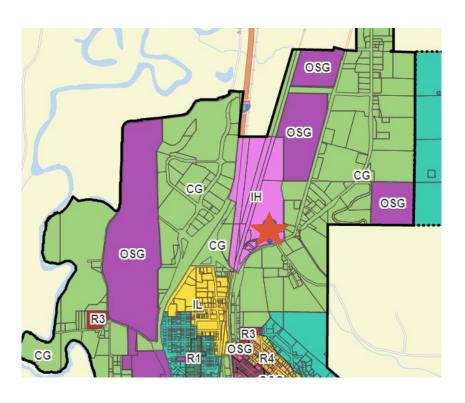


#### Flood Map



Wetlands delineation report on file

#### **Zoning Map**



Site is zoned IH / CG (source: ci.chehalis.wa.us/building/maps)

## **CITY OVERVIEW**









#### **About Chehalis**

The cities of Chehalis and Centralia are located on the west side of Lewis County. This is a vibrant and growing area. The two cities are centrally located between Seattle and Portland, yet each town has their distinct personalities. Chehalis offers a quaint downtown, the bright and active Penny Park, museums and is the eastern starting point for Willapa Trail that winds along a former railroad track to the coast. Centralia is home to Centralia Community College, an historic downtown, and Borst Park.

The towns are surrounded by farmland and forests offering a respite from urban life yet still an easy commute to Olympia.

### **Doing Business in Chehalis**

Low business costs and easy access to Interstate 5 and major transportation hubs make this region a dynamic location for business. Chehalis' focus on workforce development, along with close proximity to colleges and universities, provides qualified employees. Paired with a high quality of life, and lower cost of living, this region in Lewis county is a great place to live, work, and grow.

Demographics	1 Mile	3 Mile	5 Mile
Total Population	1,056	16,479	30,978
Median Age	32.9	37.9	40.1
Total Households	460	6,888	13,137
Average Household Income	\$58,409	\$61,860	\$62,592
Average House Value	\$211,777	\$216,059	\$212,355

Sources: censusviewer.com, chamberway.com, city-data.com, buildout.com