
2647 STILLVELLAVENUE BROOKLYN - NEW YORK

FOR LEASE | 31,000 - 83,000 SF INDUSTRIAL LAND AVAILABLE

this little little



PROPERTY SPECS

2647 STILLWELL AVENUE IS A RARE INDUSTRIALLY ZONED LAND SITE, STRATEGICALLY SITUATED AT THE GATEWAY TO CONEY ISLAND. THE PROPERTY BENEFITS FROM TREMENDOUS VISIBILITY FROM THE BELT PARKWAY AND CONVENIENT ACCESS TO PUBLIC TRANSPORTATION.

AVAILABLE SF:	31,000 - 83,000 SF
WAREHOUSE:	1,650 SF SLAB ON GRADE
OFFICE:	1,300 SF
DOORS:	3 DRIVE-INS
ZONING:	M3-1


INDUSTRIAL OUTDOOR STORAGE

POTENTIAL USES: • FLEET PARKING & STORAGE

• VEHICLE REPAIR



SITE PHOTOS

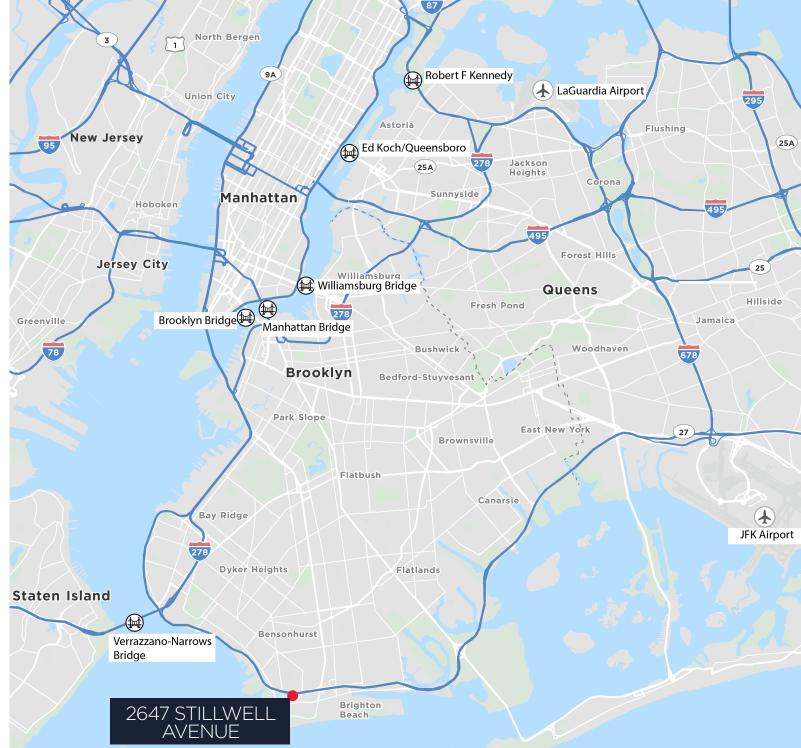








WALKABLE TO SUBWAYS North Bergen 3 DF 1 9A Union City STEPS AWAY FROM THE STILLWELL AVE/NEPTUNE AVE BUS STOP New Jersey 95 .02 MILES Hoboken **BELT PARKWAY** 4.4 MILES **Jersey City** VERRAZZANO-NARROWS BRIDGE Brooklyn Bridge Greenville **12.2 MILES BROOKLYN BRIDGE** 78 **12.4 MILES** MANHATTAN BRIDGE **14.0 MILES** JFK AIRPPORT **15.2 MILES Bay Ridge** WILLIAMSBURG BRIDGE 278 **18.2 MILES Staten Island** ED KOCH/QUEENSBORO Verrazzano-Narrows **22.6 MILES** Bridge **ROBERT F KENNEDY 22.8 MILES** LGA AIRPORT



FOR MORE INFORMATION, PLEASE CONTACT:

RICO MURTHA +1 212 390 1368 rico.murtha@cushwake.com

GURPREET "SONNY" SINGH

sonny.singh@cushwake.com

HELEN PAUL +1 212 841 7575

helen.paul@cushwake.com

111

JOE HENTZE JR. +1 718 512 2100 joe.hentze@cushwake.com





TU

BRIDGE

EQUITIES

