Brookfield Properties

Elizabeth Metropolitan Logistics Center 925 NEWARK AVENUE, ELIZABETH, NJ 07208



Features

Immediately available for lease 196,087 sq.ft. space.

Efficient operations with 1 drive-in door and 37 docks.

Ample trailer parking with ±56 fully paved and lit stalls.

Fully fenced and secured with bird's-eye camera system.

One entryway from Elizabeth Avenue.



https://Elizabeth.BlauBerg.com

196,087 Sq. Ft. AVAILABLE

> 40' Clear CLEARANCE

±56 TRAILER STALLS **37 Docks** LOADING

185 Ft. TRUCK COURT DEPTH

> 111 Spaces AUTO PARKING

WHO WE ARE

More than a landlord. A partner.

As an operator of logistics properties on five continents, we have an unmatched perspective on what sits at the crossroads of innovation and distribution. It's this insight that gives us the ability to deliver time and again hubs of commerce that connect people and goods sustainably and efficiently.

74M+

square feet of logistics space

550+

warehouse, distrubution and cold storage properties

90M+

square foot development pipeline

Tailored to your needs

No matter your requirements, we build to the highest standards, delivering novel, efficiencyfocused solutions



Making sustainability a reality

Sustainability isn't just a buzzword. It's a commitment to be carbon neutral by 2050 advanced by a breadth of initiatives including LEED-certified design, solar-ready roofs, and low carbon building materials.



The Brookfield advantage

Our Brookfield global network offers a wealth of advantages – from investments in emerging technologies to sustainable solutions and infrastructure synergies.



Culture of innovation

We foster a culture of innovation to identify and implement technologies that continuously improve our facilities – with a focus on efficiency and safety.



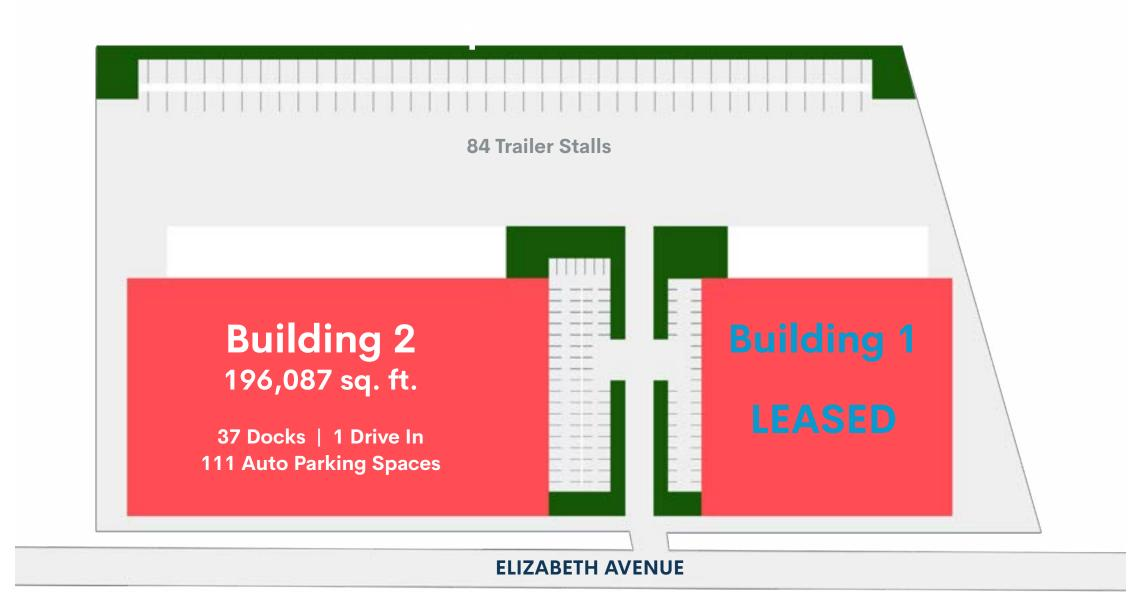
Building 1 Specifications LEASED

Building Size	103,912 sq. ft.	
Proposed Warehouse	100,567 sq. ft.	
Proposed Office	3,345 sq. ft.	
Loading	16	
Auto Parking	63	
Trailer Stalls	±28	
Clearance	40'	
Building Dimensions	±346' x 300'	
Electrical Service	2,000 Amps 3-Phase 277/80V	
Drive-In Ramp Doors	1	

28

Loading

Spaces





Automobile

Parking

63

40'

Clear

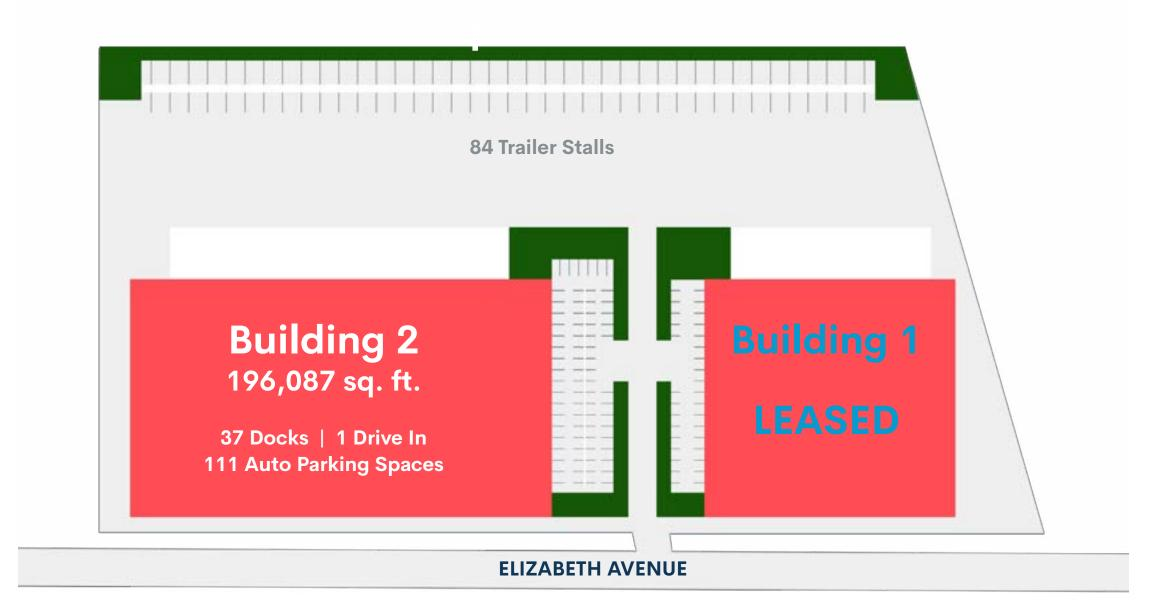
Height

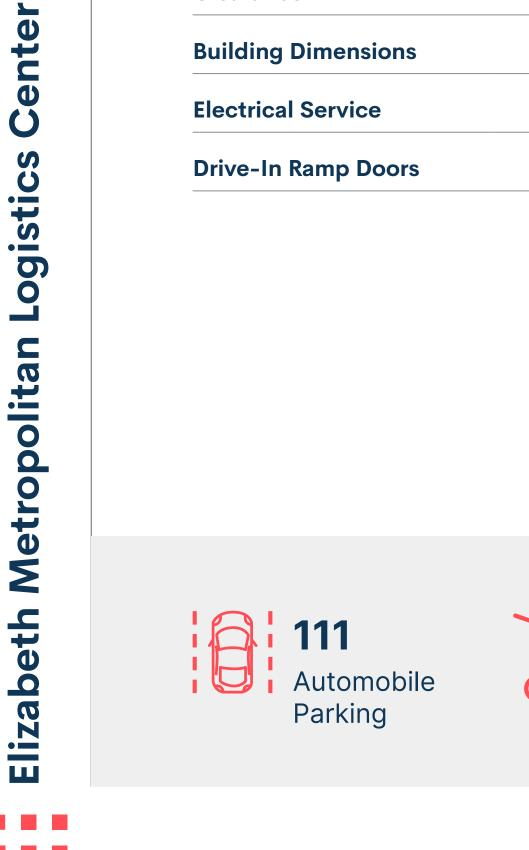


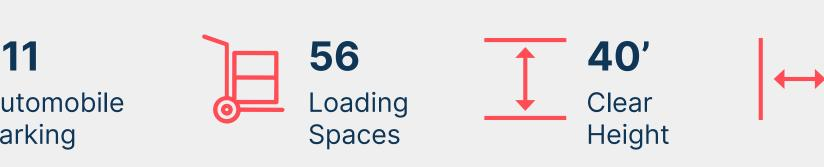


Building 2 Specifications

Building Size	196,087 sq. ft.	
Proposed Warehouse	192,742 sq. ft.	
Proposed Office	3,345 sq. ft.	
Loading	37	
Auto Parking	111	
Trailer Stalls	±56	
Clearance	40′	
Building Dimensions	±654' x 300'	
Electrical Service	3,000 Amps 3-Phase 277/80V	
Drive-In Ramp Doors	1	

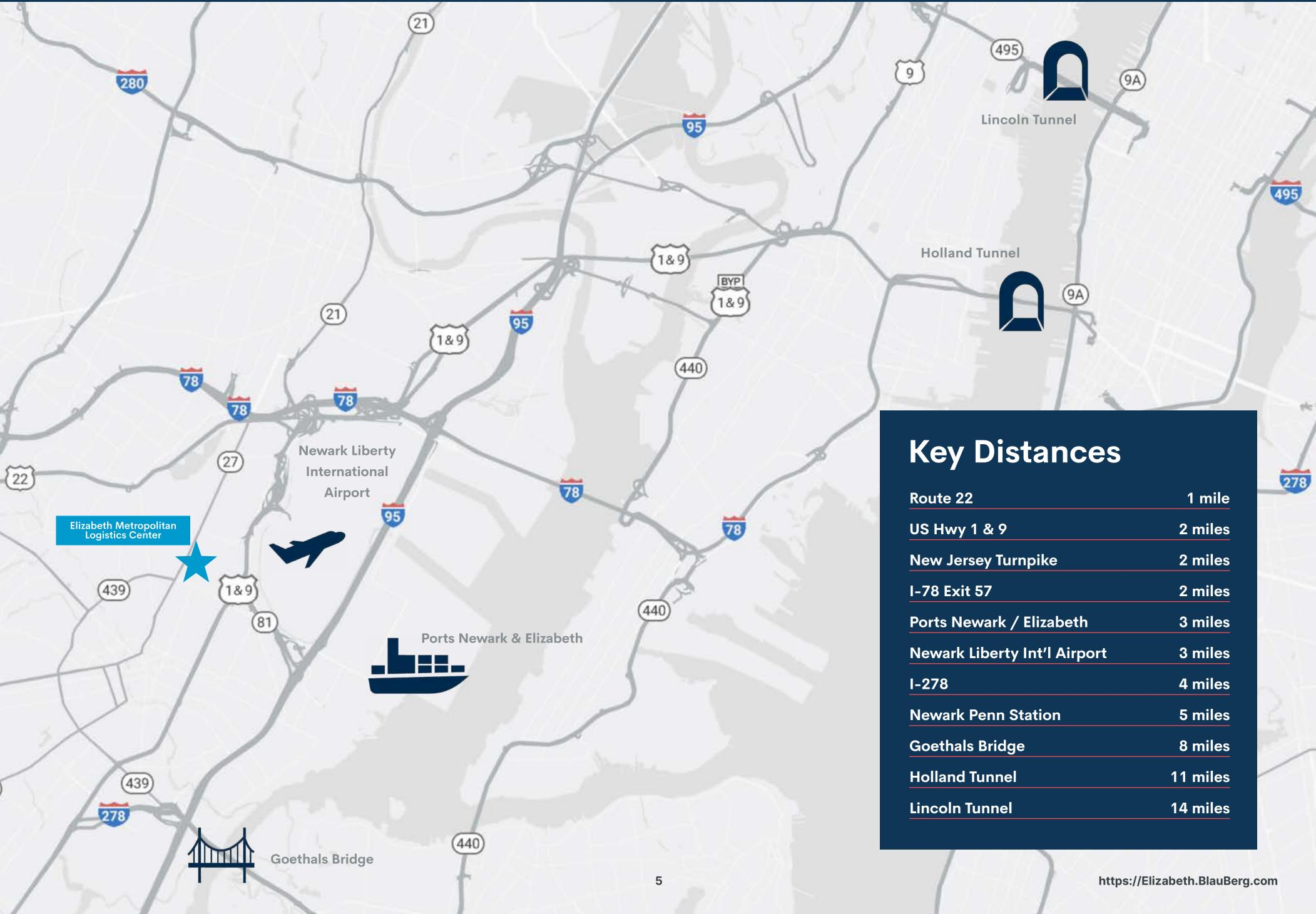













Brookfield Properties

Route 22	1 mile
US Hwy 1 & 9	2 miles
New Jersey Turnpike	2 miles
I-78 Exit 57	2 miles
Ports Newark / Elizabeth	3 miles
Newark Liberty Int'l Airport	3 miles
I-278	4 miles
Newark Penn Station	5 miles
Goethals Bridge	8 miles
Holland Tunnel	11 miles
Lincoln Tunnel	14 miles










Elizabeth Metropolitan Logistics Center 925 NEWARK AVENUE, ELIZABETH, NJ 07208



Leasing Contacts



Jason M. Crimmins, CCIM, SIOR President 973.379.6644 x 122 jmcrimmins@blauberg.com Alessandro (Alex) Conte, CCIM, SIOR Exec. Vice President 973.379.6644 x 131 aconte@blauberg.com Peter J. Murano, Jr., SIOR Managing Executive Director 973.379.6644 x 114 pjmurano@blauberg.com Troy Schaafsma Director 973.379.6644 x 116 troys@blauberg.com Dylan Meade Associate Director 973.379.6644 x 115 dmeade@blauberg.com

The information contained herein has been obtained from sources considered to be reliable, but no guarantee of its accuracy is made by this company. In addition, no representation is made respecting zoning, condition of title, dimensions, or any matters of a legal or environmental nature. Such matters should be referred to legal counsel for determination. Terms and conditions are subject to change without prior notice. Subject to errors and omissions.

Brookfield Properties

Kyle McGrady 201.514.1985 kyle.mcgrady@brookfieldproperties.com