



Location:	NWQ Lacey Blvd. & Kings County Dr. Hanford, California			
Available:	36,122 SF Land Parcel with Reciprocal Parking Buildable \pm 22,000 SF			
Sale Price:	\$1,500,000			
Zoning:	0 - Office			
Parking:	Over 5 stalls per 1,000 SF			
Traffic Counts:	Lacey Blvd & 12th Ave ± 24,350 ADT			
Demographics: Population Avg HH Income	<u>1 Mile</u> 9,803 \$80,982	<u>3 Mile</u> 65,625 \$83,554	<u>5 Mile</u> 69,839 \$84,395	

Property Features:

- Fully improved parcel with common area parking lot complete
- Located within dense commercial area
- Impressive daytime and work population
- Part of well maintained office complex
- Across from the Hanford Mall and Adventist Health Center

Amber Holscher Direct Line: 559/650.1322

amber@retailassociates.com DRE License #02039053

For further information, please contact:

Bryan Cifranic

Direct Line: 559/650.1316 bcifranic@retailassociates.com DRE License #01809130

Shane Anderson

Direct Line: 559/650.1305 sanderson@retailassociates.com DRE License #01422414

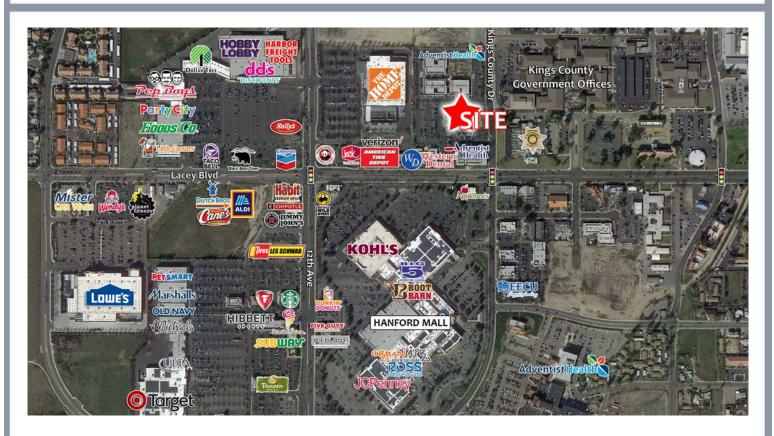
All projections, opinions, assumptions or estimates are supplied for example only, and may not represent current or future performance of the property. Any and all information pertaining to location, demographics and the site plan is supplied by sources believed to be reliable. We do not guarantee the accuracy of information and make no warranty or representation thereto. All information is presented here with the possibility of errors, omissions, change of price, rental or other conditions, prior sale, lease or financing, or withdrawal without notice. Commercial Retail Associates operates under the corporate Department of Real Estate License 01121565.





PHONE 559/650.1300 FAX 559/650.1311

7502 N. Colonial Ave., Suite 101 | Fresno, CA 93711 www.RetailAssociates.com



The property is located in the heart of Hanford, near Highway 198, and along a dense commercial corridor. The site has great visibility, access from both east and west bound lanes of Lacey Blvd, and is located near one of the busiest intersection in Kings County, with an average daily traffic count of ±24,350 cars per day. The building and common areas are well maintained and managed.

Hanford is the regional commercial center for Kings County, serving a trade area population of nearly 300,000 people. Hanford lies equidistant from Los Angeles and San Francisco, and is home to a brand new \$112 million dollar Adventist Health Center and another 1.2 million square feet of new retail development. Hanford is also the county seat of Kings County and attracts over 30,000 visitors per year to the city's historic landmarks.



Amber Holscher

Direct Line: 559/ 650.1322 amber@retailassociates.com DRE License #02039053

Bryan Cifranic Direct Line: 559/650.1316

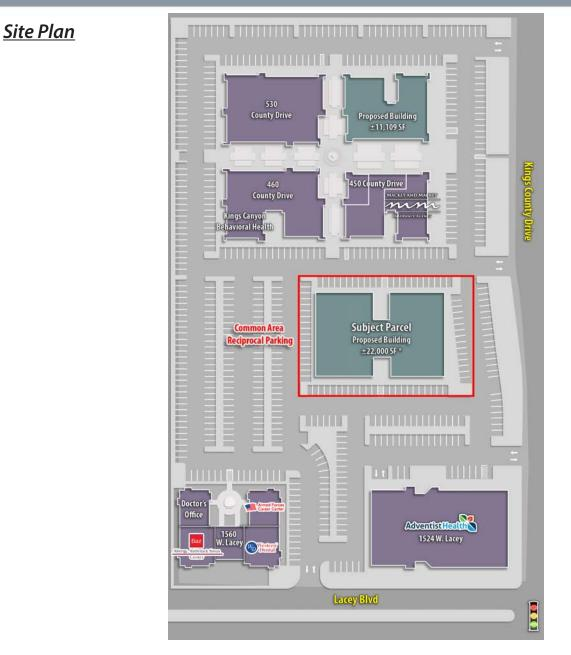
Direct Line: 559/650.1316 bcifranic@retailassociates.com DRE License #01809130

Shane Anderson

Direct Line: 559/650.1305 sanderson@retailassociates.com DRE License #01422414

All projections, opinions, assumptions or estimates are supplied for example only, and may not represent current or future performance of the property. Any and all information pertaining to location, demographics and the site plan is supplied by sources believed to be reliable. We do not guarantee the accuracy of information and make no warranty or representation thereto. All information is presented here with the possibility of errors, omissions, change of price, rental or other conditions, prior sale, lease or financing, or withdrawal without notice. Commercial Retail Associates operates under the corporate Department of Real Estate License #01121565.





* Seller will consider a parcel map split or a Build-to-Suit for user



ETAIL am sociates DRE

RE

AS

Amber Holscher

Direct Line: 559/ 650.1322 amber@retailassociates.com DRE License #02039053

Bryan Cifranic

Direct Line: 559/650.1316 bcifranic@retailassociates.com DRE License #01809130

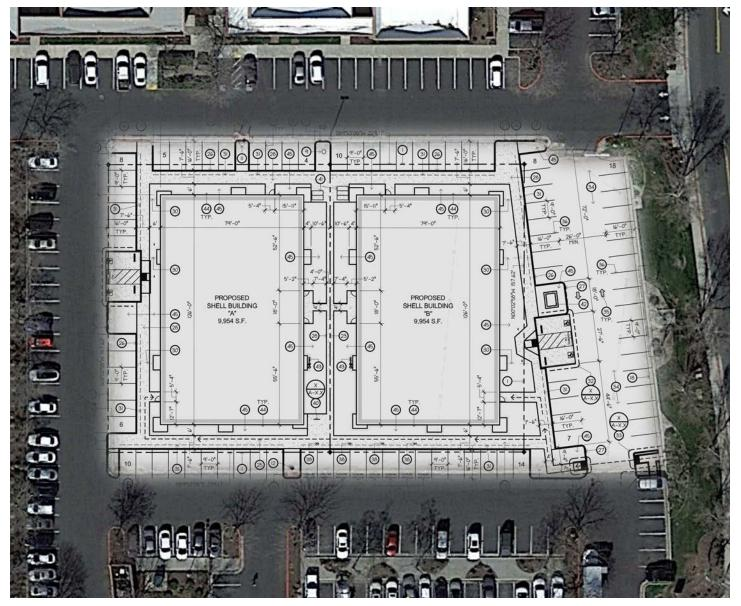
Shane Anderson

Direct Line: 559/650.1305 sanderson@retailassociates.com DRE License #01422414

All projections, opinions, assumptions or estimates are supplied for example only, and may not represent current or future performance of the property. Any and all information pertaining to location, demographics and the site plan is supplied by sources believed to be reliable. We do not guarantee the accuracy of information and make no warranty or representation thereto. All information is presented here with the possibility of errors, omissions, change of price, rental or other conditions, prior sale, lease or financing, or withdrawal without notice. Commercial Retail Associates operates under the corporate Department of Real Estate License #01121565.



Conceptual Two Building Plan



* Seller has additional plans and elevations that can be provided to the Buyer.



Amber Holscher

Direct Line: 559/650.1322 Direct amber@retailassociates.com bcifra DRE License #02039053 DRE Lice

Bryan Cifranic Direct Line: 559/650.1316

Direct Line: 559/650.1316 bcifranic@retailassociates.com DRE License #01809130

Shane Anderson

Direct Line: 559/650.1305 sanderson@retailassociates.com DRE License #01422414

All projections, opinions, assumptions or estimates are supplied for example only, and may not represent current or future performance of the property. Any and all information pertaining to location, demographics and the site plan is supplied by sources believed to be reliable. We do not guarantee the accuracy of information and make no warranty or representation thereto. All information is presented here with the possibility of errors, omissions, change of price, rental or other conditions, prior sale, lease or financing, or withdrawal without notice. Commercial Retail Associates operates under the corporate Department of Real Estate License #01121565.

