





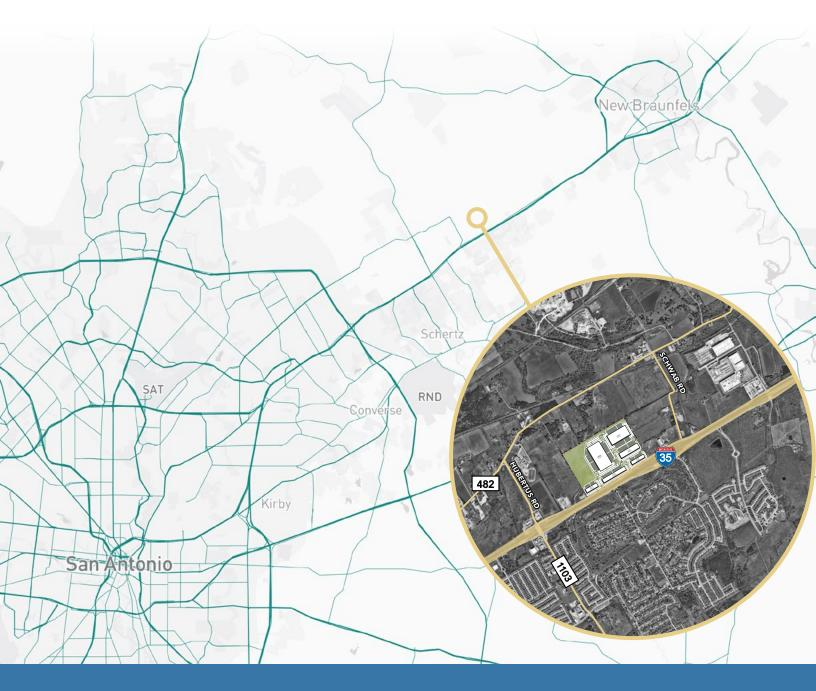
## **INDUSTRIAL WAREHOUSE SPACE FOR LEASE**

PHASE | DELIVERING 774,300 SF NOVEMBER 2024 | SCHERTZ, TEXAS

BUILDING 2 | 168,795 SF REAR LOAD | AVAILABLE FOR LEASE







DIRECT ACCESS & VISIBILITY TO THE **I-35 CORRIDOR** 

CENTRAL TEXAS REGION 25 MILES FROM SAN ANTONIO CBD

MANY NEARBY TENANTS WITHIN A **10 MILE RADIUS** 

**DIRECTLY** ON I-35 FRONTAGE IN SCHERTZ TEXAS

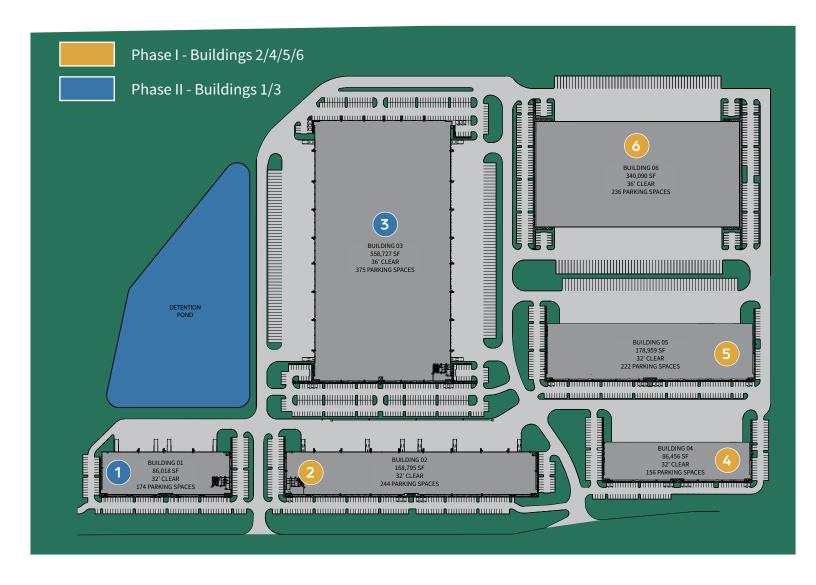




Although information has been obtained from sources deemed reliable, JLL does not make any guarantees, warranties or representations, express or implied, as to the completeness or accuracy as to the information contained herein. Any projections, opinions, assumptions or estimates used are for example only. There may be differences between projected and actual results, and those differences may be material. JLL does not accept any liability for any loss or damage suffered by any party resulting from reliance on this information. If the recipient of this information has signed a confidentiality agreement with JLL regarding this matter, this information is subject to the terms of that agreement. ©2024 Jones Lang LaSalle IP, Inc. All rights reserved.







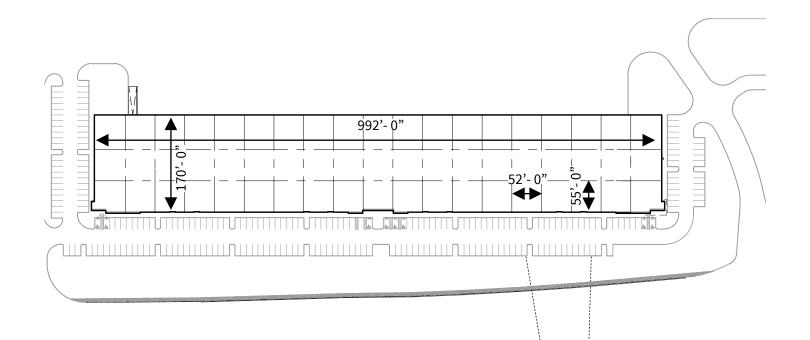
## **PROPERTY FEATURES**

- 1.4M SF Total available
- 32-36' Clear heights
- Cross-dock & Rear load options
- Ample trailer parking spaces

- Buildings from  $\pm 86,018$  SF to  $\pm 558,727$  SF
- Located in Schertz, Texas on the IH-35 corridor
- 60 ft Speed bays
- ESFR Sprinklers

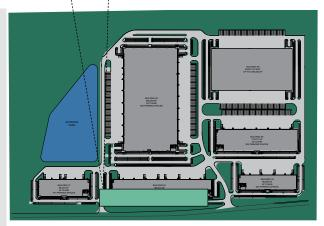








- O Available Space **26,520 SF 168,795 SF**
- Office Area ±4,740 SF
- Rear Load Configuration
- 60' Speed Bay
  - 51 docks / 6 ramped / 1 40k-lb mech.dock leveler
- Typical Column Spacing **55'x52'**
- \* **ESFR** Sprinklers
- 1 32' Minimum Clear Height
- **244** Auto Parking Spaces
- Lease Rate Contact Broker








Park 35 is strategically located on Interstate 35 in Schertz, Texas between San Antonio and Austin. Park 35's direct access and visibility to the I-35 corridor will offer an unparalleled opportunity for tenant seeking to serve the Central Texas region.

San Antonio CBD	25 miles
Austin	55 miles
Laredo	180 miles
Houston	180 miles
Dallas	250 miles





BUILDING PAD READY

SLAB POURED

ROOF ON

COMPLETE



Although information has been obtained from sources deemed reliable, JLL does not make any guarantees, warranties or representations, express or implied, as to the completeness or accuracy as to the information contained herein. Any projections, opinions, assumptions or estimates used are for example only. There may be differences between projected and actual results, and those differences may be material. JLL does not accept any liability for any loss or damage suffered by any party resulting from reliance on this information. If the recipient of this information has signed a confidentiality agreement with JLL regarding this matter, this information is subject to the terms of that agreement. ©2024 Jones Lang LaSalle IP, Inc. All rights reserved.

