




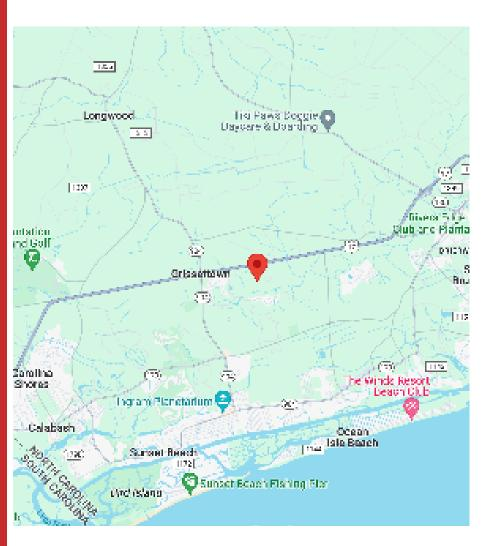
CAROLINA COMMERCIAL INVESTMENT PROPERTIES 3808 PARK AVE, WILMINGTON, NC 28403 910-297-9572

TABLE OF CONTENTS



- 3 Executive Summary
- 4 Property Information
- 6 Property Photos
- 10 Demographics
- 11 Local Information
- 13 Contact Information

EXECUTIVE SUMMARY



1.48 acre outparcel at the entrance of the Logan Homes newest development Brunswick County, Glendale Arbor. Property boasts over 275ft of immediate Hwy 17 (Ocean Hwy) frontage. Glendale Arbor is under construction with 176 new homes. Property is located +/- 1.5 miles from intersection of 17 & 904. NC DOT traffic counts for sites East and West of Glendale Arbor on Highway 17 exceeded 25,000 vehicles per day. Zoning is CLD Commercial Low Density by Brunswick County. This area is underserviced for retail and QSR. Full highway cross over both N & S on 17. The site benefits from good exposure and is near grade with 17.

PROPERTY INFORMATION

GENERAL PROPERTY INFORMATION

Listing ID: Available Date: 39399605 12/09/2023

Space Use: **Electric Service:** Vacant Land Yes

Secondary Uses: Retail, Specialty

Total Available Space: 1.48 Acres

Asking Price: \$399,000

Listing Price / SF: \$6.19

Listing Price / Acre: \$269,595

Yes Water:

Sanitary Sewer: Yes, County

Investment: No

Posession: Now

Tax Year: 2022

PROPERTY INFORMATION

LAND DETAILS

Sub Type: Retail Sanitary Sewer: Yes, County

Land Size: 1.48 Acres / 64,469 SF Topography Desc: Flat

Electricity: Yes Lot Depth: 210 ft

Water: Yes Lot Width: 218 ft

AREA & LOCATION

Parcels: 21200032

Address: 6373 Ocean Hwy W Name: 6373 Ocean Hwy W

Zoning: Commercial Campus Name: Glendale Arbor

County: Brunswick Cross Street: Green Bay Rd

Starty. Branswick Creen Bay Ra

























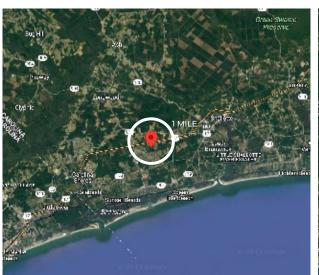


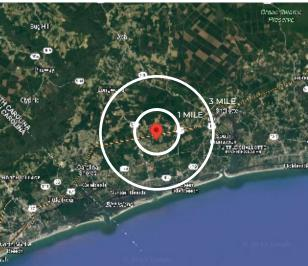


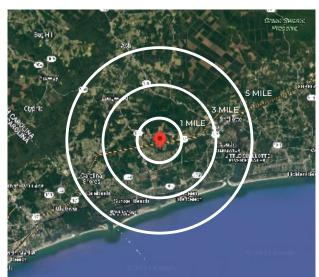




DEMOGRAPHICS







	1 MILE	3 MILE	5 MILE
ESTIMATED POPULATION	403	2,805	10,493
ESTIMATED HOUSEHOLDS	1,660	4,688	11,493
AVERAGE HH INCOME	\$76K	\$57K	\$56K
EMPLOYMENT	130	813	3,642

LOCAL INFORMATION









LOCAL INFORMATION

Ocean Isle Beach is one of the North Carolina barrier islands, also known as Brunswick Islands. It is a seven mile stretch of beach and is a beloved vacation destination for many friends and families.

Location: Ocean Isle Beach is situated between Sunset Beach and Holden Beach. It is about 15. minutes from Calabash, North Carolina, and the North Carolina and South Carolina border. It is 45 minutes from Myrtle Beach and an hour from Wilmington, North Carolina.

Attractions: In addition to the beautiful 7 mile long beach, Ocean Isle also has attractions such as golf (26 courses), boat charters, pier, fishing, restaurants, bars, condos, vacation homes, mini golf and the Museum of Coastal Carolina. Ocean Isle Beach is not heavily commercialized, so it is mainly known for its natural attractions.



CONTACT INFORMATION



PJ Doherty, CCIM
Commercial Specialist, Consulting, BIC

Phone: 910-297-9572

Email: pj@carolinacip.com



Kevin Henry

Broker

Phone: 910-232-3238

Email: kevin.henry40@gmail.com



Carolina Commercial Investment Properties is a Certified Commercial Investment Member (CCIM) in the commercial and investment real estate industry.

