

CBRE

Reno, NV 89502





CBRE

REMODEL NOW COMPLETE

Reno, NV 89502







PROPERTY FEATURES

- + Multiple anchors including the market exclusive location for Trader Joe's ensures a large customer base frequenting the center daily
- + New ownership committed to delivering a quality tenant mix
- + Ample TI dollars available to qualified tenants

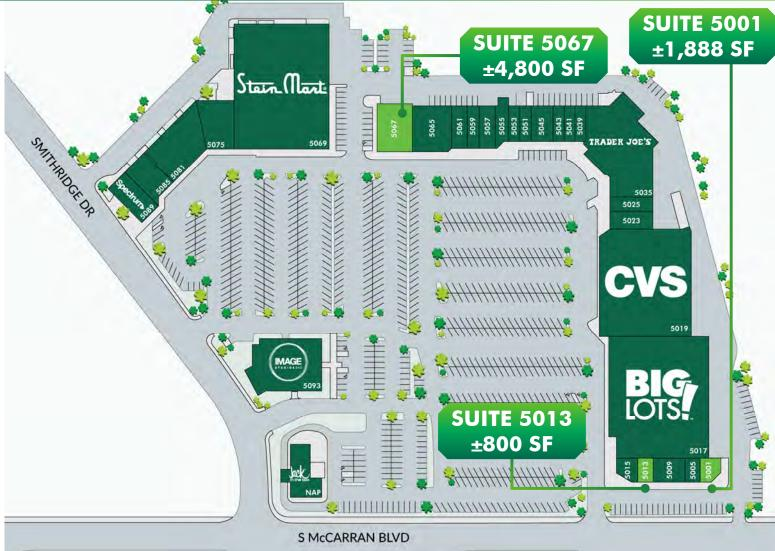


TRAFFIC COUNTS

Traffic Counts		
IR580/395N S of Moana Ln	139,000 ADT	
S Virginia St N of McCarran Blvd	23,100 ADT	
S McCarran Blvd W of Smithridge Dr	22,300 ADT	
S McCarran Blvd 0.1 mi W of Neil Rd	16,800 ADT	

CBRE

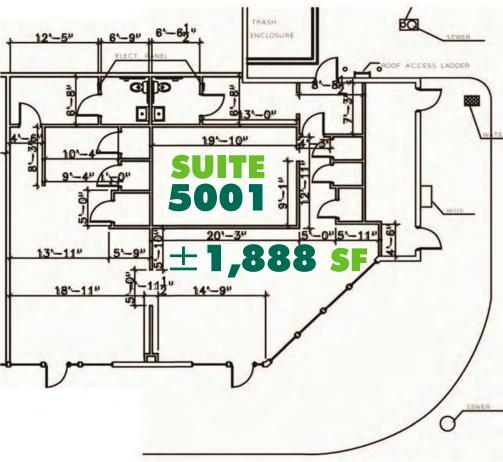






SUITE 5001: ±1,888 SF

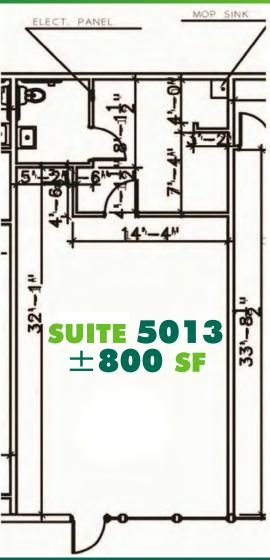




FE

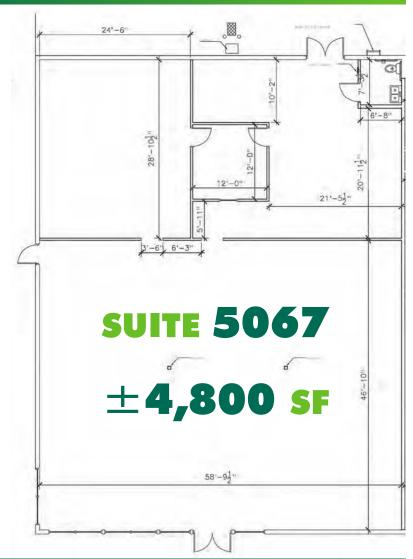
SUITE 5013: ±800 SF





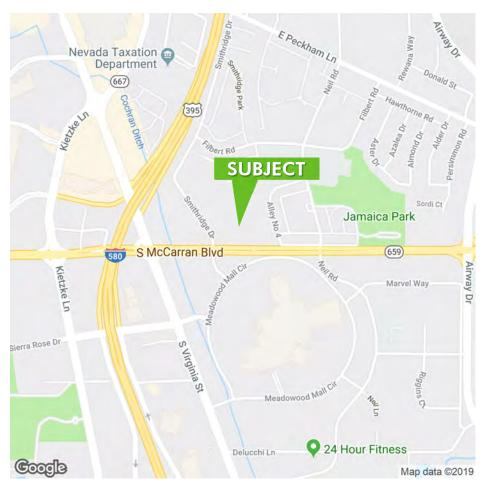
SUITE 5067: ±4,800 SF







PROPERTY LOCATION





	ONE-MILE RADIUS	THREE-MILE RADIUS	FIVE-MILE RADIUS
2019 POPULATION	12,510	77,037	189,618
2019 DAYTIME POPULATION	27,978	118,121	280,002
2019 DAYTIME POPULATION 2024 PROJECTED POPULATION 2010 CENSUS POPULATION 2010-2019 ANNUAL POPULATION GROWTH RATE 2019-2024 ANNUAL POPULATION GROWTH RATE	13,151	81,300	202,091
2010 CENSUS POPULATION	11,328	70,532	168,503
2010-2019 ANNUAL POPULATION GROWTH RATE	1.08%	0.96%	1.28%
2019-2024 ANNUAL POPULATION GROWTH RATE	1.00%	1.08%	1.28%
2019 MEDIAN AGE	31.7	37.5	38.5
% SOME COLLEGE OR HIGHER	46.4%	60.7%	63.1%
2019 HOUSEHOLDS	4,583	31,694	79,650
2024 PROJECTED HOUSEHOLDS	4,789	33,342	84,784
2010 CENSUS HOUSEHOLDS	4,243	29,278	71,153
2000 CENSUS HOUSEHOLDS	4,751	29,659	66,201
2010-2019 ANNUAL HOUSEHOLD GROWTH RATE	0.84%	0.86%	1.23%
2019-2024 ANNUAL HOUSEHOLD GROWTH RATE	0.88%	1.02%	1.26%
2019 AVERAGE HOUSEHOLD SIZE	2.73	2.41	2.33
2019 MEDIAN HOUSEHOLD INCOME	\$39,355	\$51,573	\$52,832
2024 PROJECTED MEDIAN HOUSEHOLD INCOME	\$45,462	\$58,318	\$60,000
2019 AVERAGE HOUSEHOLD INCOME	\$53,510	\$74,562	\$79,595
2024 PROJECTED AVERAGE HOUSEHOLD INCOME	\$62,938	\$84,670	\$90,583
2019 PER CAPITA INCOME	\$20,047	\$30,541	\$33,449
2019 HOUSING UNITS	5,189	35,370	89,225
2019 OCCUPIED UNITS	4,584	31,694	79,650
2019 VACANT UNITS	606	3,676	9,575
2019 OWNER OCCUPIED UNITS	1,150	12,824	33,283
2019 RENTER OCCUPIED UNITS	3,434	18,870	46,367
2019 MEDIAN HOUSING VALUE	\$193,678	\$325,279	\$347,981
2019 AVERAGE HOUSING VALUE	\$256,836	\$390,869	\$406,801

5001-5093 **S McCARRAN BLVD**Reno, NV 89502





CONTACT US

SHAWN SMITH

Lic BS.0046702
First Vice President
+1 775 823 6961
shawn.smith@cbre.com

SEAN RETZLOFF

Lic S.0182046 Associate +1 775 823 6938 sean.retzloff@cbre.com

© 2020 CBRE, Inc. The information contained in this document has been obtained from sources believed reliable. While CBRE, Inc. does not doubt its accuracy, CBRE, Inc. has not verified it and makes no guarantee, warranty or representation about it. It is your responsibility to independently confirm its accuracy and completeness. Any projections, opinions, assumptions or estimates used are for example only and do not represent the current or future performance of the property. The value of this transaction to you depends on tax and other factors which should be evaluated by your tax, financial and legal advisors. You and your advisors should conduct a careful, independent investigation of the property to determine to your satisfaction the suitability of the property for your needs. CBRE and the CBRE logo are service marks of CBRE, Inc. and/or its affiliated or related companies in the United States and other countries. All other marks displayed on this document are the property of their respective owners and use of these images without the express written consent of the owner is prohibited. PN 264059

