

7610 Sepulveda Blvd. & 15243 Saticoy St., Van Nuys, CA 91405



KENNEDY WILSON brokerage

7610 Sepulveda Blvd. & 15243 Saticoy St., Van Nuys, CA 91405

AVAILABLE

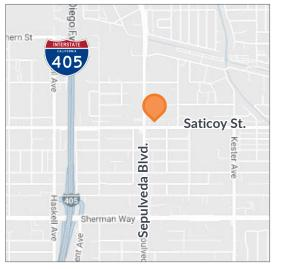
Lot Size:	±35,201 SF
APN:	2209-034-033 & 2209-034-019
Zoning:	LAC2
Rent:	Call broker for details
Lease Type:	Ground lease/building lease

PROPERTY HIGHLIGHTS

- Rare corner parcel available for a potential drive thru or car wash
- Majority of tenants are on month-to-month or short-term leases
- Located at the busy intersection of Sepulveda Blvd. and Saticoy St. with ±51,253 CPD
- Located in a very dense trade area with a population of ±44,586 within one mile
- Easy access off the 405 Freeway
- Down the street from Robert Fulton College Preparatory
- Approximately one mile from the Van Nuys Airport
- Just south of the Galpin Motors Wholesale Warehouse (over 100,000 SF facility)

 * Prospective tenants are hereby advised that all uses are subject to City approval


















KENNEDY WILSON brokerage



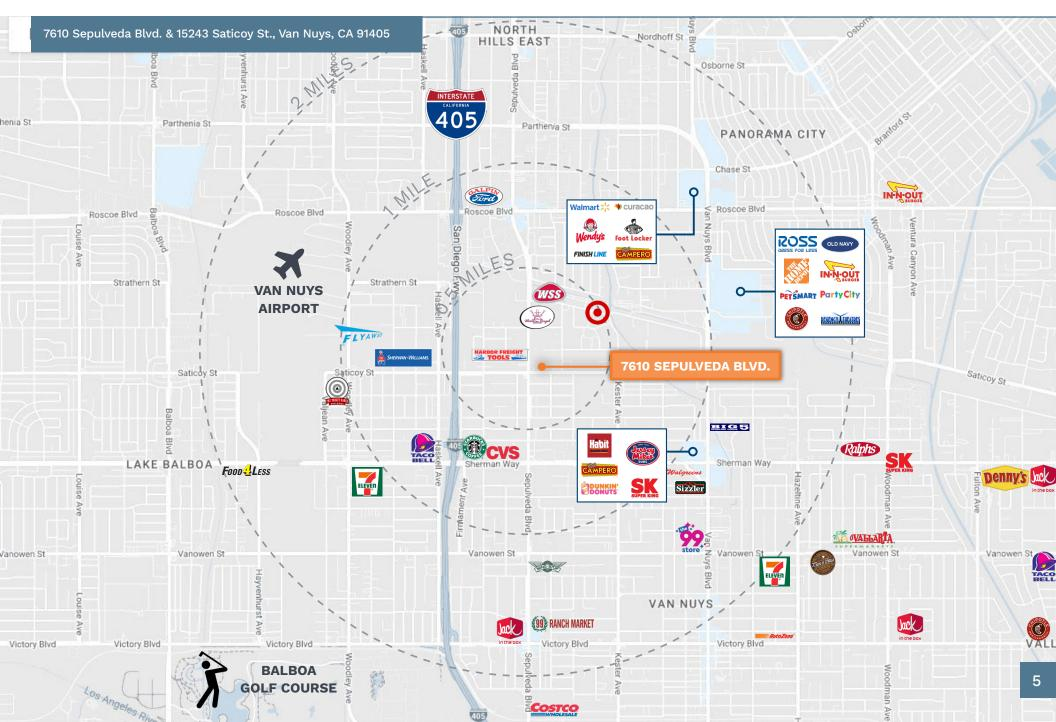
KENNEDY WILSON brokerage

7610 Sepulveda Blvd. & 15243 Saticoy St., Van Nuys, CA 91405





KENNEDY WILSON brokerage



Kennedy Wilson

BROKERAGE

7610 Sepulveda Blvd. & 15243 Saticoy St., Van Nuys, CA 91405



AREA DEMOGRAPHICS





	0.5 Mile	1 Mile	2 Miles
OPULATION 2024 Estimated Population	6,552	43,305	172,817
2029 Projected Population	6,698	44,115	170,244
2020 Census Population	5,963	44,358	178,526
2010 Census Population	6,912	42,017	172,312
Projected Annual Growth 2024 to 2029	0.4%	0.4%	-0.3%
Historical Annual Growth 2010 to 2024	-0.4%	0.2%	-
2024 Median Age	36.6	35.1	34.3
OUSEHOLDS			
2024 Estimated Households	2,398	15,018	54,426
2029 Projected Households	2,487	15,564	54,519
2020 Census Households	2,181	14,300	53,466
2010 Census Households	2,435	12,919	49,884
Projected Annual Growth 2024 to 2029	0.7%	0.7%	-
Historical Annual Growth 2010 to 2024	-0.1%	1.2%	0.7%
ACE & ETHNICITY			
2024 Estimated White	34.0%	28.4%	26.6%
2024 Estimated Black or African American	7.5%	7.1%	6.2%
2024 Estimated Asian or Pacific Islander	14.2%	12.3%	12.1%
2024 Estimated American Indian or Native Alaskan	2.4%	2.1%	1.9%
2024 Estimated Other Races	42.0%	50.1%	53.2%
2024 Estimated Hispanic	50.6%	58.9%	62.1%
ICOME			
2024 Estimated Average Household Income	\$108,788	\$89,498	\$88,259
2024 Estimated Median Household Income	\$74,287	\$63,159	\$65,257
2024 Estimated Per Capita Income	\$40,030	\$31,245	\$28,030
DUCATION			
2024 Estimated High School Graduate	22.4%	22.7%	24.9%
2024 Estimated Some College	19.9%	17.9%	17.0%
2024 Estimated Associates Degree Only	8.6%	6.7%	6.3%
2024 Estimated Bachelors Degree Only	21.7%	18.8%	16.9%
2024 Estimated Graduate Degree	7.4%	6.9%	6.2%
USINESS			
2024 Estimated Total Businesses	507	2,078	8,011
2024 Estimated Total Employees	4,033	21,261	60,442
2024 Estimated Employee Population per Business	8.0	10.2	7.5
2024 Estimated Residential Population per Business	12.9	20.8	21.6

KENNEDY WILSON brokerage

LEE SHAPIRO 310-887-6226 LShapiro@kennedywilson.com DRE #00961769

CARLEN

S

KYLE FISHBURN 310-887-6216 KFishburn@kennedywilson.com DRE #01909843

Kennedy Wilson Brokerage | 151 S. El Camino Drive, Beverly Hills, CA 90212 | 310-887-6400

Kennedy-Wilson Properties, Ltd. (Responsible Broker Identity, DRE #00659610) makes no warranty or representation as to the accuracy of the information contained herein. Terms of sale or lease and availability of the property are subject to change or withdrawal without notice.